UNITED STATES SECURITIES AND EXCHANGE COMMISSION Washington, D.C. 20549

Form 10-K

×	ANNUAL REPORT PURSUANT TO SECTION 13 OR 15(d) OF TE For the Fiscal Year ended December 31, 2022	HE SECURITIES EXCH	ANGE ACT OF 1934	
	TRANSITION REPORT PURSUANT TO SECTION 13 OR 15(d) C For the Transition period from $$\rm to$$	OF THE SECURITIES EX	CHANGE ACT OF 1934	
		Commission	n File Number: 001-36002	
		Clearwa	y Energy, Inc.	•
		(Exact name of reg	gistrant as specified in its charter,)
	Delaware			46-1777204
	(State or other jurisdiction of incorporation or organization)			(I.R.S. Employer Identification No.)
	300 Carnegie Center, Suite 300	Princeton	New Jersey	08540
	(Address of principal ex	ecutive offices)		(Zip Code)
		(0	609) 608-1525	
			one number, including area code) ursuant to Section 12(b) of the Act:	
	Title of each class	<u>Trae</u>	ding Symbol(s)	Name of each exchange on which registered
	Class A Common Stock, par value \$0.01		CWEN.A	New York Stock Exchange
	Class C Common Stock, par value \$0.01		CWEN	New York Stock Exchange
		Securities registere	d pursuant to Section 12(g) of the A None	Act:
Indic	ate by check mark if the registrant is a well-known seasoned issuer, a	s defined in Rule 405 of the	ne Securities Act. Yes ⊠ No □	
Indic	ate by check mark if the registrant is not required to file reports pursu	ant to Section 13 or Section	on 15(d) of the Exchange Act. Yes	□ No ⊠
	ate by check mark whether the registrant (1) has filed all reports requ rant was required to file such reports), and (2) has been subject to suc			ge Act of 1934 during the preceding 12 months (or for such shorter period that No \Box
12 month	s (or for such shorter period that the registrant was required to submi	t such files).	Yes ⊠ No □	t to Rule 405 of Regulation S-T (§232.405 of this chapter) during the preceding
Indica accelerate	ate by check mark whether the registrant is a large accelerated filed filer," "accelerated filer," "smaller reporting company," and "emer			orting company or an emerging growth company. See the definitions of "large
	Large accelerated filer	\boxtimes	Accelerated filer	
	Non-accelerated filer		Smaller reporting company	
			Emerging growth company	
Exchange	Act. □			new or revised financial accounting standards provided pursuant to Section 13(a) of the
	tte by check mark whether the registrant is a shell company (as defined in Rule			
7262(b)) t	by the registered public accounting firm that prepared or issued its audit report	. 🗵		ntrol over financial reporting under section 404(b) of the Sarbanes-Oxley Act (15 U.S.C.
shares as 1	reported on the New York Stock Exchange.		-	by non-affiliates was approximately \$2.94 billion based on the closing sale prices of such
Indica	te the number of shares outstanding of each of the registrant's classes of com	mon stock as of the latest prac		
	Class Common Stock, Class A, par v.	alua \$0.01 par abara	<u>.</u>	<u>Outstanding at January 31, 2023</u> 34,613,853
	Common Stock, Class A, par v. Common Stock, Class B, par v.	*		34,013,833 42,738,750
	Common Stock, Class C, par vi			82,283,460
	Common Stock, Class D, par v			42,336,750
	. 71	•	Incorporated by Reference:	

Portions of the Registrant's Definitive Proxy Statement relating to its 2023 Annual Meeting of Stockholders are incorporated by reference into Part III of this Annual Report on Form 10-K

TABLE OF CONTENTS Index

GLOSSARY OF TERMS

GLOSSARY OF TERMS	<u>3</u>
PART I	<u>6</u>
Item 1 — Business	<u>6</u>
Item 1A — Risk Factors	<u>14</u>
Item 1B — Unresolved Staff Comments	<u>37</u>
Item 2 — Properties	37 38
Item 3 — Legal Proceedings	<u>40</u>
Item 4 — Mine Safety Disclosures	<u>40</u>
PART II	<u>41</u>
Item 5 — Market for Registrant's Common Equity, Related Stockholder Matters and Issuer Purchases of Equity Securities	<u>41</u>
Item 6 — Reserved	<u>42</u>
Item 7 — Management's Discussion and Analysis of Financial Condition and Results of Operations	<u>42</u> <u>43</u>
Item 7A — Quantitative and Qualitative Disclosures About Market Risk	<u>60</u>
Item 8 — Financial Statements and Supplementary Data	<u>60</u>
Item 9 — Changes in and Disagreements with Accountants on Accounting and Financial Disclosure	<u>61</u>
Item 9A — Controls and Procedures	<u>61</u>
Item 9B — Other Information	<u>63</u>
PART III	<u>64</u>
Item 10 — Information about Directors, Executive Officers and Corporate Governance	<u>64</u>
Item 11 — Executive Compensation	<u>67</u>
Item 12 — Security Ownership of Certain Beneficial Owners and Management and Related Stockholder Matters	<u>67</u>
Item 13 — Certain Relationships and Related Transactions, and Director Independence	<u>67</u>
Item 14 — Principal Accounting Fees and Services	<u>67</u>
PART IV	<u>68</u>
Item 15 — Exhibits, Financial Statement Schedules	<u>68</u>
EXHIBIT INDEX	<u>125</u>
Item 16 — Form 10-K Summary	120
	<u>130</u>

GLOSSARY OF TERMS

When the following terms and abbreviations appear in the text of this report, they have the meanings indicated below:

2025 Senior Notes \$600 million aggregate principal amount of 5.75% unsecured senior notes due 2025, issued by Clearway Energy Operating LLC, which were

repaid in March 2021

2026 Senior Notes \$350 million aggregate principal amount of 5.00% unsecured senior notes due 2026, issued by Clearway Energy Operating LLC, which were

repaid in October 2021

2028 Senior Notes \$850 million aggregate principal amount of 4.75% unsecured senior notes due 2028, issued by Clearway Energy Operating LLC \$925 million aggregate principal amount of 3.75% unsecured senior notes due 2031, issued by Clearway Energy Operating LLC 2031 Senior Notes 2032 Senior Notes \$350 million aggregate principal amount of 3.75% unsecured senior notes due 2032, issued by Clearway Energy Operating LLC

Adjusted EBITDA A non-GAAP measure, represents earnings before interest (including loss on debt extinguishment), tax, depreciation and amortization adjusted for

mark-to-market gains or losses, asset write offs and impairments; and factors which the Company does not consider indicative of future operating

performance

ARO Asset Retirement Obligation ASC

Capistrano Wind Portfolio

The FASB Accounting Standards Codification, which the FASB established as the source of authoritative GAAP

ASU Accounting Standards Updates - updates to the ASC

ATM Program At-The-Market Equity Offering Program

Senior secured bridge credit agreement entered into by Clearway Energy Operating LLC that provides a term loan facility in an aggregate principal amount of \$335 million that was repaid on May 3, 2022 Bridge Loan Agreement

A non-GAAP measure, Cash Available for Distribution is defined as of December 31, 2022 as Adjusted EBITDA plus cash distributions/return of investment from unconsolidated affiliates, cash receipts from notes receivable, cash contributions from noncontrolling interests, adjustments to CAFD

reflect sales-type lease cash payments and payments for lease expenses, less cash distributions to noncontrolling interests, maintenance capital expenditures, pro-rata Adjusted EBITDA from unconsolidated affiliates, cash interest paid, income taxes paid, principal amortization of indebtedness, changes in prepaid and accrued capacity payments, and adjusted for development expenses

Five wind projects representing 413 MW of capacity, which includes Broken Bow and Crofton Bluffs located in Nebraska, Cedro Hill located in Texas and Mountain Wind Power I and II located in Wyoming

CARES Act The Coronavirus Aid, Relief, and Economic Security Act Clearway Energy Group LLC (formerly Zephyr Renewables LLC) CEG

CEG Master Services Agreement Master Services Agreements entered into as of August 31, 2018 and amended on February 2, 2023 between the Company, Clearway Energy LLC and Clearway Energy Operating LLC, and CEG

Right of First Offer Agreement, entered into as of August 31, 2018, by and between Clearway Energy Group LLC and Clearway Energy, Inc., and CEG ROFO Agreement

solely for purposes of Section 2.4, GIP III Zephyr Acquisition Partners, L.P., as amended by the First Amendment dated February 14, 2019, the Second Amendment dated August 1, 2019, the Third Amendment dated December 6, 2019, the Fourth Amendment dated November 2, 2020 and the Fifth Amendment dated August 2, 2021

The holding company through which the projects are owned by Clearway Energy Group LLC, the holder of Class B and Class D units, and Clearway Energy, Inc., the holder of the Class A and Class C units Clearway Energy LLC

The holder of all the Company's Class B and Class D common shares and Clearway Energy LLC's Class B and Class D units and from time to time, possibly shares of Clearway Energy, Inc.'s Class A and/or Class C common stock Clearway Energy Group LLC

Clearway Energy Operating LLC The holder of the project assets that are owned by Clearway Energy LLC

COD Commercial Operation Date

Code Internal Revenue Code of 1986, as amended

Clearway Energy, Inc., together with its consolidated subsidiaries Company

CVSR California Valley Solar Ranch

CVSR Holdco CVSR Holdco LLC, the indirect owner of CVSR

DGPV Holdco 1 LLC DGPV Holdco 1 DGPV Holdco 2 DGPV Holdco 2 LLC DGPV Holdco 3 DGPV Holdco 3 LLC

Solar power projects, typically less than 20 MW in size (on an alternating current, or AC, basis), that primarily sell power produced to customers for usage on site, or are interconnected to sell power into the local distribution grid Distributed Solar

Assets under common control acquired by the Company from CEG Drop Down Assets

EPA United States Environmental Protection Agency

ERCOT Electric Reliability Council of Texas, the ISO and the regional reliability coordinator of the various electricity systems within Texas

EWG Exempt Wholesale Generator

Exchange Act The Securities Exchange Act of 1934, as amended

Financial Accounting Standards Board **FASB** Federal Energy Regulatory Commission FERC

FPA Federal Power Act FWS U.S. Fish & Wildlife Service

GAAP Accounting principles generally accepted in the U.S.

GenConn Energy LLC GenConn GHG Greenhouse gas Global Infrastructure Management, LLC GIM

GIP Global Infrastructure Partners HLBV Hypothetical Liquidation at Book Value Inflation Reduction Act of 2022 IR A IRS Internal Revenue Service

ISO Independent System Operator, also referred to as an RTO

ITC Investment Tax Credit

KKR Thor Bidco, LLC, an affiliate of Kohlberg Kravis Roberts & Co. L.P. KKR

kWh Kilowatt Hour

LIBOR London Inter-Bank Offered Rate MBTA Migratory Bird Treaty Act Mesquite Star Mesquite Star Special, LLC MMBtu Million British Thermal Units NedPower Mount Storm LLC Mt. Storm

MW Megawatt

MWh Saleable megawatt hours, net of internal/parasitic load megawatt-hours

MWt Megawatts Thermal Equivalent NEPA National Environmental Policy Act

North American Electric Reliability Corporation NERC

Net Exposure Counterparty credit exposure to Clearway Energy, Inc. net of collateral

NOLs Net Operating Losses NO_x Nitrogen Oxides

NPNS Normal Purchases and Normal Sales NPPD Nebraska Public Power District NRG NRG Energy, Inc.

OCI/OCL Other comprehensive income/loss Operations and Maintenance O&M

PG&E Pacific Gas and Electric Company PJM PJM Interconnection, LLC PPA Power Purchase Agreement PTC Production Tax Credit PUCT Public Utility Commission of Texas

Public Utility Holding Company Act of 2005 PUHCA Public Utility Regulatory Policies Act of 1978 **PURPA**

QF Qualifying Facility under PURPA

RENOM Clearway Renewable Operation & Maintenance LLC

ROFO Right of First Offer

Renewable Portfolio Standards RPS

RPV Holdco RPV Holdco 1 LLC

RTO Regional Transmission Organization SCE Southern California Edison

SEC U.S. Securities and Exchange Commission

Senior Notes Collectively, the 2028 Senior Notes, the 2031 Senior Notes and the 2032 Senior Notes

 SO_2 Sulfur Dioxide

Thermal Business

SOFR Secured Overnight Financing Rate SPP Solar Power Partners SREC Solar Renewable Energy Credit Tax Act Tax Cuts and Jobs Act of 2017

The Company's thermal business, which consists of thermal infrastructure assets that provide steam, hot water and/or chilled water, and in some instances electricity, to commercial businesses, universities, hospitals and governmental units

Thermal Disposition On May 1, 2022, the Company completed the sale of 100% of its interests in the Thermal Business to KKR

TotalEnergies TotalEnergies SE United States of America U.S. DOE U.S. Department of Energy

Utah Solar Portfolio Seven utility-scale solar farms located in Utah, representing 530 MW of capacity

Solar power projects, typically 20 MW or greater in size (on an alternating current, or AC, basis), that are interconnected into the transmission or distribution grid to sell power at a wholesale level Utility Scale Solar

VIE Variable Interest Entity

PART I

Item 1 — Business

General

Clearway Energy, Inc., together with its consolidated subsidiaries, or the Company, is a publicly-traded energy infrastructure investor with a focus on investments in clean energy and owner of modern, sustainable and long-term contracted assets across North America. The Company is sponsored by GIP and TotalEnergies through the portfolio company, Clearway Energy Group LLC, or CEG, which became equally owned by GIP and TotalEnergies as of September 12, 2022, when TotalEnergies acquired, through its investment in an intermediate holding company, 50% of GIP's interest in CEG. GIP is an independent infrastructure fund manager that makes equity and debt investments in infrastructure assets and businesses. TotalEnergies is a global multi-energy company.

The Company is one of the largest renewable energy owners in the U.S. with over 5,500 net MW of installed wind and solar generation projects. The Company's over 8,000 net MW of assets also includes approximately 2,500 net MW of environmentally-sound, highly efficient natural gas-fired generation facilities. Through this environmentally-sound, diversified and primarily contracted portfolio, the Company endeavors to provide its investors with stable and growing dividend income. The majority of the Company's revenues are derived from long-term contractual arrangements for the output or capacity from these assets. The weighted average remaining contract duration of these offtake agreements was approximately 11 years as of December 31, 2022 based on CAFD.

On May 1, 2022, the Company completed the sale of 100% of its interests in the Thermal Business to KKR. For further details of the Thermal Disposition, refer to Item 15 — Note 3, Acquisitions and Dispositions.

The Company consolidates the results of Clearway Energy LLC through its controlling interest, with CEG's interest shown as noncontrolling interest in the consolidated financial statements. The holders of the Company's outstanding shares of Class A and Class C common stock are entitled to dividends as declared. CEG receives its distributions from Clearway Energy LLC through its ownership of Clearway Energy LLC Class B and Class D units. From time to time, CEG may also hold shares of the Company's Class A and/or Class C common stock.

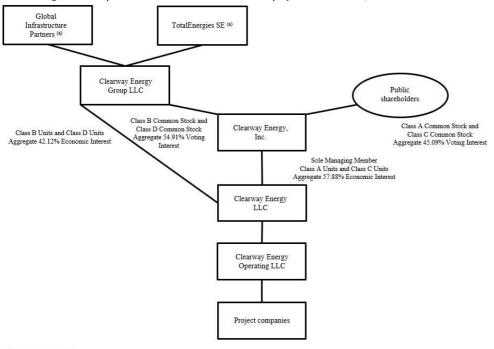
A complete listing of the Company's interests in facilities, operations and/or projects owned or leased as of December 31, 2022 can be found in Item 2 — Properties.

History

The Company was formed as a Delaware corporation on December 20, 2012 by NRG. On August 31, 2018, NRG transferred its full ownership interest in the Company to CEG, the holder of NRG's renewable energy development and operations platform, and subsequently sold 100% of its interest in CEG to GIP. On September 12, 2022, GIP sold 50% of its interest in CEG through an intermediate holding company to TotalEnergies.

The Company is the sole managing member of Clearway Energy LLC and operates and controls all of its business and affairs and consolidates the financial results of Clearway Energy LLC and its subsidiaries. Clearway Energy LLC is a holding company for the companies that directly and indirectly own and operate the Company's assets. As of December 31, 2022, the Company owned 57.88% of the economic interests of Clearway Energy LLC, with CEG owning 42.12% of the economic interests of Clearway Energy LLC. As a result of the current ownership of the Class B common stock and Class D common stock, CEG controls the Company, and the Company in turn, as the sole managing member of Clearway Energy LLC, controls Clearway Energy LLC and its subsidiaries

The diagram below represents a summarized structure of the Company as of December 31, 2022:



⁽a) GIP and TotalEnergies each own 50% of CEG through intermediate holding companies.

Business Strategy

The Company's primary business strategy is to focus on the acquisition and ownership of assets with predictable, long-term cash flows in order that it may be able to increase the dividends paid to holders of the Company's Class A and Class C common stock over time without compromising the ongoing stability of the business.

The Company's plan for executing its business strategy includes the following key components:

Focus on contracted renewable energy and conventional generation. The Company owns and operates utility scale and distributed renewable energy and natural gas-fired generation assets with proven technologies, generally low operating risks and stable cash flows. The Company believes by focusing on this core asset class and leveraging its industry knowledge, it will maximize its strategic opportunities, be a leader in operational efficiency and maximize its overall financial performance.

Growing the business through acquisitions of contracted operating assets. The Company believes that its base of operations provides a platform for strategic growth through cash accretive and tax advantaged acquisitions complementary to its existing portfolio. In addition to acquiring generation facilities from third parties where the Company believes its knowledge of the market and operating expertise provides it with a competitive advantage, the Company may consummate future acquisitions from CEG. The Company believes that CEG's project development expertise provides the Company access to a development platform with an extensive pipeline of potential renewable energy and storage projects that are aligned to support the Company's growth. The Company and CEG work collaboratively in considering new assets to be acquired by the Company. The assets listed below, all of which are included in co-investment partnerships, represent the Company's currently committed investments in projects with CEG:

Asset	Technology	Gross Capacity (MW)	State	COD	Status
Daggett Solar 3	Solar/Storage	300	CA	1H23	Committed
Daggett Solar 2	Solar/Storage	182	CA	2H23	Committed
Arica	Solar/Storage	263	CA	2H23	Committed
Victory Pass	Solar/Storage	200	CA	2H23	Committed

Primary focus on North America. The Company intends to focus its investments in North America. The Company believes that industry fundamentals in North America present it with significant opportunity to grow its portfolio without creating significant exposure to currency and sovereign risk. By focusing its efforts on North America, the Company believes it will best leverage its regional knowledge of power markets, industry relationships and skill sets to maximize the performance of the Company.

Maintain sound financial practices to grow the dividend. The Company intends to maintain a commitment to disciplined financial analysis and a balanced capital structure to enable it to increase its quarterly dividend over time and serve the long-term interests of its stockholders. The Company's financial practices include a risk and credit policy focused on transacting with creditworthy counterparties; a financing policy, which focuses on seeking an optimal capital structure through various capital formation alternatives to minimize interest rate and refinancing risks, ensure stable long-term dividends and maximize value; and a dividend policy that is based on distributing a significant portion of CAFD each quarter that the Company receives from Clearway Energy LLC, subject to available capital, market conditions and compliance with associated laws, regulations and other contractual obligations. The Company intends to evaluate various alternatives for financing future acquisitions and refinancing of existing project-level debt, in each case, to reduce the cost of debt, extend maturities and maximize CAFD.

Competition

Power generation is a capital-intensive business with numerous and diverse industry participants. The Company competes on the basis of the location of its plants and on the basis of contract price and terms of individual projects. Within the power industry, there is a wide variation in terms of the capabilities, resources, nature and identity of the companies with whom the Company competes depending on the market. Competitors for energy supply are utilities, independent power producers and other providers of distributed generation. The Company also competes to acquire new projects with renewable developers who retain renewable power plant ownership, independent power producers, financial investors and other dividend, growth-oriented companies. Competitive conditions may be substantially affected by capital market conditions and by various forms of energy legislation and regulation considered by federal, state and local legislatures and administrative agencies, including tax policy. Such laws and regulations may substantially increase the costs of acquiring, constructing and operating projects, and it could be difficult for the Company to adapt to and operate under such laws and regulations.

Competitive Strengths

Stable, high quality cash flows. The Company's facilities have a stable, predictable cash flow profile consisting of predominantly long-life electric generation assets that primarily sell electricity under long-term fixed priced contracts or pursuant to regulated rates with investment-grade and certain other creditworthy counterparties. The majority of the Company's facilities have minimal fuel risk. For the Company's conventional assets currently contracted under tolling agreements, fuel is provided by the toll counterparty or the cost thereof is a pass-through cost under the Contract for Differences. When the tolling agreements expire, the conventional assets will need to procure their own fuel. The Renewable facilities have no fuel costs. The offtake agreements for the Company's conventional and renewable generation facilities have a weighted-average remaining duration, based on CAFD, of approximately 11 years as of December 31, 2022, providing long-term cash flow stability. The Company's generation offtake agreements with counterparties for whom credit ratings are available have a weighted-average Moody's rating of Ba1 based on rated capacity under contract. All of the Company's assets are in the U.S. and accordingly have no currency or repatriation risks.

Environmentally well-positioned portfolio of assets. The Company's portfolio of electric generation assets consists of over 5,500 net MW of renewable generation capacity that are non-emitting sources of power generation. Additionally, the Company's California conventional assets consist of efficient gas generation facilities that support electric system reliability. The Company does not anticipate having to expend any significant capital expenditures in the foreseeable future to comply with current environmental regulations applicable to its generation assets. Taken as a whole, the Company believes its strategy will be a net beneficiary of current and potential environmental legislation and regulatory requirements that may serve as a catalyst for capacity retirements and improve market opportunities for environmentally well-positioned assets like the Company's assets once its current offtake agreements expire.

High quality, long-lived assets with low operating and capital requirements. The Company benefits from a portfolio of relatively younger assets. The Company's assets are largely comprised of proven and reliable technologies, provided by leading original solar and wind equipment manufacturers such as General Electric, Siemens AG, SunPower Corporation, or SunPower, First Solar Inc., or First Solar, Vestas, Mitsubishi, Trina Solar, JA Solar and Siemens Gamesa. Given the modern nature of the portfolio, which includes a substantial number of relatively low operating and maintenance cost solar and wind generation assets, the Company expects to achieve high fleet availability and expend modest maintenance-related capital expenditures.

Significant scale and diversity. The Company is one of the largest renewable energy owners in the U.S. with over 5,500 net MW of installed wind and solar generation projects. The Company's over 8,000 net MW of assets also includes approximately 2,500 net MW of environmentally-sound, highly efficient natural gas-fired generation facilities. The Company's contracted renewable and conventional generation assets benefit from significant diversification in terms of technology, fuel type, counterparty and geography. The Company believes its scale and access to best practices across the fleet improves its business development opportunities through enhanced industry relationships, reputation and understanding of regional power market dynamics. Furthermore, the Company's diversification reduces its operating risk profile and reliance on any single market.

Relationship with GIP, TotalEnergies and CEG. The Company believes that its relationship with GIP, TotalEnergies and CEG provides significant benefits. Global Infrastructure Management, LLC, or GIM, the manager of GIP, is an independent infrastructure fund manager that makes equity and debt investments in infrastructure assets and businesses in both the Organization for Economic Co-operation and Development (OECD) and select emerging market countries. GIM has a strong track record of investment and value creation in the renewable energy sector. GIM also has extensive experience with publicly traded yield vehicles and development platforms, ranging from Europe's first application of a yield company/development company model to the largest renewable platform in Asia-Pacific. TotalEnergies is a global multi-energy company that produces and markets energies in more than 130 countries. Additionally, the Company believes that CEG provides the Company access to a highly capable renewable development and operations platform that is aligned to support the Company's growth.

Segment Review

The following tables summarize the Company's operating revenues, net income (loss) and assets by segment for the years ended December 31, 2022, 2021 and 2020, as discussed in Item 15 — Note 13, Segment Reporting.

	Year ended December 31, 2022							
(In millions)	Conventional Generation	Renewables		Thermal		Corporate		Total
Operating revenues	\$ 417	\$	696	\$ 7	7 \$		\$	1,190
Net income (loss) (a)	161		(58)	1	7	940		1,060
Total assets	2,251		9,515	-	-	546		12,312

⁽a) Corporate net income includes the \$1.29 million gain on the sale of the Thermal Business to KKR, which was completed on May 1, 2022.

	Teal cluded December 31, 2021							
(In millions)	Conventional Generation		Renewables		Thermal		Corporate	Total
Operating revenues	\$ 441	\$	641	\$	204	\$		\$ 1,286
Net income (loss)	172		(65)		22		(204)	(75)
Total assets	2,442		9,603		631		137	12,813

Voor anded December 31, 2021

Year ended December 31, 2020

(In millions)	Conventional Generation	Renewables	Thermal	Corporate	Total
Operating revenues	\$ 437	\$ 569	\$ 193	\$ 	\$ 1,199
Net income (loss)	140	(109)	3	(96)	(62)

Policy Incentives

U.S. federal, state and local governments have established various policy incentives to support the development, financing, ownership and operation of renewable energy projects. These incentives include PTCs, ITCs, accelerated tax depreciation, cash grants, tax abatements and RPS programs which have the effect of decreasing the costs and risks associated with developing and operating such projects or creating demand for renewable energy assets. In particular,

- Owners of wind facilities are eligible to claim the PTC, or an ITC in lieu of the PTC, provided that certain requirements are met. Similarly, owners of solar facilities are eligible to claim the ITC or, for facilities placed in service after August 16, 2022, the PTC, or an ITC in lieu of the PTC, provided certain requirements are met. Additionally, owners of energy storage facilities are eligible to claim the ITC for facilities placed in service after December 31, 2022, provided certain requirements are met. The PTC is an annual credit that is based on the amount of electricity sold by the facility during the first ten years after the facility is first placed in service. The ITC is a one-time credit that is based on a percentage of the cost of the facility and is claimed for the tax year in which the facility is first placed in service. Depending on the type of taxpayer, the PTC or ITC may be sold to an unrelated third party for cash, or in certain cases, direct payment from the government may be received. In order to qualify for the full amount of these credits in the case of facilities whose construction begins on or after January 29, 2023, certain prevailing wage and apprenticeship requirements generally must be satisfied, the details of which have been released only in part with additional details expected in future guidance. For facilities that begin construction after December 31, 2024, the PTC and ITC will no longer apply and such facilities may instead be eligible for the clean electricity production credit or clean electricity investment credit, respectively. In order to qualify for these new credits, the facility's greenhouse gas emissions cannot be greater than zero.
- Pursuant to the U.S. federal Modified Accelerated Cost Recovery System, or MACRS, wind and solar projects are generally depreciable for tax purposes over a five-year period (before taking into account certain conventions) even though the useful life of such projects is generally much longer than five years. The Tax Act also provides for immediate and 100% expensing and deductibility for eligible property acquired and placed in service after September 27, 2017, and before January 1, 2023, with phase downs permitting 80%, 60%, 40% and 20% expensing and deductibility for property acquired and placed in service during 2023, 2024, 2025 and 2026, respectively.
- RPS programs, currently in place in certain states and territories, require electricity providers in the state or territory to meet a certain percentage of their retail sales with energy from renewable sources. Additionally, other states in the U.S. have set renewable energy goals to reduce GHG emissions from historic levels. The Company believes that these standards and goals will create incremental demand for renewable energy in the future.

The elimination of, loss of, or reduction in, the incentives discussed above could decrease the attractiveness of renewable energy projects to developers, including, but not limited to, CEG, which could reduce the Company's acquisition or development opportunities. Such an elimination, loss or reduction could also reduce the Company's willingness to pursue or develop certain renewable energy projects due to higher operating costs or decreased revenues under its PPAs.

Regulatory Matters

As owners of power plants and participants in wholesale energy markets, certain of the Company's subsidiaries are subject to regulation by various federal and state government agencies. These agencies include FERC and the PUCT, as well as other public utility commissions in certain states where the Company's assets are located. Each of the Company's U.S. generating facilities qualifies as an EWG or QF. In addition, the Company is subject to the market rules, procedures and protocols of the various ISO and RTO markets in which it participates. Likewise, certain of the Company's subsidiaries must also comply with the mandatory reliability requirements imposed by NERC and the regional reliability entities in the regions where the Company has generating facilities subject to NERC's reliability authority. The Company's operations within the ERCOT footprint are not subject to rate regulation by FERC, as they are deemed to operate solely within the ERCOT market and not in interstate commerce. These operations are subject to regulation by PUCT.

FERC

FERC, among other things, regulates the transmission and the wholesale sale of electricity in interstate commerce under the authority of the FPA. The transmission and sale of electric energy occurring wholly within ERCOT is not subject to FERC's jurisdiction. Under existing regulations, FERC has the authority to determine whether an entity owning a generation facility is an EWG, as defined in the PUHCA. FERC also has the authority to determine whether a generation facility meets the applicable criteria of a QF under the PURPA. Each of the Company's U.S. generating facilities qualifies as either an EWG or OF.

The FPA gives FERC exclusive rate-making jurisdiction over the wholesale sale of electricity and transmission of electricity in interstate commerce of public utilities (as defined by the FPA). Under the FPA, FERC, with certain exceptions, regulates owners and operators of facilities used for the wholesale sale of electricity or transmission in interstate commerce as public utilities, and is charged with ensuring that market rules are just and reasonable.

Public utilities are required to obtain FERC's acceptance, pursuant to Section 205 of the FPA, of their rate schedules for the wholesale sale of electricity. Several of the Company's QF generating facilities and all of the Company's non-QF generating facilities located in the U.S. outside of ERCOT make sales of electricity pursuant to market-based rates, as opposed to traditional cost-of-service regulated rates. FERC conducts a review of the market-based rates of Company public utilities and potential market power every three years according to a regional schedule established by FERC.

In accordance with the Energy Policy Act of 2005, FERC has approved the NERC as the national Energy Reliability Organization, or ERO. As the ERO, NERC is responsible for the development and enforcement of mandatory reliability standards for the wholesale electric power system, with such authority delegated in part to regional reliability entities charged with enforcement of mandatory reliability standards for the region which they are responsible for overseeing.

The PURPA was passed in 1978 in large part to promote increased energy efficiency and development of independent power producers. The PURPA created QFs to further both goals, and FERC is primarily charged with administering the PURPA as it applies to QFs. QFs are exempt from certain regulations under the FPA.

The PUHCA provides FERC with certain authority over and access to books and records of public utility holding companies not otherwise exempt by virtue of their ownership of EWGs and QFs. The Company is exempt from many of the accounting, record retention, and reporting requirements of the PUHCA.

Environmental Matters

The Company is subject to a wide range of environmental laws during the development, construction, ownership and operation of facilities. These existing and future laws generally require that governmental permits and approvals be obtained before construction and maintained during operation of facilities. The Company is obligated to comply with all environmental laws and regulations applicable within each jurisdiction and required to implement environmental programs and procedures to monitor and control risks associated with the construction, operation and decommissioning of regulated or permitted energy assets. Federal and state environmental laws have historically become more stringent over time, although this trend could change in the future.

A number of regulations that may affect the Company are under review for potential revision or rescission in 2023. The Company will evaluate the impact of the legislation and regulations as they are revised but cannot fully predict the impact of each until anticipated revisions and legal challenges are resolved. To the extent that proposed legislation and new or revised regulations restrict or otherwise impact the Company's operations, the proposed legislation and regulations could have a negative impact on the Company's financial performance.

Proposed Federal MBTA Incidental Take Legislation and Regulations — On October 4, 2021, U.S. Fish and Wildlife Service (FWS) issued the final MBTA rule, effective December 3, 2021, restoring the MBTA to prohibit the incidental take of migratory birds. In 2021, FWS issued an advance notice of proposed rulemaking (ANPR) advising that it intends to gather information necessary to develop proposed regulations to authorize the incidental take of migratory birds under prescribed conditions and prepare a draft environmental review pursuant to the National Environmental Policy Act. Throughout 2022, FWS sought comments on the content of the proposed rule. The Company worked with renewable industry groups to provide comments on the proposed rule development. FWS is currently considering how to draft the rule and expects to issue the notice of proposed rulemaking early in 2023.

Proposed Federal Eagle Incidental Take Permit Proposed Rule — On September 30, 2022, FWS published in the Federal Register a draft rule revising the eagle incidental take permit program. Comments on the revised rule were due by the end of November 2022, but a 30-day extension was issued with final comments due by December 30, 2022. The Company worked with renewable industry groups to provide comments on the proposed rule in advance of the cut-off date. FWS is currently reviewing comments and it is not clear how the comments will be incorporated into the final rule or how FWS will structure the revisions to the eagle incidental take permit program.

Local California Air District Rules — Air districts have proposed updates to its respective rules to amend, as applicable, Best Available Control Technology criteria for stationary emissions sources including gas turbines, Toxic Air Contaminant Health Risk reporting and general reporting requirements. Rulemaking in the Los Angeles Air Basin, as regulated by South Coast Air Quality Management District, or SCAQMD, continues to update command-and-control regulations that limit NOx emissions for stationary sources in preparation for sunsetting SCAQMD's Regional Clean Air Market, or RECLAIM, NOx cap and trade program in the next few years. The Company's conventional generation plants meet the district's existing and proposed amendments to command-and-control regulations. Proposed updates to local California Air District Rules are not expected to affect the operations nor compliance of the Company's conventional generation plants.

Customers

The Company sells its electricity and environmental attributes, including RECs, primarily to local utilities under contractual arrangements. During the year ended December 31, 2022, the Company derived approximately 33% of its consolidated revenue from Southern California Edison, or SCE, and approximately 25% of its consolidated revenue from PG&E.

Human Capital

As of December 31, 2022, the Company had 58 employees. The Company also depends upon personnel of CEG for the provision of asset management, administration and O&M services.

The Company focuses on attracting, developing and retaining a team of highly talented and motivated employees. The Company regularly conducts assessments of its compensation and benefit practices and pay levels to help ensure that staff members are compensated equitably and competitively. The Company devotes extensive resources to staff development and training, including tuition assistance for career-enhancing academic and professional programs. Employee performance is measured in part based on goals that are aligned with the Company's annual objectives. The Company recognizes that its success is based on the talents and dedication of those it employs, and the Company is highly invested in their success.

The Company is committed to maintaining a workplace that acknowledges, encourages, and values diversity and inclusion and provides its employees with unconscious bias training. The Company believes that individual differences, experiences, and strengths enrich the culture and fabric of its organization. Having employees with backgrounds and orientations that reflect a variety of viewpoints and experiences also helps the Company to better understand the needs of its customers and the communities in which it operates.

By leveraging the multitude of backgrounds and perspectives of its team and developing ongoing relationships with diverse vendors, the Company achieves a collective strength that enhances the workplace and makes the Company a better business partner to its customers and others with a stake in the Company's success.

The Company also has an Equity, Partnership & Inclusion Council, or EPIC. As part of its commitment, the Company provides education on topics related to diversity, inclusion and equity. The Company identified three areas of focus: Our People, Our Product & Customers and Our Purchasing. With the involvement of its employees, EPIC is advancing efforts in each of these areas to identify and implement opportunities for the Company to address equity, partnership and inclusion issues in its business activities.

Our People focuses on education and training; diversity, equity and inclusion policies and recruitment strategies; community and industry partnerships; and maintaining high employee engagement and retention.

Our Product & Customers focuses on pursuing opportunities that provide more equitable access to renewable energy for low-to-moderate income customers; supporting the diversity, equity and inclusion goals of the Company's offtakers; and meaningfully representing that work in the external market.

Our Purchasing focuses on establishing a non-discriminatory practices standard for the Company's suppliers, diverse vendor sourcing and benchmarking.

In addition to the personnel of CEG, the Company relies on other third-party service providers in the daily operations of its conventional facilities and certain renewable facilities.

Environmental, Social and Governance (ESG)

The Company is committed to engaging with its stakeholders on environmental, social and governance, or ESG, matters in a proactive, holistic and integrated manner. The Company strives to provide recent, credible and comparable data to ESG agencies while engaging institutional investors and investors advocacy organizations around ESG issues. The Company's Corporate Governance, Conflicts and Nominating Committee reviews developing trends and emerging ESG matters as well as the Company's strategies, activities, policies and communications regarding ESG matters, and makes recommendations to the Company's Board of Directors regarding potential actions by the Company.

Aligned with the Company's strategy of owning and acquiring environmentally-sound power generation assets, the Company has issued \$2.1 billion of corporate green bonds under a green bond framework that applies the net proceeds to finance or refinance, in part or in full, new and existing projects and assets meeting certain criteria focused on the supply of energy from renewable resources, including solar energy and wind energy. The Company's projects and alignment of its Green Bond Principles (2018) are reviewed by Sustainalytics, an outside consultant with recognized expertise in ESG research and analysis.

As discussed in greater detail above, the Company has focused its diversity, equity and inclusion efforts in three areas: Our People, Our Product & Customers and Our Purchasing – through its launch of EPIC. With the involvement of the Company's employees, EPIC is advancing efforts in each of these areas to identify and implement opportunities for the Company to address equity, partnership and inclusion issues in its business activities.

Available Information

The Company's annual reports on Form 10-K, quarterly reports on Form 10-Q, current reports on Form 8-K, and amendments to those reports filed or furnished pursuant to section 13(a) or 15(d) of the Exchange Act are available free of charge through the SEC's website, www.sec.gov, and through the "Investor Relations" section of the Company's website, www.clearwayenergy.com, as soon as reasonably practicable after they are electronically filed with, or furnished to, the SEC. The Company also routinely posts press releases, presentations, webcasts, and other information regarding the Company on its website. The information posted on the Company's website is not a part of this report.

Summary of Risk Factors

The Company's business is subject to numerous risks and uncertainties, discussed in more detail in the following section. These risks include among others, the following key risks:

Risks Related to the Company's Business

- The Company's ability to grow and make acquisitions through cash on hand is limited.
- The Company may not be able to effectively identify or consummate any future acquisitions on favorable terms, or at all, and future acquisitions may not be accretive as a result of incorrect assumptions in the Company's evaluation of such acquisitions, unforeseen consequences or other external events beyond the Company's control.
- Counterparties to the Company's offtake agreements may not fulfill their obligations and, as the contracts expire, the Company may not be able to replace them with agreements on similar terms in light of increasing competition in the markets in which the Company operates.
- · The Company's ability to effectively consummate future acquisitions will also depend on the Company's ability to arrange the required or desired financing for acquisitions.
- · The Company's indebtedness could adversely affect its ability to raise additional capital to fund the Company's operations or pay dividends.
- The operation of electric generation facilities depends on suitable meteorological conditions and involves significant risks and hazards customary to the power industry that could have a material adverse effect on the Company's business, financial condition, results of operations and cash flows. These facilities may operate without long-term power sales agreements.
- · Maintenance, expansion and refurbishment of electric generation facilities involve significant risks that could result in unplanned power outages or reduced output.
- Supplier and/or customer concentration at certain of the Company's facilities may expose the Company to significant financial credit or performance risks.
- The Company currently owns, and in the future may acquire, certain assets in which the Company has limited control over management decisions and its interests in such assets may be subject to transfer or other related restrictions.
- The Company's assets are exposed to risks inherent in the use of interest rate swaps and the Company may be exposed to additional risks in the future if it utilizes other derivative instruments.
- The Company does not own all of the land on which its power generation assets are located, which could result in disruption to its operations. The Company's use and enjoyment of real property rights for its projects may be adversely affected by the rights of lienholders and leaseholders that are superior to those of the grantors of those real property rights to the Company.
- The Company's businesses are subject to physical, market and economic risks relating to potential effects of climate change and public and governmental initiatives to address climate change.
- Risks that are beyond the Company's control, including but not limited to acts of terrorism or related acts of war, natural disaster, pandemics (such as the COVID-19 pandemic), inflation, supply chain disruptions, hostile cyber intrusions or other catastrophic events, could have a material adverse effect on the business, financial condition, results of operations and cash flows.
- The operation of the Company's businesses is subject to cyber-based security and integrity risk.
- The Company relies on electric distribution and transmission facilities that it does not own or control and that are subject to transmission constraints within a number of the Company's
 regions. If these facilities fail to provide the Company with adequate transmission capacity, it may be restricted in its ability to deliver electric power to its customers and may either incur
 additional costs or forego revenues.
- The Company's costs, results of operations, financial condition and cash flows could be adversely impacted by the disruption of the fuel supplies necessary to generate power at its conventional generation facilities.
- The Company depends on key personnel and its ability to attract and retain additional skilled management and other personnel, the loss of any of which could have a material adverse effect on the Company's financial condition and results of operations.

· The Company may potentially be adversely affected by emerging technologies that may over time impact capacity markets and the energy industry overall.

Risks Related to the Company's Relationship with GIP, TotalEnergies and CEG

- GIP and TotalEnergies, through their equal ownership of CEG, the Company's controlling stockholder, exercise substantial influence over the Company. The Company is highly dependent on GIP, TotalEnergies and CEG.
- · CEG controls the Company and has the ability to designate a majority of the members of the Company's Board.
- The Company may not be able to consummate future acquisitions from CEG.
- · The Company may be unable to terminate the CEG Master Services Agreement, in certain circumstances
- If CEG terminates the CEG Master Services Agreement or defaults in the performance of its obligations under the agreement, the Company may be unable to contract with a substitute service provider on similar terms, or at all.
- The Company is a "controlled company", controlled by CEG, and as a result, is exempt from certain corporate governance requirements that are designed to provide protection to stockholders of companies that are not controlled companies.

Risks Related to Regulation

- · The Company's business is subject to restrictions resulting from environmental, health and safety laws and regulations.
- The electric generation business is subject to substantial governmental regulation, including environmental laws, and may be adversely affected by changes in laws or regulations, as well as liability under, or any future inability to comply with, existing or future regulations or other legal requirements.
- · The Company's business is subject to complex and evolving U.S. laws and regulations regarding privacy and data protection.
- · Government regulations providing incentives for renewable power generation could change at any time and such changes may negatively impact the Company's growth strategy.

Risks Related to the Company's Common Stock

- The Company may not be able to continue paying comparable or growing cash dividends to holders of its common stock in the future. The Company is a holding company and its only material asset is its interest in Clearway Energy LLC, and the Company is accordingly dependent upon distributions from Clearway Energy LLC and its subsidiaries to pay dividends and taxes and other expenses
- · Market interest rates may have an effect on the value of the Company's Class A and Class C common stock.
- Market volatility and reports by securities and industry analysts may affect the price of the Company's Class A and Class C common stock, and the future issuance of additional shares of common stock or sales of common stock by CEG may cause dilution of investors' ownership interest or cause the price of the Company's Class A or Class C common stock to fall.
- Provisions of the Company's charter documents or Delaware law could delay or prevent an acquisition of the Company, even if the acquisition would be beneficial to holders of the Company's Class A and Class C common stock, and could make it more difficult to change management.

Risks Related to Taxation

- The Company's future tax liability may be greater than expected if the Company does not generate NOLs sufficient to offset taxable income, if federal, state and local tax authorities challenge certain of the Company's tax positions and exemptions or if changes in federal, state and local tax laws occur.
- The Company's ability to use NOLs to offset future income may be limited.
- · A valuation allowance may be required for the Company's deferred tax assets.
- Distributions to holders of the Company's Class A and Class C common stock may be taxable.
- Changes in tax laws or policies, including but not limited to changes in corporate income tax rates, as well as judgments and estimates used in the determination of tax-related asset and liability amounts, could materially adversely affect the Company's business, financial condition, results of operations and prospects.

Risks Related to the Company's Business

Pursuant to the Company's cash dividend policy, the Company intends to distribute a significant amount of the CAFD through regular quarterly distributions and dividends, and the Company's ability to grow and make acquisitions through cash on hand is limited.

The Company expects to distribute a significant amount of the CAFD each quarter and to rely primarily upon external financing sources, including the issuance of debt and equity securities and, if applicable, borrowings under the Company's revolving credit facility to fund acquisitions and growth capital expenditures. The Company may be precluded from pursuing otherwise attractive acquisitions if the projected short-term cash flow from the acquisition or investment is not adequate to service the capital raised to fund the acquisition or investment, after giving effect to the Company's available cash reserves. To the extent the Company issues additional equity securities in connection with any acquisitions or growth capital expenditures, the payment of dividends on these additional equity securities may increase the risk that the Company will be unable to maintain or increase its per share dividend. The incurrence of bank borrowings or other debt by Clearway Energy Operating LLC or by the Company's project-level subsidiaries to finance the Company's growth strategy will result in increased interest expense and the imposition of additional or more restrictive covenants, which, in turn, may impact the cash distributions the Company receives to distribute to holders of the Company's common stock.

The Company may not be able to effectively identify or consummate any future acquisitions on favorable terms, or at all, and future acquisitions may not be accretive as a result of incorrect assumptions in the Company's evaluation of such acquisitions, unforeseen consequences or other external events beyond the Company's control.

The Company's business strategy includes growth through the acquisitions of additional generation assets (including through corporate acquisitions). This strategy depends on the Company's ability to successfully identify and evaluate acquisition opportunities and consummate acquisitions on favorable terms. However, the number of acquisition opportunities is limited. In addition, the Company will compete with other companies for these limited acquisition opportunities, which may increase the Company's cost of making acquisitions or cause the Company to refrain from making acquisitions at all. Some of the Company's competitors for acquisitions are much larger than the Company with substantially greater resources. These companies may be able to pay more for acquisitions and may be able to identify, evaluate, bid for and purchase a greater number of assets than the Company's financial or human resources permit. If the Company is unable to identify and consummate future acquisitions, it will impede the Company's ability to execute its growth strategy and limit the Company's ability to increase the amount of dividends paid to holders of the Company's common stock.

The Company's ability to acquire future renewable facilities may depend on the viability of renewable assets generally. These assets currently are largely contingent on public policy mechanisms including ITCs, cash grants, loan guarantees, accelerated depreciation, RPS and carbon trading plans. These mechanisms have been implemented at the state and federal levels to support the development of renewable generation, demand-side and smart grid and other clean infrastructure technologies. The availability and continuation of public policy support mechanisms will drive a significant part of the economics and viability of the Company's growth strategy and expansion into clean energy investments.

The acquisition of companies and assets are subject to substantial risks, including the failure to identify material problems during due diligence (for which the Company may not be indemnified post-closing) and the risk of overpaying for assets (or not making acquisitions on an accretive basis). The integration and consolidation of acquisitions requires substantial human, financial and other resources and, ultimately, the Company's acquisitions may divert management's attention from the Company's existing business concerns, disrupt the Company's ongoing business or not be successfully integrated. There can be no assurances that any future acquisitions will perform as expected or that the returns from such acquisitions will support the financing utilized to acquire them or maintain them. A failure to achieve the financial returns the Company expects when it acquires generation assets could have a material adverse effect on the Company's adjulity to grow its business and make cash distributions to its stockholders. Any failure of the Company's business could have a material adverse effect on the Company's ability to grow its business and make cash distributions to its stockholders. As a result, the consummation of acquisitions could have a material adverse effect on the Company's business, financial condition, results of operations, cash flows and ability to pay dividends to holders of the Company's common stock.

Counterparties to the Company's offtake agreements may not fulfill their obligations and, as the contracts expire, the Company may not be able to replace them with agreements on similar terms in light of increasing competition in the markets in which the Company operates.

A significant portion of the electric power the Company generates is sold under long-term offtake agreements with public utilities or industrial or commercial end-users, with a weighted average remaining duration, based on CAFD, of approximately 11 years. As of December 31, 2022, the largest customers of the Company's power generation assets, including assets in which the Company has less than a 100% membership interest, were SCE and PG&E, which represented 33% and 25%, respectively, of total consolidated revenues generated by the Company during the year ended December 31, 2022.

If, for any reason, any of the purchasers of power under these agreements are unable or unwilling to fulfill their related contractual obligations or if they refuse to accept delivery of power delivered thereunder or if they otherwise terminate such agreements prior to the expiration thereof, the Company's assets, liabilities, business, financial condition, results of operations and cash flows could be materially and adversely affected. Furthermore, to the extent any of the Company's power purchasers are, or are controlled by, governmental entities, the Company's facilities may be subject to legislative or other political action that may impair their contractual performance.

The power generation industry is characterized by intense competition and the Company's electric generation assets encounter competition from utilities, industrial companies and independent power producers, in particular with respect to uncontracted output. In recent years, there has been increasing competition among generators for offtake agreements and this has contributed to a reduction in electricity prices in certain markets characterized by excess supply above designated reserve margins. In light of these market conditions, the Company may not be able to replace an expiring or terminated agreement with an agreement on equivalent terms and conditions, including at prices that permit operation of the related facility on a profitable basis. In addition, the Company believes many of its competitors have well-established relationships with the Company's current and potential suppliers, lenders and customers, and have extensive knowledge of its target markets. As a result, these competitors may be able to respond more quickly than the Company to evolving industry standards and changing customer requirements. The adoption of more advanced technology could reduce its competitors' power production costs resulting in their having a lower cost structure than is achievable with the technologies currently employed by the Company and adversely affect its ability to compete for offtake agreement renewals. If the Company is unable to replace an expiring or terminated offtake agreement, the affected facility may temporarily or permanently cease operations. External events, such as a severe economic downturn or force majeure events, could also impair the ability of some counterparties to the Company's offtake agreements and other customer agreements to pay for energy and/or other products and services received.

The Company's inability to enter into new or replacement offlake agreements or to compete successfully against current and future competitors in the markets in which the Company operates could have a material adverse effect on the Company's business, financial condition, results of operations and cash flows.

The Company's ability to effectively consummate future acquisitions will also depend on the Company's ability to arrange the required or desired financing for acquisitions.

The Company may not have sufficient availability under the Company's credit facilities or have access to project-level financing on commercially reasonable terms when acquisition opportunities arise. An inability to obtain the required or desired financing could significantly limit the Company's ability to consummate future acquisitions and effectuate the Company's growth strategy. If financing is available, utilization of the Company's credit facilities or project-level financing for all or a portion of the purchase price of an acquisition could significantly increase the Company's interest expense, impose additional or more restrictive covenants and reduce CAFD. Similarly, the issuance of additional equity securities as consideration for acquisitions could cause significant stockholder dilution and reduce the Company's dividends if the acquisitions are not sufficiently accretive. The Company's ability to consummate future acquisitions may also depend on the Company's ability to obtain any required regulatory approvals for such acquisitions.

The Company's indebtedness could adversely affect its ability to raise additional capital to fund the Company's operations or pay dividends. It could also expose the Company to the risk of increased interest rates and limit the Company's ability to react to changes in the economy or the Company's industry as well as impact the Company's results of operations, financial condition and cash flows.

As of December 31, 2022, the Company had approximately \$6,870 million of total consolidated indebtedness, \$4,745 million of which was incurred by the Company's non-guarantor subsidiaries. In addition, the Company's share of its unconsolidated affiliates' total indebtedness and letters of credit outstanding as of December 31, 2022, totaled approximately \$325 million and \$37 million, respectively (calculated as the Company's unconsolidated affiliates' total indebtedness as of such date multiplied by the Company's percentage membership interest in such assets).

The Company's substantial debt could have important negative consequences on the Company's financial condition, including:

- increasing the Company's vulnerability to general economic and industry conditions;
- requiring a substantial portion of the Company's cash flow from operations to be dedicated to the payment of principal and interest on the Company's indebtedness, therefore reducing the Company's ability to pay dividends to holders of the Company's capital stock (including the Class A and Class C common stock) or to use the Company's cash flow to fund its operations, capital expenditures and future business opportunities;
- · limiting the Company's ability to enter into long-term power sales or fuel purchases which require credit support;
- limiting the Company's ability to fund operations or future acquisitions;
- restricting the Company's ability to make certain distributions with respect to the Company's capital stock (including the Class A and Class C common stock) and the ability of the Company's subsidiaries to make certain distributions to it, in light of restricted payment and other financial covenants in the Company's credit facilities and other financing agreements;
- exposing the Company to the risk of increased interest rates because certain of the Company's borrowings, which may include borrowings under the Company's revolving credit facility, are
 at variable rates of interest;
- limiting the Company's ability to obtain additional financing for working capital including collateral postings, capital expenditures, debt service requirements, acquisitions and general corporate or other purposes; and
- · limiting the Company's ability to adjust to changing market conditions and placing it at a competitive disadvantage compared to the Company's competitors who have less debt.

The Company's revolving credit facility contains financial and other restrictive covenants that limit the Company's ability to return capital to stockholders or otherwise engage in activities that may be in the Company's long-term best interests. The Company's inability to satisfy certain financial covenants could prevent the Company from paying cash dividends, and the Company's failure to comply with those and other covenants could result in an event of default which, if not cured or waived, may entitle the related lenders to demand repayment or enforce their security interests, which could have a material adverse effect on the Company's business, financial condition, results of operations and cash flows. In addition, failure to comply with such covenants may entitle the related lenders to demand repayment and accelerate all such indebtedness.

The agreements governing the Company's project-level financing contain financial and other restrictive covenants that limit the Company's project subsidiaries' ability to make distributions to the Company or otherwise engage in activities that may be in the Company's long-term best interests. The project-level financing agreements generally prohibit distributions from the project entities to the Company unless certain specific conditions are met, including the satisfaction of certain financial ratios. The Company's inability to satisfy certain financial covenants may prevent cash distributions by the particular project(s) to it and, the Company's failure to comply with those and other covenants could result in an event of default which, if not cured or waived may entitle the related lenders to demand repayment or enforce their security interests, which could have a material adverse effect on the Company's business, results of operations and financial condition. In addition, failure to comply with such covenants may entitle the related lenders to demand repayment and accelerate all such indebtedness. If the Company is unable to make distributions from the Company's project-level subsidiaries, it would likely have a material adverse effect on the Company's ability to pay dividends to holders of the Company's common stock.

Letter of credit facilities to support project-level contractual obligations generally have a limited term that may require future renewal, at which time the Company or relevant project-level subsidiary will need to satisfy applicable financial ratios and covenants. If the Company is unable to renew the Company's letters of credit as expected or replace them with letters of credit under different facilities on favorable terms or at all, the Company may experience a material adverse effect on its business, financial condition, results of operations and cash flows. Furthermore, such inability may constitute a default under certain project-level financing arrangements, restrict the ability of the project-level subsidiary to make distributions to it and/or reduce the amount of cash available at such subsidiary to make distributions to the Company.

In addition, the Company's ability to arrange financing, either at the corporate level or at a non-recourse project-level subsidiary, and the costs of such capital, are dependent on numerous factors, including:

- · general economic and capital market conditions;
- · credit availability from banks and other financial institutions;
- investor confidence in the Company, its partners, GIP and TotalEnergies, through CEG, the Company's principal stockholder (on a combined voting basis), and the regional wholesale power markets;
- the Company's financial performance and the financial performance of the Company subsidiaries;
- · the Company's level of indebtedness and compliance with covenants in debt agreements;
- · maintenance of acceptable project credit ratings or credit quality;
- cash flow: and
- · provisions of tax and securities laws that may impact raising capital.

The Company may not be successful in obtaining additional capital for these or other reasons. Furthermore, the Company may be unable to refinance or replace project-level financing arrangements or other credit facilities on favorable terms or at all upon the expiration or termination thereof. The Company's failure, or the failure of any of the Company's projects, to obtain additional capital or enter into new or replacement financing arrangements when due may constitute a default under such existing indebtedness and may have a material adverse effect on the Company's business, financial condition, results of operations and cash flows.

Certain of the Company's long-term bilateral contracts result from state-mandated procurements and could be declared invalid by a court of competent jurisdiction.

A portion of the Company's revenues are derived from long-term bilateral contracts with utilities that are regulated by their respective states and have been entered into pursuant to certain state programs. Certain long-term contracts that other companies have with state-regulated utilities have been challenged in federal court and have been declared unconstitutional on the grounds that the rate for energy and capacity established by the contracts impermissibly conflicts with the rate for energy and capacity established by FERC pursuant to the FPA. If certain of the Company's state-mandated agreements with utilities are ever held to be invalid or unenforceable due to the financial conditions or other conditions of such utility, the Company may be unable to replace such contracts, which could have a material adverse effect on the Company's business, financial condition, results of operations and cash flows.

The generation of electric energy from solar and wind energy sources depends heavily on suitable meteorological conditions.

If solar or wind conditions are unfavorable, the Company's electricity generation and revenue from renewable generation facilities may be substantially below the Company's expectations. The electricity produced and revenues generated by a solar or wind energy generation facility is highly dependent on suitable solar or wind conditions, as applicable, and associated weather conditions, which are beyond the Company's control. Disruption in the generation of solar or wind energy could limit a facility's ability to generate electricity at its desired level. Should a generation facility fail to perform at the required levels, or other unplanned disruptions occur, the facility may be forced to fulfill an underlying contractual obligation by purchasing electricity at higher prices. In addition, the Company's facilities may be exposed, based on specific contractual terms, to a locational basis risk resulting from a difference in the price received for generation sold at the location where the power is generated and the price paid for generation purchased at the contracted delivery point, which could lead to potential lower revenues in circumstances where the price received is lower than the price that is paid. Furthermore, components of the Company's systems, such as solar panels and inverters, could be damaged by severe weather, such as wildfires, hailstorms, lightning, tornadoes or freezing temperatures and other winter weather conditions. In addition, replacement and spare parts for key components may be difficult or costly to acquire or may be unavailable. Unfavorable weather and atmospheric conditions could impair the effectiveness of the Company's swind projects in Texas were unable to operate and experienced outages for a few days as a result of the extreme winter weather conditions. In addition, climate change may have the long-term effect of changing wind patterns at the Company's projects. Changing wind patterns could cause changes in expected electricity generation. These events could also degrade equipment

Although the Company bases its investment decisions with respect to each renewable generation facility on the findings of related wind and solar studies conducted on-site prior to construction or based on historical conditions at existing facilities, actual climatic conditions at a facility site, particularly wind conditions, may not conform to the findings of these studies and may be affected by variations in weather patterns, including any potential impact of climate change. Therefore, the Company's solar and wind energy facilities may not meet anticipated production levels or the rated capacity of the Company's generation assets, which could adversely affect the Company's business, financial condition, results of operations and cash flows.

Operation of electric generation facilities involves significant risks and hazards customary to the power industry that could have a material adverse effect on the Company's business, financial condition, results of operations and cash flows.

The ongoing operation of the Company's facilities involves risks that include the breakdown or failure of equipment or processes or performance below expected levels of output or efficiency due to wear and tear, latent defect, design error or operator error or force majeure events, among other things. The Company's facilities are subject to the risks inherent with power generation facilities, including, but not limited to, degradation of equipment in excess of the Company's expectations, system failures and outages, which could impair the ability of the facilities to meet the Company's performance expectations. Operation of the Company's facilities also involves risks that the Company will be unable to transport its products to its customers in an efficient manner due to a lack of transmission capacity. Unplanned outages of generating units, including extensions of scheduled outages due to mechanical failures or other problems, occur from time to time and are an inherent risk of the business. Unplanned outages typically increase operation and maintenance expenses, capital expenditures and may reduce revenues as a result of selling fewer MWh or require the Company to incur significant costs as a result of obtaining replacement power from third parties in the open market to satisfy forward power sales obligations. The Company's inability to operate its electric generation assets efficiently, manage capital expenditures and costs and generate earnings and cash flow from the Company's asset-based businesses could have a material adverse effect on the Company's business, financial condition, results of operations and cash flows. While the Company maintains insurance, obtains warranties from vendors and obligates contractors to meet certain performance levels, the proceeds of such insurance, warranties or performance guarantees may not cover the Company's lost revenues, increased expenses or liquidated damages payments should it experience equipment breakdown or non-performance by contractors or vendors. The Company maintains an amount of insurance protection that it considers adequate but cannot provide any assurance that the Company's insurance will be sufficient or effective under all circumstances and against all hazards or liabilities to which the Company may be subject. Furthermore, the Company's insurance coverage is subject to deductibles, caps, exclusions and other limitations. A loss for which the Company is not fully insured (which may include a significant judgment against any facility or facility operator) could have a material adverse effect on the Company's business, financial condition, results of operations or cash flows. Further, due to rising insurance costs and changes in the insurance markets, the Company cannot provide any assurance that its insurance coverage will continue to be available at all or at rates or on terms similar to those presently available. Any losses not covered by insurance could have a material adverse effect on the Company's business, financial condition, results of operations and cash flows.

Power generation involves hazardous activities, including acquiring, transporting and unloading fuel, operating large pieces of rotating equipment and delivering electricity to transmission and distribution systems. In addition to natural risks such as earthquake, flood, lightning, hurricane and wind, other hazards, such as fire, explosion, structural collapse and machinery failure are inherent risks in the Company's operations. These and other hazards can cause significant personal injury or loss of life, severe damage to and destruction of property, plant and equipment and contamination of, or damage to, the environment and suspension of operations. To the extent an event was not covered by insurance policies, such incidents could subject the Company to substantial liabilities arising from emergency response, environmental cleanup and restoration costs, claims made by neighboring landowners and other third parties for personal injury and property damage, and fines or penalties for any related violations of environmental laws or regulations.

The Company's facilities may operate, wholly or partially, without long-term power sales agreements.

The Company's facilities may operate without long-term power sales agreements for some or all of their generating capacity and output and therefore be exposed to market fluctuations. Without the benefit of long-term power sales agreements for the facilities, the Company cannot be sure that it will be able to sell any or all of the power generated by the facilities at commercially attractive rates or that the facilities will be able to operate profitably. This could lead to less predictable revenues, future impairments of the Company's property, plant and equipment or to the closing of certain of its facilities, resulting in economic losses and liabilities, which could have a material adverse effect on the Company's results of operations, financial condition or cash flows.

Maintenance, expansion and refurbishment of electric generation facilities involve significant risks that could result in unplanned power outages or reduced output.

The Company's facilities may require periodic upgrading and improvement. Any unexpected operational or mechanical failure, including failure associated with breakdowns and forced outages, could reduce the Company's facilities' generating capacity below expected levels, reducing the Company's revenues and jeopardizing the Company's ability to pay dividends to holders of its common stock at expected levels or at all. Degradation of the performance of the Company's solar facilities above levels provided for in the related offtake agreements may also reduce the Company's revenues. Unanticipated capital expenditures associated with maintaining, upgrading or repairing the Company's facilities may also reduce profitability.

If the Company makes any major modifications to its conventional power generation facilities, it may be required to install the best available control technology or to achieve the lowest achievable emission rates as such terms are defined under the new source review provisions of the Clean Air Act in the future. Any such modifications could likely result in substantial additional capital expenditures. The Company may also choose to repower, refurbish or upgrade its facilities based on its assessment that such activity will provide adequate financial returns. Such facilities require time for development and capital expenditures before commencement of commercial operations, and key assumptions underpinning a decision to make such an investment may prove incorrect, including assumptions regarding construction costs, timing, available financing and future fuel and power prices. These events could have a material adverse effect on the Company's business, financial condition, results of operations and cash flows.

Supplier and/or customer concentration at certain of the Company's facilities may expose the Company to significant financial credit or performance risks.

The Company often relies on a single contracted supplier or a small number of suppliers for the provision of fuel, transportation of fuel, equipment, technology and/or other services required for the operation of certain facilities. In addition, certain of the Company's suppliers provide long-term warranties with respect to the performance of their products or services. If any of these suppliers cannot perform under their agreements with the Company, or satisfy their related warranty obligations, the Company will need to utilize the marketplace to provide or repair these products and services. There can be no assurance that the marketplace can provide these products and services as, when and where required. The Company may not be able to enter into replacement agreements on favorable terms or at all. If the Company is unable to enter into replacement agreements to provide for fuel, equipment, technology and other required services, it would seek to purchase the related goods or services at market prices, exposing the Company to market price volatility and the risk that fuel and transportation may not be available during certain periods at any price. The Company may also be required to make significant capital contributions to remove, replace or redesign equipment that cannot be supported or maintained by replacement suppliers, which could have a material adverse effect on the business, financial condition, results of operations, credit support terms and cash flows.

In addition, potential or existing customers at the Company's district energy centers and combined heat and power plants, or the Energy Centers, may opt for on-site systems in lieu of using the Company's Energy Centers, either due to corporate policies regarding the allocation of capital, unique situations where an on-site system might in fact prove more efficient, because of previously committed capital in systems that are already on-site, or otherwise. At times, the Company relies on a single customer or a few customers to purchase all or a significant portion of a facility's output, in some cases under long-term agreements that account for a substantial percentage of the anticipated revenue from a given facility.

The failure of any supplier to fulfill its contractual obligations to the Company's loss of potential or existing customers could have a material adverse effect on its financial results. Consequently, the financial performance of the Company's facilities is dependent on the credit quality of, and continued performance by, the Company's suppliers and vendors and the Company's ability to solicit and retain customers.

The Company currently owns, and in the future may acquire, certain assets in which the Company has limited control over management decisions and its interests in such assets may be subject to transfer or other related restrictions.

As described in Item 15 — Note 5, Investments Accounted for by the Equity Method and Variable Interest Entities, the Company has limited control over the operation of certain of its assets, because the Company beneficially owns less than a majority of the membership interests in such assets. The Company may seek to acquire additional assets in which it owns less than a majority of the related membership interests in the future. In these investments, the Company will seek to exert a degree of influence with respect to the management and operation of assets in which it owns less than a majority of the membership interests by negotiating to obtain positions on management committees or to receive certain limited governance rights, such as rights to veto significant actions. However, the Company may not always succeed in such negotiations. The Company may be dependent on its co-venturers to operate such assets. The Company's co-venturers may not have the level of experience, technical expertise, human resources management and other attributes necessary to operate these assets optimally. In addition, conflicts of interest may arise in the future between the Company and its stockholders, on the one hand, and the Company's co-venturers, on the other hand, where the Company's co-venturers' business interests are inconsistent with the interests of the Company and its stockholders. Further, disagreements or disputes between the Company and its co-venturers could result in litigation, which could increase expenses and potentially limit the time and effort the Company's officers and directors are able to devote to the business.

The approval of co-venturers may also be required for the Company to receive distributions of funds from assets or to sell, pledge, transfer, assign or otherwise convey its interest in such assets, or for the Company to acquire CEG's interests in such co-ventures as an initial matter. Alternatively, the Company's co-venturers may have rights of first refusal or rights of first offer in the event of a proposed sale or transfer of the Company's interests in such assets. These restrictions may limit the price or interest level for interests in such assets, in the event the Company wants to sell such interests.

Furthermore, certain of the Company's facilities are operated by third-party operators. To the extent that third-party operators do not fulfill their obligations to manage operations of the facilities or are not effective in doing so, the amount of CAFD may be adversely affected.

The Company's assets are exposed to risks inherent in the use of interest rate swaps and the Company may be exposed to additional risks in the future if it utilizes other derivative instruments.

The Company uses interest rate swaps to manage interest rate risk. As a result, changes in the underlying assumptions or use of alternative valuation methods could affect the reported fair value of these contracts. If the values of these financial contracts change in a manner that the Company does not anticipate, or if a counterparty fails to perform under a contract, it could harm the business, financial condition, results of operations and cash flows.

The Company does not own all of the land on which its power generation assets are located, which could result in disruption to its operations.

The Company does not own all of the land on which its power generation assets are located, and the Company is, therefore, subject to the possibility of less desirable terms and increased costs to retain necessary land use if it does not have valid leases or rights-of-way or if such rights-of-way lapse or terminate. Although the Company has obtained rights to construct and operate these assets pursuant to related lease arrangements, the rights to conduct those activities are subject to certain exceptions, including the term of the lease arrangement. The Company is also at risk of condemnation on land it owns. The loss of these rights, through the Company's inability to renew right-of-way contracts, condemnation or otherwise, may adversely affect the Company's ability to operate its generation assets.

The Company's use and enjoyment of real property rights for its projects may be adversely affected by the rights of lienholders and leaseholders that are superior to those of the grantors of those real property rights to the Company.

Solar and wind projects generally are, and are likely to be, located on land occupied by the project pursuant to long-term easements and leases. The ownership interests in the land subject to these easements and leases may be subject to mortgages securing loans or other liens (such as tax liens) and other easement and lease rights of third parties (such as leases of oil or mineral rights) that were created prior to the project's easements and leases. As a result, the project's rights under these easements or leases may be subject, and subordinate, to the rights of those third parties. The Company performs title searches and obtains title insurance to protect itself against these risks. Such measures may, however, be inadequate to protect the Company against all risk of loss of its rights to use the land on which the wind projects are located, which could have a material adverse effect on the Company's business, financial condition and results of operations.

The Company's businesses are subject to physical, market and economic risks relating to potential effects of climate change and public and governmental initiatives to address climate change.

Climate change creates uncertainty in weather and other environmental conditions, including temperature and precipitation levels, and thus may affect consumer demand for electricity. For example, deviations from normal weather may reduce demand or availability of electricity and gas distribution services. In addition, the potential physical effects of climate change, such as increased frequency and severity of storms, cloud coverage, precipitation, floods and other climatic events, could disrupt the Company's operations and supply chain, and cause them to incur significant costs in preparing for or responding to these effects. These or other meteorological changes could lead to increased operating costs, capital expenses or power purchase costs.

Furthermore, governmental, scientific and public concern over the threat of climate change arising from GHG emissions may limit the Company's access to natural gas or decrease demand for energy generated by the Company's conventional assets. State, national and foreign governments and agencies continue to evaluate, and in some instances adopt, climate-related legislation and other regulatory initiatives that would restrict GHG emissions. Changes in environmental requirements related to GHG, climate change and alternative energy sources may impact demand for the Company's services. For example, recently enacted H.R. 5376, commonly known as the Inflation Reduction Act of 2022, or IRA, includes incentives to increase wind and solar electric generation and encourage consumers to use these alternative energy sources. While this could benefit the Company by increasing the demand for the Company's solar or wind energy, the Company could experience delayed or cancelled projects and/or reduced production and demand for energy generated by the Company's conventional assets. However, the clean energy incentives included in the IRA or similar state or federal initiatives to incentivize a shift away from fossil fuels could reduce demand for energy generated by fossil fuels, and therefore have an adverse effect on the Company's natural gas generation business, financial condition and results of operations.

Lastly, companies across all industries are facing increased scrutiny from the public, stakeholders and government agencies related to their environmental, social, and governance (ESG) practices and commitments to address climate change. In recent years, investor advocacy groups, institutional investors, investment funds, and other influential investors have placed increasing importance on ESG practices. Increased focus and activism related to ESG and similar matters may hinder access to capital, as investors may decide to reallocate capital or to not commit capital as a result of their assessment of a company's ESG practices. While the Company is committed to engaging with its stakeholders on ESG practices in a proactive, holistic and integrated manner, changes in the public or stakeholder sentiment could impact the Company's ability to fund its conventional assets or decrease the demand for the energy generated by these assets.

Risks that are beyond the Company's control, including but not limited to acts of terrorism or related acts of war, natural disaster, pandemics (such as the COVID-19 pandemic), inflation, supply chain disruptions, hostile cyber intrusions or other catastrophic events, could have a material adverse effect on the business, financial condition, results of operations and cash flows.

The Company's generation facilities that were acquired or those that the Company otherwise acquires or constructs and the facilities of third parties on which they rely may be targets of terrorist activities, as well as events occurring in response to or in connection with them, that could cause environmental repercussions and/or result in full or partial disruption of the facilities ability to generate, transmit, transport or distribute electricity or natural gas. Strategic targets, such as energy-related facilities, may be at greater risk of future terrorist activities than other domestic targets. Inflation, disruption in global and domestic supply chains, and other economic conditions could negatively impact the Company's business in a manner that could adversely affect the Company's results of operations and financial condition. Hostile cyber intrusions, including those targeting information systems as well as electronic control systems used at the generating plants and for the related distribution systems, could severely disrupt business operations and result in loss of service to customers, as well as create significant expense to repair security breaches or system damage.

Furthermore, certain of the Company's power generation assets are located in active earthquake zones in California and Arizona, and certain project companies and suppliers conduct their operations in the same region or in other locations that are susceptible to natural disasters. In addition, California and some of the locations where certain suppliers are located, from time to time, have experienced shortages of water, electric power and natural gas. Catastrophic events, such as an earthquake, wildfire, drought, flood, pandemics (such as the COVID-19 pandemic) or localized extended outages of critical utilities or transportation systems, or any critical resource shortages, affecting the Company or its suppliers, could cause a significant interruption in the business, damage or destroy the Company's facilities or those of its suppliers or the manufacturing equipment or inventory of the Company's suppliers. The Company has a limited number of highly skilled employees for some of its operations and relies on certain independent contractors and other service providers. If a large proportion of the Company's employees in those critical positions, or independent contractors or other service providers to the Company or its customers were to be negatively impacted by a catastrophic event at the same time, the Company would rely upon its business continuity plans in an effort to continue operations at its facilities, but there is no certainty that such measures will be sufficient to mitigate the adverse impact to its operations that could result from shortages of highly skilled employees, independent contractors or service providers. Any such terrorist acts, environmental repercussions or disruptions or natural disasters could result in a significant decrease in revenues or significant reconstruction or remediation costs, beyond what could be recovered through insurance policies, which could have a material adverse effect on the business, financial condition, results of operations and cash flows.

The operation of the Company's businesses is subject to cyber-based security and integrity risk.

Numerous functions affecting the efficient operation of the Company's businesses depend on the secure and reliable storage, processing and communication of electronic data and the use of sophisticated computer hardware and software systems. The operation of the Company's generating assets relies on cyber-based technologies and has been the target of disruptive actions. In addition, our business is dependent upon the computer systems of third-party providers to process certain data necessary to conduct our business, including sensitive employee information, credit card transaction information and other sensitive data.

Potential disruptive actions could result from cyber-attack or cyber intrusion, including by computer hackers, foreign governments and cyber terrorists, or otherwise be compromised by unintentional events with respect to the Company or any of its contractors or customers. As a result, operations could be interrupted, property could be damaged and sensitive employee, customer or supplier information could be lost or stolen, causing the Company to incur significant losses of revenues, other substantial liabilities and damages, costs to replace or repair damaged equipment and damage to the Company's reputation. Our insurance may not fully protect us against such losses. In addition, the Company may experience increased capital and operating costs to implement increased security for its cyber systems and generating assets.

In addition, cyberattacks against us or others in our industry could result in additional regulations, which could lead to increased regulatory compliance costs, insurance coverage cost or capital expenditures. Any failure by us to comply with these additional regulations could result in significant penalties and liability to us. We cannot predict the potential impact to our business or the energy industry resulting from such additional regulations.

The Company relies on electric distribution and transmission facilities that it does not own or control and that are subject to transmission constraints within a number of the Company's regions. If these facilities fail to provide the Company with adequate transmission capacity, it may be restricted in its ability to deliver electric power to its customers and may either incur additional costs or forego revenues.

The Company depends on electric distribution and transmission facilities owned and operated by others to deliver the wholesale power it will sell from its electric generation assets to its customers. A failure or delay in the operation or development of these facilities or a significant increase in the cost of the development of such facilities could result in lost revenues. Such failures or delays could limit the amount of power the Company's operating facilities deliver or delay the completion of the Company's construction projects. Additionally, such failures or wholesale costs could have a material adverse effect on the business, financial condition and results of operations. If a region's power transmission infrastructure is inadequate, the Company's recovery of wholesale costs and profits may be limited. If restrictive transmission price regulation is imposed, the transmission companies may not have a sufficient incentive to invest in expansion of transmission infrastructure. The Company also cannot predict whether distribution or transmission facilities will be expanded in specific markets to accommodate competitive access to those markets. In addition, certain of the Company's operating facilities' generation of electricity may be curtailed without compensation due to transmission limitations or limitations on the electricity grid's ability to accommodate intermittent and other electricity generating sources, reducing the Company's revenues and impairing its ability to capitalize fully on a particular facility's generating potential. Such curtailments could have a material adverse effect on the business, financial condition, results of operations and cash flows. Furthermore, economic congestion on transmission networks in certain of the markets in which the Company operates may occur and the Company may be deemed responsible for congestion costs. If the Company were liable for such congestion costs, its financial results could be adversely affected.

The Company's costs, results of operations, financial condition and cash flows could be adversely impacted by the disruption of the fuel supplies necessary to generate power at its conventional power generation facilities.

Delivery of fossil fuels to fuel the Company's conventional generation facilities is dependent upon the infrastructure (including natural gas pipelines) available to serve each such generation facility as well as upon the continuing financial viability of contractual counterparties. As a result, the Company is subject to the risks of disruptions or curtailments in the production of power at these generation facilities if a counterparty fails to perform or if there is a disruption in the fuel delivery infrastructure.

The Company depends on key personnel and its ability to attract and retain additional skilled management and other personnel, the loss of any of which could have a material adverse effect on the Company's financial condition and results of operations.

The Company believes its current operations and future success depend largely on the continued services of key personnel that it employs. Although the Company currently has access to the resources of CEG, the loss of key personnel employed by the Company or CEG could have a material adverse effect on the Company's financial condition and results of operations.

The Company may potentially be adversely affected by emerging technologies that may over time impact capacity markets and the energy industry overall.

Research and development activities are ongoing in the Company's industry to provide alternative and more efficient technologies to produce power, including wind, photovoltaic (solar) cells, hydrogen, energy storage, and improvements in traditional technologies and equipment, such as more efficient gas turbines. Advances in these or other technologies could reduce the costs of power production to a level below what the Company has currently forecasted, which could adversely affect its cash flows, results of operations or competitive position.

Some emerging technologies, such as distributed renewable energy technologies, broad consumer adoption of electric vehicles and energy storage devices, could affect the price of energy. These emerging technologies may affect the financial viability of utility counterparties and could have significant impacts on market prices, which could ultimately have a material adverse effect on the Company's financial condition, results of operations and cash flows.

Risks Related to the Company's Relationships with GIP, TotalEnergies and CEG

GIP and TotalEnergies, through their equal ownership of CEG, the Company's controlling stockholder, exercise substantial influence over the Company. The Company is highly dependent on GIP, TotalEnergies and CEG.

CEG owns all of the Company's outstanding Class B and Class D common stock. The Company's outstanding Class B and Class D common stock is entitled to one vote per share and 1/100th of a vote per share, respectively. As a result of its ownership of the Class B and Class D common stock, CEG owns 54.91% of the combined voting power of the Company's common stock as of December 31, 2022. CEG is equally owned by GIP and TotalEnergies. As a result of this ownership, GIP and TotalEnergies have substantial influence on the Company's affairs and CEG's voting power will constitute a large percentage of any quorum of the Company's stockholders voting on any matter requiring the approval of the Company's stockholders. Such matters include the election of directors, the adoption of amendments to the Company's amended and restated certificate of incorporation and fourth amended and restated bylaws and approval of mergers or sale of all or substantially all of its assets. This concentration of ownership may also have the effect of delaying or preventing a change in control of the Company or discouraging others from making tender offers for the Company's shares. In addition, CEG has the right to elect all of the Company's directors. GIP and TotalEnergies, through CEG, may cause corporate actions to be taken that do not fully align with the interests of the Company's other stockholders (including holders of the Company's Class A and Class C common stock).

Furthermore, the Company depends on certain services provided by or under the direction of CEG under the CEG Master Services Agreement, including numerous processes related to the Company's internal control over financial reporting. CEG personnel and support staff that provide services to the Company under the CEG Master Services Agreement are not required to, and the Company does not expect that they will, have as their primary responsibility the management and administration of the Company or to act exclusively for the Company and the CEG Master Services Agreement does not require any specific individuals to be provided by CEG. Under the CEG Master Services Agreement, CEG has the discretion to determine which of its employees perform assignments required to be provided to the Company. Any failure to effectively manage the Company's processes related to internal controls over financial reporting, operations or to implement its strategy could have a material adverse effect on the business, financial condition, results of operations and cash flows. The CEG Master Services Agreement will continue in perpetuity, until terminated in accordance with its terms.

The Company also depends upon CEG and third parties for the provision of management, administration, O&M and certain other services at certain of the Company's facilities. Any failure by CEG or third parties to perform its requirements under these arrangements or the failure by the Company to identify and contract with replacement service providers, if required, could adversely affect the operation of the Company's facilities and have a material adverse effect on the business, financial condition, results of operations and cash flows.

CEG controls the Company and has the ability to designate a majority of the members of the Company's Board.

Due to CEG's approximate 54.91% combined voting power in the Company, the ability of other holders of the Company's Class A and Class C common stock to exercise control over the corporate governance of the Company is limited. GIP and TotalEnergies, through their equal ownership of CEG, have a substantial influence on the Company's affairs and CEG's voting power constitutes a large percentage of any quorum of the Company's stockholders voting on any matter requiring the approval of the Company's stockholders. It is possible that the interests of GIP, TotalEnergies and their respective affiliates may in certain circumstances differ from the interests of the Company or other holders of the Company's Class A and Class C common stock.

The Company may not be able to consummate future acquisitions from CEG.

The Company's ability to grow through acquisitions depends, in part, on CEG's ability to identify and present the Company with acquisition opportunities. Although CEG has agreed, pursuant to the CEG ROFO Agreement, to grant the Company a right of first offer with respect to certain power generation assets that CEG may elect to sell in the future, CEG is under no obligation to sell any such power generation assets or to accept any related offers from the Company. In addition, CEG has not agreed to commit any minimum level of dedicated resources for the pursuit of renewable power-related acquisitions. There are a number of factors which could materially and adversely impact the extent to which suitable acquisition opportunities are made available from CEG, including that the same professionals within CEG's organization that are involved in acquisitions that are suitable for the Company have responsibilities within CEG's broader asset management business, which may include sourcing acquisition opportunities for CEG. Limits on the availability of such individuals will likewise result in a limitation on the availability of acquisition opportunities for the Company. In making these determinations, CEG may be influenced by factors that result in a misalignment with the Company's interests or conflict of interest.

The Company may be unable to terminate the CEG Master Services Agreement, in certain circumstances.

The CEG Master Services Agreement provides that the Company may terminate the agreement upon 30 days prior written notice to CEG upon the occurrence of any of the following: (i) CEG defaults in the performance or observance of any material term, condition or covenant contained therein in a manner that results in material harm to the Company and the default continues unremedied for a period of 30 days after written notice thereof is given to CEG; (ii) CEG engages in any act of fraud, misappropriation of funds or embezzlement that results in material harm to the Company; (iii) CEG is grossly negligent in the performance of its duties under the agreement and such negligence results in material harm to the Company; or (iv) upon the happening of certain events relating to the bankruptcy or insolvency of CEG. Furthermore, if the Company requests an amendment to the scope of services provided by CEG under the CEG Master Services Agreement and is not able to agree with CEG as to a change to the service fee resulting from a change in the scope of services within 180 days of the request, the Company will be able to terminate the agreement upon 30 days prior notice to CEG. The Company will not be able to terminate the agreement for any other reason, including if CEG experiences a change of control, and the agreement continues in perpetuity, until terminated in accordance with its terms. If CEG's performance does not meet the expectations of investors, and the Company is unable to terminate the CEG Master Services Agreement, the market price of the Class A and Class C common stock could suffer.

If CEG terminates the CEG Master Services Agreement or defaults in the performance of its obligations under the agreement, the Company may be unable to contract with a substitute service provider on similar terms, or at all.

The Company relies on CEG to provide certain services under the CEG Master Services Agreement. The CEG Master Services Agreement provides that CEG may terminate the agreement upon 180 days prior written notice of termination to the Company if the Company defaults in the performance or observance of any material term, condition or covenant contained in the agreement in a manner that results in material harm and the default continues unremedied for a period of 30 days after written notice of the breach is given. If CEG terminates the Management Services Agreement or defaults in the performance of its obligations under the agreement, the Company may be unable to contract with CEG or a substitute service provider on similar terms or at all, and the costs of substituting service providers may be substantial. In addition, in light of CEG's familiarity with the Company's assets, a substitute service provider may not be able to provide the same level of service due to lack of pre-existing synergies.

The liability of CEG is limited under the Company's arrangements with it and the Company has agreed to indemnify CEG against claims that it may face in connection with such arrangements, which may lead CEG to assume greater risks when making decisions relating to the Company than it otherwise might if acting solely for its own account.

Under the CEG Master Services Agreement, CEG does not assume any responsibility other than to provide or arrange for the provision of the services described in the CEG Master Services Agreement in good faith. In addition, under the CEG Master Services Agreement, the liability of CEG and its affiliates is limited to the fullest extent permitted by law to conduct involving bad faith, fraud, willful misconduct or gross negligence or, in the case of a criminal matter, action that was known to have been unlawful. In addition, the Company has agreed to indemnify CEG to the fullest extent permitted by law from and against any claims, liabilities, losses, damages, costs or expenses incurred by an indemnified person or threatened in connection with the Company's operations, investments and activities or in respect of or arising from the CEG Master Services Agreement or the services provided by CEG, except to the extent that the claims, liabilities, losses, damages, costs or expenses are determined to have resulted from the conduct in respect of which such persons have liability as described above. These protections may result in CEG tolerating greater risks when making decisions than otherwise might be the case, including when determining whether to use leverage in connection with acquisitions. The indemnification arrangements to which CEG is a party may also give rise to legal claims for indemnification that are adverse to the Company and holders of its common stock.

Certain of the Company's PPAs and project-level financing arrangements include provisions that would permit the counterparty to terminate the contract or accelerate maturity in the event GIP, TotalEnergies or their respective affiliates cease to control or own, directly or indirectly, a majority of the voting power of the Company.

Certain of the Company's PPAs and project-level financing arrangements contain change in control provisions that provide the counterparty with a termination right or the ability to accelerate maturity in the event of a change of control of the Company without the counterparty's consent. These provisions are triggered in the event GIP, TotalEnergies or their respective affiliates cease to own, directly or indirectly, capital stock representing more than 50% of the voting power of the Company's capital stock outstanding on such date, or, in some cases, if GIP, TotalEnergies or their respective affiliates cease to be the majority owner, directly or indirectly, of the applicable project subsidiary. As a result, if GIP, TotalEnergies or their respective affiliates cease to control, or in some cases, own a majority of the voting power of the Company, the counterparties could terminate such contracts or accelerate the maturity of such financing arrangements. The termination of any of the Company's PPAs or the acceleration of the maturity of any of the Company's project-level financing could have a material adverse effect on the Company's business, financial condition, results of operations and cash flow.

The Company is a "controlled company", controlled by CEG, and as a result, is exempt from certain corporate governance requirements that are designed to provide protection to stockholders of companies that are not controlled companies.

As of December 31, 2022, CEG controls 54.91% of the Company's combined voting power and is able to elect all of the Company's board of directors. As a result, the Company is considered a "controlled company" for the purposes of the NYSE listing requirements. As a "controlled company," the Company is permitted to, and the Company may, opt out of the NYSE listing requirements that would require (i) a majority of the members of the Company's board of directors to be independent, (ii) that the Company establish a compensation committee and a nominating and governance committee, each comprised entirely of independent directors, or (iii) an annual performance evaluation of the nominating and governance and compensation committees. The NYSE listing requirements are intended to ensure that directors who meet the independence standards are free of any conflicting interest that could influence their actions as directors. While the Company has elected to have a Corporate Governance, Conflicts and Nominating Committee consisting entirely of independent directors and to conduct an annual performance evaluation of this committee, the majority of the members of the Company's board of directors are not considered independent and the Company's compensation committee is not comprised entirely of independent directors. Therefore, the Company's stockholders may not have the same protections afforded to stockholders of companies that are subject to all of the applicable NYSE listing requirements.

Risks Related to Regulation

The Company's business is subject to restrictions resulting from environmental, health and safety laws and regulations.

The Company is subject to various federal, state and local environmental and health and safety laws and regulations. In addition, the Company may be held primarily or jointly and severally liable for costs relating to the investigation and clean-up of any property where there has been a release or threatened release of a hazardous regulated material as well as other affected properties, regardless of whether the Company knew of or caused the release. In addition to these costs, which are typically not limited by law or regulation and could exceed an affected property's value, the Company could be liable for certain other costs, including governmental fines and injuries to persons, property or natural resources. Further, some environmental laws provide for the creation of a lien on a contaminated site in favor of the government as security for damages and any costs the government incurs in connection with such contamination and associated clean-up. Although the Company generally requires its operators to undertake to indemnify it for environmental liabilities they cause, the amount of such liabilities could exceed the financial ability of the operator to indemnify the Company. The presence of contamination or the failure to remediate contamination may adversely affect the Company's ability to operate the business.

Greenhouse gas (GHG) regulation could also increase the cost of electricity generated by fossil fuels, and such increases could reduce demand for the power the Company's conventional assets generate and market. Legislative and regulatory measures to address climate change and GHG emissions are in various phases of discussion or implementation. The EPA regulates GHG emissions from new and modified facilities that are potential major sources of criteria pollutants under the Clean Air Act's Prevention of Significant Deterioration and Title V programs and has adopted regulations that require, among other things, preconstruction and operating permits for certain large stationary sources and the monitoring and reporting of GHGs from certain onshore oil and natural gas production sources on an annual basis. The United States Environmental Protection Agency has proposed strict new methane emissions regulations for certain oil and gas facilities. The IRA establishes a charge on methane emissions above certain limits from the same facilities.

In addition, in 2015, the U.S., Canada and the U.K. participated in the United Nations Conference on Climate Change, which led to the creation of the Paris Agreement. The Paris Agreement, which was signed by the U.S. in April 2016, requires countries to review and "represent a progression" in their intended nationally determined contributions (which set GHG emission reduction goals) every five years beginning in 2020. In November 2020, the U.S. officially withdrew from the Paris Agreement in November 2020. However, on January 20, 2021, President Biden signed an "Acceptance on Behalf of the United States of America" that will allow the U.S. to rejoin the Paris Agreement. The newly signed acceptance, deposited with the United Nations on January 20, reverses the prior withdrawal. The U.S. officially rejoined the Paris Agreement on February 19, 2021.

The U.S. Congress, along with federal and state agencies, has also considered measures to reduce the emissions of GHGs. Legislation or regulation that restricts carbon emissions could increase the cost of environmental compliance for the Company's conventional assets by requiring the Company to install new equipment to reduce emissions from larger facilities and/or purchase emission allowances. Climate change and GHG legislation or regulation could also delay or otherwise negatively affect efforts to obtain and maintain permits and other regulatory approvals for the Company's conventional assets' existing and new facilities, impose additional monitoring and reporting requirements or adversely affect demand for the natural gas the Company gathers, transports and stores. Conversely, legislation or regulation that sets a price on or otherwise restricts carbon emissions could also benefit the Company by increasing demand for solar or wind energy sources. In addition, governmental, scientific and public concern over the threat of climate change arising from GHG emissions has resulted in increasing political risks in the U.S, including climate change related pledges made by the Biden Administration. Shortly after taking office in January 2021, President Biden issued a series of executive orders designed to address climate change and suspend, revise, or rescind, prior agency actions that are identified as conflicting with the Biden Administration's climate policies. Furthermore, as part of rejoining the Paris Agreement, President Biden announced that the United States would commit to a 50 to 52 percent reduction from 2005 levels of GHG emissions by 2030 and set the goal of reaching net-zero GHG emissions by 2050. Reentry into the Paris Agreement and President Biden's executive orders may result in the development of additional regulations or changes to existing regulations. The effect on the Company of any new legislative or regulatory measures will depend on the particular provisions that are ultimately adopted.

The electric generation business is subject to substantial governmental regulation and may be adversely affected by changes in laws or regulations, as well as liability under, or any future inability to comply with, existing or future regulations or other legal requirements.

The Company's electric generation business is subject to extensive U.S. federal, state and local laws and regulations. Compliance with the requirements under these various regulatory regimes may cause the Company to incur significant additional costs, and failure to comply with such requirements could result in the shutdown of the non-complying facility, the imposition of liens, fines, and/or civil or criminal liability. Public utilities under the FPA are required to obtain FERC acceptance of their rate schedules for wholesale sales of electric energy, capacity and ancillary services. Except for generating facilities located in Hawaii or in Texas within the footprint of ERCOT, all of the Company's generating companies are public utilities under the FPA with market-based rate authority unless exempt from FPA public utility rate regulation. FERC's orders that grant market-based rate authority to wholesale power sellers reserve the right to revoke or revise that authority if FERC subsequently determines that the seller can exercise market power in transmission or generation, create barriers to entry, or engage in abusive affiliate transactions. In addition, public utilities are subject to FERC reporting requirements that impose administrative burdens and that, if violated, can expose the company to criminal and civil penalties or other risks.

The Company's market-based sales are subject to certain rules prohibiting manipulative or deceptive conduct, and if any of the Company's generating companies with market-based rate authority are deemed to have violated those rules, they could be subject to potential disgorgement of profits associated with the violation, penalties, suspension or revocation of market-based rate authority. If such generating companies were to lose their market-based rate authority, such companies would be required to obtain FERC's acceptance of a cost-of-service rate schedule and could become subject to the significant accounting, record-keeping, and reporting requirements that are imposed on utilities with cost-based rate schedules. This could have a material adverse effect on the rates the Company is able to charge for power from its facilities.

All of the Company's generating assets are operating either as EWGs as defined under the PUHCA, or as QFs as defined under the PURPA, as amended, and therefore are exempt from certain regulation under the PUHCA and the FPA. If a facility fails to maintain its status as an EWG or a QF or there are legislative or regulatory changes revoking or limiting the exemptions to the PUHCA and/or the FPA, then the Company may be subject to significant accounting, record-keeping, access to books and records and reporting requirements, and failure to comply with such requirements could result in the imposition of penalties and additional compliance obligations.

Substantially all of the Company's generation assets are also subject to the reliability standards promulgated by the designated Electric Reliability Organization (currently the North American Electric Reliability Corporation, or NERC) and approved by FERC. If the Company fails to comply with the mandatory reliability standards, it could be subject to sanctions, including substantial monetary penalties and increased compliance obligations. The Company will also be affected by legislative and regulatory changes, as well as changes to market design, market rules, tariffs, cost allocations and bidding rules that occur in the existing regional markets operated by RTOs or ISOs, such as PJM. The RTOs/ISOs that oversee most of the wholesale power markets impose, and in the future may continue to impose, mitigation, including price limitations, offer caps, non-performance penalties and other mechanisms to address some of the volatility and the potential exercise of market power in these markets. These types of price limitations and other regulatory mechanisms may have a material adverse effect on the profitability of the Company's generation facilities acquired in the future that sell energy, capacity and ancillary products into the wholesale power markets. The regulatory environment for electric generation has undergone significant changes in the last several years due to state and federal policies affecting wholesale competition and the creation of incentives for the addition of large amounts of new renewable generation and, in some cases, transmission assets. These changes are ongoing, and the Company cannot predict the future design of the wholesale power markets or the ultimate effect that the changing regulatory environment will have on the Company's business. In addition, in some of these markets, interested parties have proposed to re-regulate the markets or require divestiture of electric generation assets by asset owners or operators to reduce their market share. Other proposals to re-regulate may be made and

The Company is subject to environmental laws and regulations that impose extensive and increasingly stringent requirements on its operations, as well as potentially substantial liabilities arising out of environmental contamination.

The Company's assets are subject to numerous and significant federal, state and local laws, including statutes, regulations, guidelines, policies, directives and other requirements governing or relating to, among other things: protection of wildlife, including threatened and endangered species; air emissions; discharges into water; water use; the storage, handling, use, transportation and distribution of dangerous goods and hazardous, residual and other regulated materials, such as chemicals; the prevention of releases of hazardous materials into the environment; the prevention, presence and remediation of hazardous materials in soil and groundwater, both on and offsite; land use and zoning matters; and workers' health and safety materies. The Company's facilities could experience incidents, malfunctions and other unplanned events that could result in spills or emissions in excess of permitted levels and result in personal injury, penalties and property damage. Any failure to comply with applicable environmental laws and regulations, including those relating to equipment failures, or obtain required governmental approvals and permits, may result in the assessment of administrative, civil or criminal penalties, imposition of investigatory or remedial activities and, in certain, less common circumstances, issuance of temporary or permanent injunctions, or construction or operation bans or delays. As such, the operation of the Company's facilities carries an inherent risk of environmental, health and safety liabilities (including potential civil actions, compliance or remediation orders, fines and other penalties), and may result in the assets being involved from time to time in administrative and judicial proceedings relating to such matters. The Company has implemented environmental, health and safety management programs designed to continually improve environmental, health and safety performance. Environmental laws and regulations have generally become more stringent over time. Significant costs may be incurred

The Company's business is subject to complex and evolving U.S. laws and regulations regarding privacy and data protection ("data protection laws"). Many of these laws and regulations are subject to change and uncertain interpretation, and could result in claims, increased cost of operations, or otherwise harm the Company's business.

The regulatory environment surrounding data privacy and protection is constantly evolving and can be subject to significant change. New data protection laws pose increasingly complex compliance challenges and potentially elevate the Company's costs. Complying with varying jurisdictional requirements could increase the costs and complexity of compliance, and violations of applicable data protection laws can result in significant penalties. Any failure, or perceived failure, by the Company to comply with applicable data protection laws could result in proceedings or actions against the Company by governmental entities or others, subject the Company to significant fines, penalties, judgments, and negative publicity, require the Company to change its business practices, increase the costs and complexity of compliance, and adversely affect the Company's business. As noted above, the Company is also subject to the possibility of cyberattacks, which themselves may result in a violation of these laws. Additionally, if the Company acquires a company that has violated or is not in compliance with applicable data protection laws, the Company may incur significant liabilities and penalties as a result.

Government regulations providing incentives for renewable power generation could change at any time and such changes may negatively impact the Company's growth strategy.

The Company's growth strategy depends in part on government policies that support renewable generation and energy storage and enhance the economic viability of owning renewable power generation assets. Renewable power generation assets currently benefit from various federal, state and local governmental incentives such as ITCs, PTCs, loan guarantee programs, RPS, programs and accelerated depreciation for tax purposes. These laws, regulations and policies have had a significant impact on the development of renewable power generation projects and they could be changed, reduced or eliminated at any time. These incentives make the development of renewable power generation projects more competitive by providing tax credits or grants and accelerated depreciation for a portion of the development costs, decreasing the costs and risks associated with developing such projects or creating demand for renewable power assets through RPS programs.

The elimination or loss of, or reduction in, such incentives could (i) decrease the attractiveness of renewable power generation projects to developers, including, but not limited to, CEG, which could reduce the Company's acquisition opportunities, (ii) reduce the Company's willingness to pursue or develop certain renewable power projects due to higher operating costs or decreased revenues under its PPAs, (iii) cause the market for future renewable energy PPAs to be smaller and the prices for future renewable energy PPAs to be lower and/or (iv) result in increased financing costs and difficulty in obtaining financing on acceptable terms.

Any of the foregoing could have a material adverse effect on the Company's business, financial condition, results of operations and ability to grow its business and make cash distributions.

Revenue earned by the Company's GenConn assets is established each year in a rate case; accordingly, the profitability of these assets is dependent on regulatory approval.

Revenues related to the GenConn assets are established each year by the Connecticut Public Utilities Regulatory Authority. While such regulatory oversight is generally premised on the recovery of prudently incurred costs and a reasonable rate of return on invested capital, the rates that the Company may charge, or the revenue that the Company may earn with respect to this capacity are subject to authorization of the applicable regulatory authorities. There can be no assurance that such regulatory authorities will consider all of the costs to have been prudently incurred or that the regulatory process by which rates or revenues are determined will always result in rates or revenues that achieve full recovery of costs or an adequate return on the Company's capital investments. While the Company's rates and revenues are generally established based on an analysis of costs incurred in a base year, the rates the Company is allowed to charge, and the revenues the Company is authorized to earn, may or may not match the costs at any given time. If the Company's costs are not adequately recovered through these regulatory processes, it could have a material adverse effect on the business, financial condition, results of operations and cash flows.

Risks Related to the Company's Common Stock

The Company may not be able to continue paying comparable or growing cash dividends to holders of its common stock in the future.

The amount of CAFD principally depends upon the amount of cash the Company generates from its operations, which will fluctuate from quarter to quarter based on, among other things:

- · the level and timing of capital expenditures the Company makes;
- the level of operating and general and administrative expenses, including reimbursements to CEG for services provided to the Company in accordance with the CEG Master Services
 Agreement;
- · variations in revenues generated by the business, due to seasonality, weather, unplanned plant outages, contractual pricing structures or otherwise;
- debt service requirements and other liabilities;
- the Company's ability to borrow funds and access capital markets:
- · restrictions contained in the Company's debt agreements (including project-level financing and, if applicable, corporate debt); and
- · other business risks affecting cash levels.

As a result of all these factors, the Company cannot guarantee that it will have sufficient cash generated from operations to pay a specific level of cash dividends to holders of its Class A or Class C common stock. Furthermore, holders of the Company's Class A or Class C common stock should be aware that the amount of CAFD depends primarily on operating cash flow, and is not solely a function of profitability, which can be affected by non-cash items.

The Company may incur other expenses or liabilities during a period that could significantly reduce or eliminate its CAFD and, in turn, impair its ability to pay dividends to holders of the Company's Class A or Class C common stock during the period. Because the Company is a holding company, its ability to pay dividends on the Company's Class A or Class C common stock is restricted and further limited by the ability of the Company's subsidiaries to make distributions to the Company, including restrictions under the terms of the agreements governing the Company's corporate debt and project-level financing. For example, as a result of the bankruptcy of PG&E, between early 2019 and mid-2020, certain of the Company's unconsolidated investments were unable to distribute project distributions to the Company. The project-level financing agreements generally prohibit distributions from the project entities prior to COD and thereafter prohibit distributions to the Company unless certain specific conditions are met, including the satisfaction of financial ratios. The Company's revolving credit facility also restricts the Company's ability to declare and pay dividends if an event of default has occurred and is continuing or if the payment of the dividend would result in an event of default.

Clearway Energy LLC's CAFD will likely fluctuate from quarter to quarter, in some cases significantly, due to seasonality. As a result, the Company may cause Clearway Energy LLC to reduce the amount of cash it distributes to its members in a particular quarter to establish reserves to fund distributions to its members in future periods for which the cash distributions the Company would otherwise receive from Clearway Energy LLC would be insufficient to fund its quarterly dividend. If the Company fails to cause Clearway Energy LLC to establish sufficient reserves, the Company may not be able to maintain its quarterly dividend with respect to a quarter adversely affected by seasonality.

Finally, dividends to holders of the Company's Class A or Class C common stock will be paid at the discretion of the Company's board of directors. The Company's board of directors may decrease the level, or entirely discontinue payment, of dividends.

The Company is a holding company and its only material asset is its interest in Clearway Energy LLC, and the Company is accordingly dependent upon distributions from Clearway Energy LLC and its subsidiaries to pay dividends and taxes and other expenses.

The Company is a holding company and has no material assets other than its ownership of membership interests in Clearway Energy LLC, a holding company that has no material assets other than its interest in Clearway Energy Operating LLC, whose sole material assets are the project companies. None of the Company, Clearway Energy LLC or Clearway Energy Operating LLC has any independent means of generating revenue. The Company intends to continue to cause Clearway Energy Operating LLC's subsidiaries to make distributions to Clearway Energy Operating LLC and, in turn, make distributions to Clearway Energy LLC, and, in turn, to make distributions to the Company in an amount sufficient to cover all applicable taxes payable and dividends, if any, declared by the Company. To the extent that the Company needs funds for a quarterly cash dividend to holders of the Company's Class A and Class C common stock or otherwise, and Clearway Energy LLC is restricted from making such distributions under applicable law or regulation or is otherwise unable to provide such funds (including as a result of Clearway Energy Operating LLC's operating subsidiaries being unable to make distributions), it could materially adversely affect the Company's liquidity and financial condition and limit the Company's operating subsidiaries being unable to make distributions).

Market interest rates may have an effect on the value of the Company's Class A and Class C common stock.

One of the factors that influences the price of shares of the Company's Class A and Class C common stock is the effective dividend yield of such shares (i.e., the yield as a percentage of the then market price of the Company's shares) relative to market interest rates. An increase in market interest rates may lead investors of shares of the Company's Class A and Class C common stock to expect a higher dividend yield and the Company's inability to increase its dividend as a result of an increase in borrowing costs, insufficient CAFD or otherwise, could result in selling pressure on, and a decrease in the market prices of the Company's Class A and Class C common stock as investors seek alternative investments with higher yield.

Market volatility and reports by securities or industry analysts may affect the price of the Company's Class A and Class C common stock.

The market price of the Company's Class A and Class C common stock may fluctuate significantly in response to a number of factors, most of which the Company cannot predict or control, including general market and economic conditions, disruptions, downgrades, credit events and perceived problems in the credit markets; actual or anticipated variations in its quarterly operating results or dividends; natural disasters, wildfires and other weather-related events; changes in the Company's investments or asset composition; write-downs or perceived credit or liquidity issues affecting the Company's assets; market perception of GIP, TotalEnergies or CEG, the Company's business and the Company's assets; the Company's level of indebtedness and/or adverse market reaction to any indebtedness that the Company may incur in the future; the Company's ability to raise capital on favorable terms or at all; loss of any major funding source; changes in market valuations of similar power generation companies; and speculation in the press or investment community regarding the Company, GIP, TotalEnergies or CEG.

Securities markets in general have experienced extreme volatility that has often been unrelated to the operating performance of particular companies. Any broad market fluctuations may adversely affect the trading price of the Company's Class A and Class C common stock.

Furthermore, any significant disruption to the Company's ability to access the capital markets, or a significant increase in interest rates, could make it difficult for the Company to successfully acquire attractive projects from third parties and may also limit the Company's ability to obtain debt or equity financing to complete such acquisitions. If the Company is unable to raise adequate proceeds when needed to fund such acquisitions, the ability to grow the Company's project portfolio may be limited, which could have a material adverse effect on the Company's ability to implement its growth strategy and, ultimately, its business, financial condition, results of operations and cash flows.

The trading market for the Company's Class A and Class C common stock is influenced by the research and reports that industry or securities analysts may publish about the Company, the Company's business, the Company's market or the Company's competitors. If any of the analysts who may cover the Company change their recommendation regarding the Company's Class A and/or Class C common stock adversely or provide more favorable relative recommendations about the Company's competitors, the price of the Company's Class A and/or Class C common stock could decline. If any analyst who covers the Company were to cease coverage of the Company or fail to regularly publish reports on the Company, the Company could lose visibility in the financial markets, which in turn could cause the stock price or trading volume of the Company's Class A and/or Class C common stock to decline.

Provisions of the Company's charter documents or Delaware law could delay or prevent an acquisition of the Company, even if the acquisition would be beneficial to holders of the Company's Class A and Class C common stock, and could make it more difficult to change management.

Provisions of the Company's amended and restated certificate of incorporation and fourth amended and restated bylaws may discourage, delay or prevent a merger, acquisition or other change in control that holders of the Company's Class A and Class C common stock may consider favorable, including transactions in which such stockholders might otherwise receive a premium for their shares. This is because these provisions may prevent or frustrate attempts by stockholders to replace or remove members of the Company's management. These provisions include:

- · a prohibition on stockholder action through written consent;
- a requirement that special meetings of stockholders be called upon a resolution approved by a majority of the Company's directors then in office;
- · advance notice requirements for stockholder proposals and nominations; and
- · the authority of the board of directors to issue preferred stock with such terms as the board of directors may determine.

Section 203 of the Delaware General Corporation Law prohibits a publicly held Delaware corporation from engaging in a business combination with an interested stockholder, generally a person that together with its affiliates owns or within the last three years has owned 15% of voting stock, for a period of three years after the date of the transaction in which the person became an interested stockholder, unless the business combination is approved in a prescribed manner. Additionally, the Company's restated certificate of incorporation prohibits any person and any of its associate or affiliate companies in the aggregate, public utility or holding company from acquiring, other than secondary market transactions, an amount of the Company's Class A or Class C common stock sufficient to result in a transfer of control without the prior written consent of the Company's board of directors. Any such change of control, in addition to prior approval from the Company's board of directors, would require prior authorization from FERC. Similar restrictions may apply to certain purchasers of the Company's securities which are holding companies regardless of whether the Company's securities are purchased in offerings by the Company or NRG, in open market transactions or otherwise. A purchaser of the Company's securities which is a holding company will need to determine whether a given purchase of the Company's securities may require prior FERC approval.

Investors may experience dilution of ownership interest due to the future issuance of additional shares of the Company's Class A or Class C common stock.

The Company is in a capital intensive business and may not have sufficient funds to finance the growth of the Company's business, future acquisitions or to support the Company's projected capital expenditures. As a result, the Company may require additional funds from further equity or debt financings, including tax equity financing transactions, sales under the ATM Program or sales of preferred shares or convertible debt to complete future acquisitions, expansions and capital expenditures and pay the general and administrative costs of the Company's business. In the future, the Company issue shares under its ATM Program and the Company's previously authorized and unissued securities, resulting in the dilution of the ownership interests of purchasers of the Company's Class A and Class C common stock. Under the Company's restated certificate of incorporation, the Company is authorized to issue 500,000,000 shares of Class B common stock, 1,000,000,000 shares of Class B common stock, 1,000,000,000 shares of Class B common stock and 10,000,000 shares of preferred stock with preferences and rights as determined by the Company's board of directors. The potential issuance of additional shares of common stock or preferred stock or convertible debt may create downward pressure on the trading price of the Company's Class A and Class C common stock.

Future sales of the Company's Class A or Class C common stock by CEG may cause the price of the Company's Class A or Class C common stock to fall.

The market price of the Company's Class A or Class C common stock could decline as a result of sales by CEG of such shares (issuable to CEG upon the exchange of some or all of its Clearway Energy LLC Class B or Class D units, respectively) in the market, or the perception that these sales could occur.

The market price of the Company's Class A or Class C common stock may also decline as a result of CEG disposing or transferring some or all of the Company's outstanding Class B or Class D common stock, which disposals or transfers would reduce CEG's ownership interest in, and voting control over, the Company. These sales might also make it more difficult for the Company to sell equity securities at a time and price that the Company deems appropriate. CEG and certain of its affiliates have certain demand and piggyback registration rights with respect to shares of the Company's Class A common stock issuable upon the exchange of Clearway Energy LLC's Class B units and/or Class C common stock issuable upon the exchange of Clearway Energy LLC's Class D units. The presence of additional shares of the Company's Class A and/or Class C common stock trading in the public market, as a result of the exercise of such registration rights, could have a material adverse effect on the market price of the Company's securities.

Risks Related to Taxation

The Company's future tax liability may be greater than expected if the Company does not generate NOLs sufficient to offset taxable income, if federal, state and local tax authorities challenge certain of the Company's tax positions and exemptions or if changes in federal, state and local tax laws occur.

The Company expects to (i) generate NOLs and carryforward prior year NOL balances to offset future taxable income and (ii) generate tax credits and carryforward prior year tax credits to offset future income tax liabilities. Based on the Company's current portfolio of assets, which include renewable assets that benefit from accelerated tax depreciation deductions and federal tax credits, and taking into account the taxable gain on the Thermal Disposition which closed May 1, 2022, the Company estimates it will not pay material federal income tax through 2027, but does expect to pay material state income tax across certain jurisdictions beginning in 2023.

While the Company expects its NOLs and tax credits will be available as a future benefit, in the event that they are not generated as expected, successfully challenged by the IRS or state and local jurisdictions (in a tax audit or otherwise) or subject to future limitations from a potential change in ownership, the Company's ability to realize these benefits may be limited. In addition, the Company's ability to realize state and local tax exemptions, including property or sales and use tax exemptions, is subject to various tax laws. If these exemptions are successfully challenged by state and local jurisdictions or if a change in tax law occurs, the Company's ability to realize these exemptions could be affected. A reduction in the Company's expected NOLs, a limitation on the Company's ability to use such losses or tax credits, and challenges by tax authorities to the Company's tax positions may result in a material increase in the Company's estimated future income, sales/use and property tax liability and may negatively impact the Company's liquidity and financial condition.

The Company's ability to use NOLs to offset future income may be limited.

The Company's ability to use NOLs could be substantially limited if the Company is unable to generate future taxable income or were to experience an "ownership change" as defined under Section 382 of the Code. In general, an "ownership change" would occur if the Company's "5-percent shareholders," as defined under Section 382 of the Code, collectively increased their ownership in the Company by more than 50 percentage points over a rolling three-year period. A corporation that experiences an ownership change will generally be subject to an annual limitation on the use of its pre-ownership change deferred tax assets equal to the equity value of the corporation immediately before the ownership change, multiplied by the long-term tax-exempt rate for the month in which the ownership change occurs. Future sales of any class of the Company's common stock by CEG, as well as future issuances by the Company, could contribute to a potential ownership change.

A valuation allowance may be required for the Company's deferred tax assets.

The Company's expected NOLs and tax credits will be reflected as a deferred tax asset as they are generated until utilized to offset income. Valuation allowances may need to be maintained for deferred tax assets that the Company estimates are more likely than not to be unrealizable, based on available evidence at the time the estimate is made. Valuation allowances related to deferred tax assets can be affected by changes to tax laws, statutory tax rates and future taxable income levels. In the event that the Company was to determine that it would not be able to realize all or a portion of the net deferred tax assets in the future, the Company would reduce such amounts through a charge to income tax expense in the period in which that determination was made, which could have a material adverse impact on the Company's financial condition and results of operations.

Distributions to holders of the Company's Class A and Class C common stock may be taxable.

The amount of distributions that will be treated as taxable for U.S. federal income tax purposes will depend on the amount of the Company's current and accumulated earnings and profits. It is difficult to predict whether the Company will generate earnings or profits as computed for federal income tax purposes in any given tax year. Generally, a corporation's earnings and profits are computed based upon taxable income, with certain specified adjustments. Distributions will constitute ordinary dividend income to the extent paid from the Company's current or accumulated earnings and profits. Distributions in excess of the Company's current and accumulated earnings and profits will constitute a nontaxable return of capital to the extent of a stockholder's basis in his or her Class A or Class C common stock. Distributions in excess of the Company's current and accumulated earnings and profits and in excess of a stockholder's basis will be treated as gain from the sale of the common stock.

For U.S. tax purposes, the Company's distributions to its stockholders in 2022 were classified as taxable dividends, while the 2021 distributions were classified as a nontaxable return of capital and reduction of a U.S. stockholder's tax basis, to the extent of a U.S. stockholder's tax basis in each of the Company's common shares, with any remaining amount being taxed as a capital gain. The Company anticipates that, largely due to the Thermal Disposition in 2022, it will be in a cumulative earnings and profits surplus position as of the end of 2022. As a result, a portion of any distributions made to holders of the Company's Class A and Class C Common stock in 2023 and beyond may be treated as taxable for U.S. federal income tax purposes. The portion of distributions that will be treated as taxable dividends will depend upon a number of factors, including but not limited to, the Company's overall performance and the gross amount of any distributions made to stockholders in 2023 and beyond.

Changes in tax laws or policies, including but not limited to changes in corporate income tax rates, as well as judgments and estimates used in the determination of tax-related asset and liability amounts, could materially adversely affect the Company's business, financial condition, results of operations and prospects.

The Company's provision for income taxes and reporting of tax-related assets and liabilities require significant judgments and the use of estimates. Amounts of tax-related assets and liabilities involve judgments and estimates of the timing and probability of recognition of income, deductions and tax credits, including, but not limited to, estimates for potential adverse outcomes regarding tax positions that have been taken and the ability to utilize tax benefit carryforwards, such as NOL and tax credit carryforwards. Actual income taxes could vary significantly from estimated amounts due to the future impacts of, among other things, changes in tax laws, guidance or policies, including changes in corporate income tax rates, the financial conditions and results of operations of the Company, and the resolution of audit issues raised by taxing authorities. These factors, including the ultimate resolution of income tax matters, may result in material adjustments to tax-related assets and liabilities, which could materially adversely affect the Company's business, financial condition, results of operations and prospects.

The recently enacted IRA contains a number of revisions to the Internal Revenue Code, including (i) a 15% corporate minimum income tax for certain taxpayers, (ii) a 1% excise tax on corporate stock repurchases in tax years beginning after December 31, 2022 and (iii) business tax credits and incentives for the development of clean energy projects and the production of clean energy. In order to qualify for the full amount of business tax credits and incentives for clean energy projects whose construction begins on or after January 30, 2023, certain wage and apprenticeship requirements must be met, the details of which have been released only in part with additional details expected in future guidance. The Company continues to analyze the potential impact of the IRA and monitor guidance to be issued by the United States Department of the Treasury.

CAUTIONARY STATEMENT REGARDING FORWARD-LOOKING INFORMATION

This Annual Report on Form 10-K of Clearway Energy, Inc., together with its consolidated subsidiaries, or the Company, includes forward-looking statements within the meaning of Section 27A of the Securities Act of 1933, as amended, or the Securities Act, and Section 21E of the Securities Exchange Act of 1934, as amended, or the Exchange Act. The words "believes," "projects," "anticipates," "plans," "expects," "intends," "estimates" and similar expressions are intended to identify forward-looking statements. These forward-looking statements involve known and unknown risks, uncertainties and other factors that may cause the Company's actual results, performance and achievements, or industry results, to be materially different from any future results, performance or achievements expressed or implied by such forward-looking statements. These factors, risks and uncertainties include the factors described under Item 1A — Risk Factors and the following:

- · The Company's ability to maintain and grow its quarterly dividend;
- Potential risks related to the Company's relationships with GIP, TotalEnergies and CEG;
- · The Company's ability to successfully identify, evaluate and consummate acquisitions from, and dispositions to, third parties;
- · The Company's ability to acquire assets from CEG;
- The Company's ability to borrow additional funds and access capital markets, as well as the Company's substantial indebtedness and the possibility that the Company may incur additional indebtedness going forward;
- Changes in law, including judicial decisions;
- Hazards customary to the power production industry and power generation operations such as fuel and electricity price volatility, unusual weather conditions (including wind and solar conditions), catastrophic weather-related or other damage to facilities, unscheduled generation outages, maintenance or repairs, unanticipated changes to fuel supply costs or availability due to higher demand, shortages, transportation problems or other developments, environmental incidents, or electric transmission or gas pipeline system constraints and the possibility that the Company may not have adequate insurance to cover losses as a result of such hazards;
- The Company's ability to operate its businesses efficiently, manage maintenance capital expenditures and costs effectively, and generate earnings and cash flows from its asset-based businesses in relation to its debt and other obligations;
- · The willingness and ability of counterparties to the Company's offtake agreements to fulfill their obligations under such agreements;
- The Company's ability to enter into contracts to sell power and procure fuel on acceptable terms and prices as current offtake agreements expire;
- · Government regulation, including compliance with regulatory requirements and changes in market rules, rates, tariffs and environmental laws;
- Operating and financial restrictions placed on the Company that are contained in the project-level debt facilities and other agreements of certain subsidiaries and project-level subsidiaries generally, in the Clearway Energy Operating LLC amended and restated revolving credit facility and in the indentures governing the Senior Notes; and
- Cyber terrorism and inadequate cybersecurity, or the occurrence of a catastrophic loss and the possibility that the Company may not have adequate insurance to cover losses resulting from such hazards or the inability of the Company's insurers to provide coverage.

Forward-looking statements speak only as of the date they were made, and the Company undertakes no obligation to publicly update or revise any forward-looking statements, whether as a result of new information, future events or otherwise. The foregoing review of factors that could cause the Company's actual results to differ materially from those contemplated in any forward-looking statements included in this Annual Report on Form 10-K should not be construed as exhaustive.

Item 1B — Unresolved Staff Comments

None.

Item 2 — Properties

Listed below are descriptions of the Company's interests in facilities, operations and/or projects owned or leased as of December 31, 2022.

Listed below are descript			acity	r .j		, , , , ,		
							PPA Terr	ns
Assets	Location	Rated MW	Net MW(a)	Ownership	Fuel	COD	Counterparty	Expiration
Conventional					-			
Carlsbad	Carlsbad, CA	527	527	100 %	Natural Gas	December 2018	San Diego Gas & Electric	2038
El Segundo	El Segundo, CA	550	550	100 %	Natural Gas	August 2013	SCE	2023 - 2026
GenConn Devon	Milford, CT	190	95	50 %	Natural Gas/Oil	June 2010	Connecticut Light & Power	2040
GenConn Middletown	Middletown, CT	190	95	50 %	Natural Gas/Oil	June 2011	Connecticut Light & Power	2041
Marsh Landing	Antioch, CA	720	720	100 %	Natural Gas	May 2013	Various	2023 - 2030
Walnut Creek	City of Industry, CA	485	485	100 %	Natural Gas	May 2013	SCE	2023 - 2026
Total Conventional		2,662	2,472					
Utility Scale Solar								
Agua Caliente	Dateland, AZ	290	148	51 %	Solar	June 2014	PG&E	2039
Alpine	Lancaster, CA	66	66	100 %	Solar	January 2013	PG&E	2033
Avenal	Avenal, CA	45	23	50 %	Solar	August 2011	PG&E	2031
Avra Valley	Pima County, AZ	27	27	100 %	Solar	December 2012	Tucson Electric Power	2032
Blythe	Blythe, CA	21	21	100 %	Solar	December 2009	SCE	2029
Borrego	Borrego Springs, CA	26	26	100 %	Solar	February 2013	San Diego Gas and Electric	2038
Buckthorn Solar (b)	Fort Stockton, TX	150	150	100 %	Solar	July 2018	City of Georgetown, TX	2043
CVSR	San Luis Obispo, CA	250	250	100 %	Solar	October 2013	PG&E	2038
Desert Sunlight 250	Desert Center, CA	250	63	25 %	Solar	December 2014	SCE	2034
Desert Sunlight 300	Desert Center, CA	300	75	25 %	Solar	December 2014	PG&E	2039
Kansas South	Lemoore, CA	20	20	100 %	Solar	June 2013	PG&E	2033
Mililani I (b) (c)	Honolulu, HI	39	20	50 %	Solar	July 2022	Hawaiian Electric Company	2042
Oahu Solar Projects (b)	Oahu, HI	61	61	100 %	Solar	September 2019	Hawaiian Electric Company	2041
Roadrunner	Santa Teresa, NM	20	20	100 %	Solar	August 2011	El Paso Electric	2031
Rosamond Central (b)	Rosamond, CA	192	96	50 %	Solar	December 2020	Various	2035 - 2047
TA High Desert	Lancaster, CA	20	20	100 %	Solar	March 2013	SCE	2033
Utah Solar Portfolio	Various	530	530	100 %	Solar	July - September 2016	PacifiCorp	2036
Total Utility Scale Solar (d)		2,307	1,616					
Distributed Solar								
-						September 2015 - March		
DGPV Fund Projects (b)	Various	286	286	100 %		2019	Various	2030 - 2044
Solar Power Partners (SPP) Projects	Various	25	25	100 %	Solar	June 2008 - June 2012	Various	2026 - 2037
Other DG Projects	Various	21	21	100 %	Solar	December 2010 - October 2015	Various	2023 - 2039
Total Distributed Solar (d)		332	332					
Wind								
Alta I	Tehachapi, CA	150	150	100 %	Wind	December 2010	SCE	2035
Alta II	Tehachapi, CA	150	150	100 %	Wind	December 2010	SCE	2035
Alta III	Tehachapi, CA	150	150	100 %	Wind	February 2011	SCE	2035
Alta IV	Tehachapi, CA	102	102	100 %	Wind	March 2011	SCE	2035
Alta V	Tehachapi, CA	168	168	100 %	Wind	April 2011	SCE	2035

		Cap	acity					
							PPA Terms	
Assets	Location	Rated MW	Net MW(a)	Ownership	Fuel	COD	Counterparty	Expiration
Alta X (b)	Tehachapi, CA	137	137	100 %	Wind	February 2014	SCE	2038
Alta XI (b)	Tehachapi, CA	90	90	100 %	Wind	February 2014	SCE	2038
Black Rock (b)	Mineral and Grant Counties, WV	115	58	50 %	Wind	December 2021	Toyota and AEP Western Farmers Electric Co-	2036
Buffalo Bear	Buffalo, OK	19	19	100 %	Wind	December 2008	operative	2033
Capistrano Wind Portfolio	Various	413	413	100 %	Wind	2008-2012	Various	2030 - 2033
Elbow Creek (b)	Howard County, TX	122	122	100 %	Wind	December 2008	Various	2029
Elkhorn Ridge	Bloomfield, NE	81	54	66.7 %	Wind	March 2009	Nebraska Public Power District	2029
Forward	Berlin, PA	29	29	100 %	Wind	April 2008	Constellation NewEnergy, Inc.	2025
Goat Wind	Sterling City, TX	150	150	100 %	Wind	April 2008/June 2009	Dow Pipeline Company	2025
Langford (b)	Christoval, TX	160	160	100 %	Wind	December 2009/November 2020	Goldman Sachs	2033
Laredo Ridge	Petersburg, NE	81	81	100 %	Wind	February 2011	Nebraska Public Power District	2031
Lookout	Berlin, PA	38	38	100 %	Wind	October 2008	Southern Maryland Electric Cooperative	2030
Mesquite Sky (b)	Callahan County, TX	340	170	50 %	Wind	December 2021	Various	2033 - 2036
Mesquite Star (b)	Fisher County, TX	419	210	50 %	Wind	May 2020	Various	2032 - 2035
Mt. Storm	Grant County, WV	264	264	100 %	Wind	October 2008	Citigroup	2031
Ocotillo	Forsan, TX	55	55	100 %	Wind	November 2008	N/A	
Odin	Mountain Lake, MN	21	21	100 %	Wind	June 2008	Missouri River Energy Services	2028
Pinnacle (b)	Keyser, WV	54	54	100 %	Wind	December 2011/December 2021	Maryland Department of General Services and University System of Maryland	2031
Rattlesnake (b) (e)	Ritzville, WA	160	160	100 %	Wind	December 2020	Avista Corporation	2040
San Juan Mesa	Elida, NM	120	90	75 %	Wind	December 2005	Southwestern Public Service Company	2025
Sleeping Bear	Woodward, OK	95	95	100 %	Wind	October 2007	Public Service Company of Oklahoma	2032
South Trent	Sweetwater, TX	101	101	100 %	Wind	January 2009	AEP Energy Partners	2029
Spanish Fork	Spanish Fork, UT	19	19	100 %	Wind	July 2008	PacifiCorp	2028
Spring Canyon II (b)	Logan County, CO	34	31	90.1 %	Wind	October 2014	Platte River Power Authority	2039
Spring Canyon III (b)	Logan County, CO	29	26	90.1 %	Wind	December 2014	Platte River Power Authority	2039
Taloga	Putnam, OK	130	130	100 %	Wind	July 2011	Oklahoma Gas & Electric	2031
Wildorado (b)	Vega, TX	161	161	100 %	Wind	April 2007	Southwestern Public Service Company	2027
Total Wind (d)		4,157	3,658					

⁽a) Net capacity represents the maximum, or rated, generating capacity of the facility multiplied by the Company's percentage ownership in the facility as of December 31, 2022.

8,078

9,458

Total Clearway Energy, Inc.

⁽b) Projects are part of tax equity arrangements, as further described in Item 15 — Note 2, Summary of Significant Accounting Policies.

⁽c) Includes storage capacity that matches the facility's rated generating capacity.

⁽d) Typical average capacity factors are 25% for solar facilities and 25-45% for wind facilities. For the year ended December 31, 2022, the Company's solar and wind facilities had weighted-average capacity factors of 28% and 30%, respectively.

⁽e) Rattlesnake has a deliverable capacity of 144 MW.

Item 3 — Legal Proceedings

See Item 15 — Note 16, Commitments and Contingencies, to the Consolidated Financial Statements for discussion of the material legal proceedings to which the Company is a party or of which any of its properties is subject.

Item 4 — Mine Safety Disclosures

Not applicable.

PART II

Item 5 — Market for Registrant's Common Equity, Related Stockholder Matters and Issuer Purchases of Equity Securities

Market Information, Equity Holders and Dividends

The Company's Class A common stock and Class C common stock are listed on the New York Stock Exchange and trade under the ticker symbols "CWEN.A" and "CWEN," respectively. The Company's Class B common stock and Class D common stock are not publicly traded.

As of January 31, 2023, there were two holders of record of the Class A common stock, one holder of record of the Class B common stock, three holders of record of the Class C common stock and one holder of record of the Class D common stock.

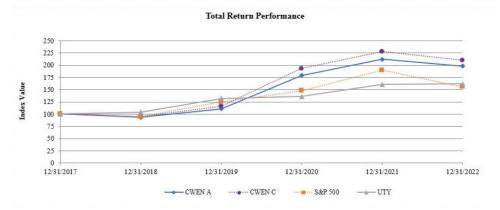
On February 15, 2023, the Company declared a quarterly dividend on its Class A and Class C common stock of \$0.3745 per share payable on March 15, 2023, to stockholders of record as of March 1, 2023.

The Company's Class A and Class C common stock dividends are subject to available capital, market conditions, and compliance with associated laws and regulations. The Company expects that, based on current circumstances, comparable cash dividends will continue to be paid in the foreseeable future.

Stock Performance Graph

The performance graph below compares the Company's cumulative total stockholder return on the Company's Class A common stock and Class C common stock from December 31, 2017 through December 31, 2022, with the cumulative total return of the Standard & Poor's 500 Composite Stock Price Index, or S&P 500, and the Philadelphia Utility Sector Index, or UTY.

The performance graph shown below is being furnished and compares each period assuming that \$100 was invested on December 31, 2017 in each of the Class A common stock of the Company, the Class C common stock of the Company, the stocks included in the S&P 500 and the stocks included in the UTY, and that all dividends were reinvested.



	December 31, 2017	December 31, 2018	December 31, 2019	December 31, 2020	December 31, 2021	December 31, 2022
Clearway Energy, Inc. Class A common stock	\$ 100.00	\$ 93.26	\$ 110.82	\$ 179.18	\$ 212.57	\$ 198.47
Clearway Energy, Inc. Class C common stock	100.00	95.36	115.75	193.34	227.82	209.85
S&P 500	100.00	94.82	124.68	147.62	190.00	155.59
UTY	100.00	104.39	132.38	135.98	160.79	161.83

Item 7 — Management's Discussion and Analysis of Financial Condition and the Results of Operations

As you read this discussion and analysis, refer to the Company's Consolidated Statements of Income to this Form 10-K. Also refer to Item 1 — *Business* and Item 1A — *Risk Factors*, which include detailed discussions of various items impacting the Company's business, results of operations and financial condition. Discussions of the year ended December 31, 2020 that are not included in this Annual Report on Form 10-K and year-to-year comparisons of the year ended December 31, 2021 and the year ended December 31, 2020 can be found in "Management's Discussion and Analysis of Financial Condition and the Results of Operations" in Part II, Item 7 of the Company's Annual Report on Form 10-K for the year ended December 31, 2021.

The discussion and analysis below has been organized as follows:

- · Executive Summary, including a description of the business and significant events that are important to understanding the results of operations and financial condition;
- · Results of operations, including an explanation of significant differences between the periods in the specific line items of the consolidated statements of income;
- · Financial condition addressing liquidity position, sources and uses of cash, capital resources and requirements, commitments and off-balance sheet arrangements;
- · Known trends that may affect the Company's results of operations and financial condition in the future; and
- Critical accounting policies which are most important to both the portrayal of the Company's financial condition and results of operations, and which require management's most difficult, subjective or complex judgment.

Executive Summary

Introduction and Overview

Clearway Energy, Inc., together with its consolidated subsidiaries, or the Company, is a publicly-traded energy infrastructure investor with a focus on investments in clean energy and owner of modern, sustainable and long-term contracted assets across North America. The Company is sponsored by GIP and TotalEnergies through the portfolio company, Clearway Energy Group LLC, or CEG, which became equally owned by GIP and TotalEnergies as of September 12, 2022, when TotalEnergies acquired, through its investment in an intermediate holding company, 50% of GIP's interest in CEG. GIP is an independent infrastructure fund manager that makes equity and debt investments in infrastructure assets and businesses. TotalEnergies is a global multi-energy company.

The Company is one of the largest renewable energy owners in the U.S. with over 5,500 net MW of installed wind and solar generation projects. The Company's over 8,000 net MW of assets also includes approximately 2,500 net MW of environmentally-sound, highly efficient natural gas-fired generation facilities. Through this environmentally-sound, diversified and primarily contracted portfolio, the Company endeavors to provide its investors with stable and growing dividend income. The majority of the Company's revenues are derived from long-term contractual arrangements for the output or capacity from these assets. The weighted average remaining contract duration of these offtake agreements was approximately 11 years as of December 31, 2022 based on CAFD.

Significant Events

Thermal Disposition

• On May 1, 2022, the Company completed the sale of 100% of its interests in the Thermal Business to KKR for net proceeds of approximately \$1.46 billion, inclusive of working capital adjustments, which excludes approximately \$18 million in transaction expenses that were incurred in connection with the disposition. The transaction resulted in a gain on sale of business of approximately \$1.29 billion, which is net of the \$18 million in transaction expenses referenced above. See Item 15 — Note 3, Acquisitions and Dispositions, for further discussion.

Capistrano Wind Portfolio Acquisition

On August 22, 2022, the Company acquired the Capistrano Wind Portfolio, which consists of five wind projects located in Nebraska, Texas and Wyoming with a combined capacity of 413 MW, from Capistrano Wind Partners LLC, an indirect subsidiary of CEG, for total net consideration of approximately \$239 million. See Item 15 — Note 3, Acquisitions and Dispositions, for further discussion.

Drop Down Transactions

- On February 17, 2023, the Company, through a partnership with a third-party investor, acquired an interest in Daggett TargetCo LLC from Clearway Renew LLC, a subsidiary of CEG, for cash consideration of \$21 million. The third-party investor also contributed cash consideration of \$129 million, which was utilized to acquire their portion of the acquired entity. Daggett TargetCo LLC is the primary beneficiary and consolidates its interests in a tax equity fund, Daggett TE Holdco LLC, the owner of the Daggett 3 solar project, a 300 MW solar project with matching storage capacity that is currently under construction and located in San Bernardino, California. See Item 15 Note 3, Acquisitions and Dispositions, for further discussion.
- On December 23, 2022, the Company, through an indirect subsidiary, entered into an agreement with CEG to acquire the Class A membership interests in a partnership formed to hold the interests in the Victory Pass and Arica solar and energy storage projects, which are both located in Riverside, California, upon the projects reaching certain milestones for a total purchase price of approximately \$228 million in cash, subject to customary working capital adjustments. Victory Pass is a 200 MW solar facility and Arica is a 263 MW solar facility, each with an energy storage system. Upon the closing of the transaction, which is expected in the second half of 2023, the Company will own 40% of the partnership holding interests in Victory Pass and Arica, which are anticipated to be held in a tax equity fund with another third-party investor.
- On October 3, 2022, the Company, through a partnership with a third-party investor, acquired Waiawa BL Borrower Holdco LLC, the indirect owner, through its ownership interests in and consolidation of a tax equity fund, of the Waiawa solar project, a 36 MW solar project with matching storage capacity located in Honolulu, Hawaii, from Clearway Renew LLC for cash consideration of \$20 million. The third-party investor also contributed cash consideration of \$12 million, which was utilized to acquire their portion of the acquired entity. See Item 15 Note 3, Acquisitions and Dispositions, for further discussion.

- On March 25, 2022, the Company, through a partnership with a third-party investor, acquired Mililani BL Borrower Holdco LLC, the indirect owner, through its ownership interests in and consolidation of a tax equity fund, of the Mililani I solar project, a 39 MW solar project with matching storage capacity located in Honolulu, Hawaii, from Clearway Renew LLC for cash consideration of \$22 million. The third-party investor also contributed cash consideration of \$14 million, which was utilized to acquire their portion of the acquired entity. See Item 15 Note 3, Acquisitions and Dispositions, for further discussion.
- In February 2022, in connection with 2021 Black Rock Drop Down, the Company paid an additional \$23 million to Clearway Renew LLC as final funding after all remaining turbines of the project became operational. Concurrent with the final funding, the \$59 million that was contributed in 2021 by third-party investors was released to Clearway Renew LLC. See Item 15 Note 3, Acquisitions and Dispositions, for further discussion.

Resource Adequacy Agreements

- In August 2022, the Company contracted with SCE to sell 100% of El Segundo's available capacity commencing in August 2023 and ending in August 2026.
- In July 2022, the Company contracted with several load serving entities to sell the remaining 20% of Marsh Landing's available capacity commencing in May 2023. The agreements are for approximately three and a half years. Marsh Landing's capacity is now 100% contracted for a weighted average contract tenor of approximately four years commencing in May 2023.

Corporate Financing Activities

• On May 3, 2022, the Company repaid (i) \$305 million in outstanding borrowings under the revolving credit facility and (ii) \$335 million in outstanding borrowings under the Bridge Loan Agreement utilizing proceeds received from the Thermal Disposition. See Item 15 — Note 10, Long-term Debt, for further discussion.

Project-level Financing Activities

- In connection with the Capistrano Wind Portfolio acquisition and the 2022 Drop Downs of Waiawa and Mililani I, the Company assumed non-recourse project-level debt. See Item 15 Note 10, Long-term Debt, for further discussion of the non-recourse project-level debt associated with each project.
- On December 15, 2022, the Company repaid the outstanding project-level debt of El Segundo Energy Center in the amount of approximately \$130 million, utilizing cash on hand. The
 project-level debt had an original maturity of August 2023.
- On March 16, 2022, the Company entered into a financing agreement which included the issuance of a \$190 million term loan as well as \$35 million in letters of credit, supported by the Company's interests in the Elkhorn Ridge, Laredo Ridge, San Juan Mesa and Taloga wind projects. The proceeds from the term loan were used to pay off the existing debt in the amount of \$186 million related to Laredo Ridge, Tapestry Wind LLC and Viento Funding II, LLC and to pay related financing costs. See Item 15 Note 10, Long-term Debt, for further discussion.

Environmental Matters and Regulatory Matters

Details of environmental matters and regulatory matters are presented in Item 1 — Business, Regulatory Matters and Item 1A — Risk Factors. Details of some of this information relate to costs that may impact the Company's financial results.

Consolidated Results of Operations

The following table provides selected financial information:

		Year ended December 31,			
(In millions)		2022 2021		2020	
Operating Revenues					
Energy and capacity revenues	\$	1,465	\$ 1,425	\$ 1,234	
Other revenues		82	92	53	
Contract amortization		(175)	(144)	(88)	
Mark-to-market for economic hedges		(182)	(87)	_	
Total operating revenues		1,190	1,286	1,199	
Operating Costs and Expenses					
Cost of fuels		29	75	73	
Operations and maintenance		295	279	219	
Other costs of operations		111	97	74	
Depreciation, amortization and accretion		512	509	428	
Impairment losses		16	6	24	
General and administrative		40	40	34	
Transaction and integration costs		7	7	9	
Development costs		2	6	5	
Total operating costs and expenses		1,012	1,019	866	
Gain on sale of business		1,292			
Operating Income		1,470	267	333	
Other Income (Expense)					
Equity in earnings of unconsolidated affiliates		29	32	7	
Impairment loss on investment		_	_	(8)	
Gain on sale of unconsolidated affiliate		_	_	49	
Other income, net		17	3	4	
Loss on debt extinguishment		(2)	(53)	(24)	
Derivative interest income		100	53	(38)	
Other interest expense		(332)	(365)	(377)	
Total other expense, net		(188)	(330)	(387)	
Income (Loss) Before Income Taxes		1,282	(63)	(54)	
Income tax expense		222	12	8	
Net Income (Loss)		1,060	(75)	(62)	
Less: Net Income (loss) attributable to noncontrolling interests and redeemable interests		478	(126)	(87)	
Net Income Attributable to Clearway Energy, Inc.	\$	582	\$ 51	\$ 25	
	<u> </u>		Year ended December 3	<u> </u>	
Business metrics:		2022	2021	2020	
Solar MWh generated/sold (in thousands) (a)		4,991	3,585	1,894	

Wind MWh generated/sold (in thousands) (a)

Thermal MWt sold (in thousands) (b)

Renewables MWh generated/sold (in thousands) (a)

Thermal MWh sold (in thousands) (b)
Conventional MWh generated (in thousands) (a)(c)
Conventional equivalent availability factor

9,343

14,334

835

19

92.2 %

1,236

7,728

11,313

2,035

1,108

59

94.7 %

5,566

7,460

68

94.9 %

1,927

1,475

⁽a) Volumes do not include the MWh generated/sold by the Company's equity method investments.
(b) On May 1, 2022, the Company completed the sale of 100% of its interests in the Thermal Business to KKR.
(c) Volumes generated are not sold as the Conventional facilities sell capacity rather than energy.

Management's discussion of the results of operations for the years ended December 31, 2022 and 2021

Operating Revenues

Operating revenues decreased by \$96 million for the year ended December 31, 2022, compared to the same period in 2021, due to a combination of the drivers summarized in the table below:

		(In millions)
Renewables Segment	Increase for solar acquisitions due to the 2021 acquisitions of the Utah Solar Portfolio and Agua Caliente and the 2022 acquisition of Mililani I, slightly offset by the 2022 disposition of Kawailoa.	88
	Increase for wind acquisitions due to the 2021 acquisitions of Mt. Storm, Mesquite Sky and Black Rock and the 2022 acquisition of the Capistrano Wind Portfolio, along with the 2021 repowering of the Pinnacle wind project.	48
	Favorable impact from the loss in February 2021 related to net settlements of obligations for wind facilities that were unable to produce the required output during extreme weather conditions in Texas.	50
	Increase primarily driven by higher average realized prices at the wind facilities.	4
	Decrease primarily driven by lower wind generation.	(7)
Thermal Segment	Decrease primarily driven by the sale of the Thermal Business on May 1, 2022.	(130)
Conventional Segment	Decrease primarily driven by forced outages at the El Segundo and Walnut Creek facilities in 2022, resulting in lower capacity revenue.	(23)
Mark-to-market economic hedges	Increase in unrealized losses due to changes in the fair value of commodity contracts, primarily driven by the acquisition of Mesquite Sky in 2021 and mark-to-market losses of the Langford commodity contract, which previously qualified for the NPNS exception.	(76)
	Increase in unrealized losses due to increases in forward power prices in the ERCOT and PJM markets.	(19)
Contract amortization	Increase primarily driven by amortization of the intangible assets for PPAs related to the 2021 acquisitions of Agua Caliente and the Utah Solar Portfolio and the 2022 acquisition of the Capistrano Wind Portfolio.	(31)
	<u>s</u>	(96)

Cost of Fuels

Cost of fuels decreased by \$46 million during the year ended December 31, 2022, compared to the same period in 2021, primarily due to the sale of the Thermal Business on May 1, 2022, as further described in Item 15 — Note 3, Acquisitions and Dispositions.

Operations and Maintenance Expense

Operations and maintenance expense increased by \$16 million during the year ended December 31, 2022, compared to the same period in 2021, due to a combination of the drivers summarized in the table below:

		(In millions)
Renewables Segment	Increase for wind acquisitions due to the 2021 acquisitions of Mt Storm, Mesquite Sky and Black Rock and the 2022 acquisition of the Capistrano Wind Portfolio.	30
	Increase for solar acquisitions due to the 2021 acquisition of the Utah Solar Portfolio and the 2022 acquisition of Mililani I.	14
	Increase primarily driven by timing of maintenance activities, as well as increasing material costs largely at the solar and wind facilities.	6
Conventional Segment	Increase due to the forced outages at El Segundo and Walnut Creek primarily in the third quarter of 2022.	5
Thermal Segment	Decrease primarily driven by the sale of the Thermal Business on May 1, 2022.	(39)
	8	16

Other Costs of Operations Expense

Other costs of operations expense, which primarily consists of insurance and property taxes, increased by \$14 million during the year ended December 31, 2022, compared to the same period in 2021, primarily due an increase in property taxes due to the acquisitions of the Utah Solar Portfolio, Mesquite Sky and Black Rock in 2021 and the acquisition of the Capistrano Wind Portfolio in 2022, as well as an increase in property taxes at certain wind projects.

Impairment Losses

The Company recorded impairment losses of \$16 million and \$6 million for the years ended December 31, 2022 and 2021, respectively, related to certain projects in the Renewables segment as further described in Item 15— Note 9, Asset Impairments.

Gain on Sale of Business

On May 1, 2022, the Company completed the sale of 100% of its interests in the Thermal Business to KKR resulting in a gain on sale of business of approximately \$1.29 billion, as further described in Item 15 — Note 3, Acquisitions and Dispositions.

Other Income, Net

Other income, net increased \$14 million during the year ended December 31, 2022, compared to the same period in 2021, primarily due to higher interest income earned on larger cash balances with investments in money market and time deposit accounts.

Loss on Debt Extinguishment

The Company recorded loss on debt extinguishment of \$2 million during the year ended December 31, 2022, which reflects the write-off of previously deferred finance costs related to the Laredo Ridge, Tapestry Wind LLC and Viento Funding II, LLC, as further described in Item 15 — Note 10, Long-term Debt.

The Company recorded loss on debt extinguishment of \$53 million during the year ended December 31, 2021, primarily driven by the write-off of previously deferred finance costs and payment of premiums related to the redemption of the 2026 Senior Notes and the 2025 Senior Notes in 2021, as further described in Item 15 — Note 10, Long-term Debt.

Interest Expense

Interest expense decreased by \$80 million during the year ended December 31, 2022, compared to the same period in 2021 primarily due to:

	(In millions)
Change in fair value of interest rate swaps due to higher interest rates	\$ (47)
Decrease in interest expense due to decreased principal balances of project-level debt	(20)
Decrease in interest expense due to the sale of the Thermal Business on May 1, 2022	(12)
Decrease in interest expense due to decreased principal balances of Corporate debt, which includes repayment of the outstanding borrowings under the Bridge Loan Agreement and the revolving credit facility on May 3, 2022	(2)
Amortization of deferred financing costs related to the Bridge Loan that was entered into during the fourth quarter of 2021 and paid in full on May 3, 2022	1
	\$ (80)

Income Tax Expense

For the year ended December 31, 2022, the Company recorded income tax expense of \$222 million on pretax income of \$1,282 million. For the same period in 2021, the Company recorded an income tax expense of \$12 million on pretax loss of \$63 million. The primary driver of the \$210 million increase in income tax expense is the increase in taxable earnings allocated to the Company in 2022 compared to 2021, including the gain recorded on the sale of the Thermal Business on May 1, 2022, as further described in Item 15 — Note 3, *Acquisitions and Dispositions*.

A reconciliation of the U.S. federal statutory rate of 21% to the Company's effective rate is as follows:

	Year Ended	December 31,
	2022	2021
	(In millions, ex	cept percentages)
Income (Loss) Before Income Taxes	\$ 1,282	\$ (63)
Tax at 21%	269	(13)
State taxes, net of federal benefit	58	(4)
Impact of non-taxable partnership (losses) earnings	(101)	34
Valuation allowance	_	(14)
Production tax credits, including prior year true-up	(2)	(1)
Rate change	(2)	(2)
Partnership state basis	_	8
State taxes assessed at subsidiaries	2	2
Other	(2)	2
Income tax expense	\$ 222	\$ 12
Effective income tax rate	17.3 %	(19.0)%

The effective income tax rate may vary from period to period depending on, among other factors, the geographic and business mix of earnings and losses, earnings and losses allocated to partners' interest in Clearway Energy LLC which includes the effects of applying the HLBV method of accounting for book purposes to certain partnerships, and changes in valuation allowances in accordance with ASC 740. These factors and others, including the Company's history of pre-tax earnings and losses, are taken into account in assessing the ability to realize deferred tax assets.

Net Income (Loss) Attributable to Noncontrolling Interests and Redeemable Noncontrolling Interests

For the year ended December 31, 2022, the Company had a net income of \$478 million attributable to noncontrolling interests and redeemable noncontrolling interests comprised of the following:

	(In r	millions)
CEG's economic interest in Clearway Energy LLC	\$	584
Losses attributable to tax equity financing arrangements and the application of HLBV		(87)
Loss attributable to third-party partnerships		(19)
	\$	478

For the year ended December 31, 2021, the Company had a net loss of \$126 million attributable to noncontrolling interests and redeemable noncontrolling interests comprised of the following:

	(In millions)
Losses attributable to tax equity financing arrangements and the application of HLBV	\$ (174)
Losses attributable to CEG's interest in partnerships	(3)
CEG's economic interest in Clearway Energy LLC	47
Income attributable to third-party partnerships	 4
	\$ (126)

Liquidity and Capital Resources

The Company's principal liquidity requirements are to meet its financial commitments, finance current operations, fund capital expenditures, including acquisitions from time to time, service debt and pay dividends. As a normal part of the Company's business, depending on market conditions, the Company will from time to time consider opportunities to repay, redeem, repurchase or refinance its indebtedness. Changes in the Company's operating plans, lower than anticipated sales, increased expenses, acquisitions or other events may cause the Company to seek additional debt or equity financing in future periods. There can be no guarantee that financing will be available on acceptable terms or at all. Debt financing, if available, could impose additional cash payment obligations and additional covenants and operating restrictions.

Current Liquidity Position

As of December 31, 2022 and 2021, the Company's liquidity was approximately \$1.37 billion and \$821 million, respectively, comprised of cash, restricted cash and availability under the Company's revolving credit facility.

	<u> </u>	As of December 31,	
		2022	2021
	·	(In millions)	
Cash and cash equivalents:			
Clearway Energy, Inc. and Clearway Energy LLC, excluding subsidiaries	\$	536 \$	33
Subsidiaries		121	146
Restricted cash:			
Operating accounts		109	246
Reserves, including debt service, distributions, performance obligations and other reserves		230	229
Total cash, cash equivalents and restricted cash		996	654
Revolving credit facility availability		370	167
Total liquidity	\$	1,366 \$	821

The Company's liquidity includes \$339 million and \$475 million of restricted cash balances as of December 31, 2022 and 2021, respectively. Restricted cash consists primarily of funds to satisfy the requirements of certain debt arrangements and funds held within the Company's projects that are restricted in their use. As of December 31, 2022, these restricted funds were comprised of \$109 million designated to fund operating expenses, approximately \$55 million designated for current debt service payments, and \$105 million restricted for reserves including debt service, performance obligations and other reserves, as well as capital expenditures. The remaining \$70 million is held in distribution reserve accounts.

As of December 31, 2022, the Company had no outstanding borrowings under the revolving credit facility and \$125 million in letters of credit outstanding. During the year ended December 31, 2022, the Company borrowed \$80 million under the revolving credit facility, and subsequently repaid \$325 million, \$305 million of which was repaid on May 3, 2022, utilizing the proceeds received from the Thermal Disposition. The facility, which the Company expects to refinance prior to its expiration in April 2023, will continue to be used for general corporate purposes including financing of future acquisitions and posting letters of credit.

Management believes that the Company's liquidity position, cash flows from operations and availability under its revolving credit facility will be adequate to meet the Company's financial commitments; debt service obligations; growth, operating and maintenance capital expenditures; and to fund dividends to holders of the Company's Class A common stock and Class C common stock. Management continues to regularly monitor the Company's ability to finance the needs of its operating, financing and investing activity within the dictates of prudent balance sheet management.

Credit Ratings

Credit rating agencies rate a firm's public debt securities. These ratings are utilized by the debt markets in evaluating a firm's credit risk. Ratings influence the price paid to issue new debt securities by indicating to the market the Company's ability to pay principal, interest and preferred dividends. Rating agencies evaluate a firm's industry, cash flow, leverage, liquidity and hedge profile, among other factors, in their credit analysis of a firm's credit risk.

The following table summarizes the credit ratings for the Company and its Senior Notes as of December 31, 2022. The ratings outlook is stable.

	S&P	Moody's
Clearway Energy, Inc.	BB	Ba2
4.750% Senior Notes, due 2028	BB	Ba2
3.750% Senior Notes, due 2031	BB	Ba2
3.750% Senior Notes, due 2032	BB	Ba2

Sources of Liquidity

The Company's principal sources of liquidity include cash on hand, cash generated from operations, proceeds from sales of assets, borrowings under new and existing financing arrangements and the issuance of additional equity and debt securities as appropriate given market conditions. As described in Item 15 — Note 10, *Long-term Debt*, the Company's financing arrangements consist of corporate level debt, which includes Senior Notes and the revolving credit facility; the ATM Program; and project-level financings for its various assets.

Thermal Disposition

On May 1, 2022, the Company completed the sale of 100% of its interests in the Thermal Business to KKR for net proceeds of approximately \$1.46 billion, inclusive of working capital adjustments, which excludes approximately \$18 million in transaction expenses that were incurred in connection with the disposition. See Item 15 — Note 3, Acquisitions and Dispositions, for further discussion.

Uses of Liquidity

The Company's requirements for liquidity and capital resources, other than for operating its facilities, are categorized as: (i) debt service obligations, as described more fully in Item 15 — Note 10, Long-term Debt; (ii) capital expenditures; (iii) off-balance sheet arrangements; (iv) acquisitions and investments, as described more fully in Item 15 — Note 3, Acquisitions and Dispositions; and (v) cash dividends to investors.

Debt Service Obligations

Principal payments on debt as of December 31, 2022, are due in the following periods:

<u>Description</u>	2023		2024	2025	2026	2027	There-after	Total
					(In millions)			
Corporate-level debt:								
Clearway Energy Operating LLC Senior Notes, due 2028	\$	— \$	— \$	_	\$ — \$	_		\$ 850
Clearway Energy Operating LLC Senior Notes, due 2031		_	_	_	_	_	925	925
Clearway Energy Operating LLC Senior Notes, due 2032							350	350
Total Corporate-level debt		_	_	_	_	_	2,125	2,125
Project-level debt:								
Agua Caliente Solar LLC, due 2037		37	38	39	40	41	454	649
Alta Wind Asset Management LLC, due 2031		1	1	1	1	1	7	12
Alta Wind I-V lease financing arrangements, due 2034 and 2035		49	51	54	55	57	443	709
Alta Wind Realty Investments LLC, due 2031		2	2	2	3	3	10	22
Borrego, due 2024 and 2038		3	3	2	3	3	37	51
Buckthorn Solar, due 2025		3	4	112	_	_	_	119
Capistrano Wind Portfolio, due 2029 and 2031		19	20	21	22	22	52	156
Carlsbad Energy Holdings LLC, due 2027		22	23	25	26	19	_	115
Carlsbad Energy Holdings LLC, due 2038		_	_	_	_	7	400	407
Carlsbad Holdco, LLC, due 2038		2	2	3	9	11	170	197
CVSR, due 2037		26	28	30	32	35	476	627
CVSR Holdco Notes, due 2037		9	9	9	9	9	115	160
DG-CS Master Borrower LLC, due 2040		28	29	30	30	28	268	413
Marsh Landing, due 2023		19	_	_	_	_	_	19
Mililani I, due 2027		1	1	2	1	42	_	47
NIMH Solar, due 2024		15	148	_	_	_	_	163
Oahu Solar Holdings LLC, due 2026		2	3	3	75	_	_	83
Rosie Class B LLC, due 2027		2	3	3	3	65	_	76
Utah Solar Holdings, due 2036		15	15	14	16	16	181	257
Viento Funding II, LLC, due 2029		8	16	17	20	24	99	184
Waiawa, due 2023 (a)		97	_	_	_	_	_	97
Walnut Creek, due 2023		19	_	_	_	_	_	19
WCEP Holdings, LLC, due 2023		26	_	_	_	_	_	26
Other		14	14	15	16	16	62	137
Total project-level debt		419	410	382	361	399	2,774	4,745
Total debt	\$	419 \$	410 \$	382	\$ 361 \$	399	\$ 4,899	\$ 6,870

⁽a) At December 31, 2022, amount includes \$97 million recorded in long-term debt on the Company's consolidated balance sheet that is due in 2023 and is either being funded through long-term equity contributions or is converting to long-term

El Segundo Energy Center

On December 15, 2022, the Company repaid the outstanding project-level debt of El Segundo Energy Center in the amount of approximately \$130 million utilizing cash on hand.

Bridge Loan Agreement

On May 3, 2022, the Company repaid the \$335 million in outstanding borrowings under the Bridge Loan Agreement utilizing proceeds received from the Thermal Disposition.

Capital Expenditures

The Company's capital spending program is mainly focused on maintenance capital expenditures, consisting of costs to maintain the assets currently operating, such as costs to replace or refurbish assets during routine maintenance, and growth capital expenditures consisting of costs to construct new assets, and costs to complete the construction of assets where construction is in process.

For the years ended December 31, 2022 and 2021, the Company used approximately \$112 million, and \$151 million, respectively, to fund capital expenditures, including maintenance capital expenditures of \$25 million for both years. Growth capital expenditures in 2022 of \$83 million in the Renewables segment were funded through construction-related financing. Renewables segment capital expenditures included \$34 million incurred in connection with the Milliani I solar project, \$26 million incurred in connection with the Mesquite Sky wind project, \$10 million incurred in connection with the Black Rock wind project, \$5 million incurred in connection with the Rattlesnake wind project and \$8 million incurred by other wind and solar projects. Prior to the sale of the Thermal Business on May 1, 2022, the Company incurred \$4 million of growth capital expenditures in the Thermal segment in connection with various development projects.

The Company estimates \$35 million of maintenance capital expenditures for 2023. These estimates are subject to continuing review and adjustment and actual capital expenditures may vary from these estimates.

Off-Balance Sheet Arrangements

Obligations under Certain Guarantee Contracts

The Company may enter into guarantee arrangements in the normal course of business to facilitate commercial transactions with third parties.

Retained or Contingent Interests

The Company does not have any material retained or contingent interests in assets transferred to an unconsolidated entity.

Obligations Arising Out of a Variable Interest in an Unconsolidated Entity

Variable interest in equity investments — As of December 31, 2022, the Company has several investments with an ownership interest percentage of 50% or less. GenConn is a variable interest entity for which the Company is not the primary beneficiary. The Company's pro-rata share of non-recourse debt held by unconsolidated affiliates was approximately \$325 million as of December 31, 2022. This indebtedness may restrict the ability of these subsidiaries to issue dividends or distributions to the Company. See also Item 15 — Note 5, Investments Accounted for by the Equity Method and Variable Interest Entities.

Contractual Obligations and Commercial Commitments

In addition to the Company's capital expenditure programs, the Company has a variety of contractual obligations and other commercial commitments that represent prospective cash requirements. The following table summarizes the Company's contractual obligations. See Item 15 — Note 10, Long-term Debt, Note 16, Commitments and Contingencies, and Note 17, Leases, for additional discussion

	By Remaining Maturity at December 31,										
	 2022										2021
Contractual Cash Obligations	 Under 1 Year		1-3 Years		3-5 Years		Over 5 Years		Total		Total
					(In mi	llions)				
Long-term debt (including estimated interest)	\$ 708	\$	1,309	\$	1,209	\$	5,635	\$	8,861	\$	10,796
Operating leases	28		60		63		831		982		942
Fuel purchase and transportation obligations (a)	_		_		_		_		_		8
Other liabilities (b)	25		47		40		188		300		310
Total	\$ 761	\$	1,416	\$	1,312	\$	6,654	\$	10,143	\$	12,056

⁽a) These contractual cash obligations were related to the Thermal Business, which was sold on May 1, 2022.

⁽b) Includes water right agreements, service and maintenance agreements, and LTSA commitments

Acquisitions and Investments

The Company intends to acquire generation assets developed and constructed by CEG as well as generation assets from third parties where the Company believes its knowledge of the market and operating expertise provides a competitive advantage, and to utilize such acquisitions as a means to grow its business.

Daggett 3 Drop Down — On February 17, 2023, the Company, through a partnership with a third-party investor, acquired an interest in Daggett TargetCo LLC from Clearway Renew LLC for cash consideration of \$21 million. Daggett TargetCo LLC is the primary beneficiary and consolidates its interest in a tax equity fund, Daggett TE Holdco LLC, the owner of the Daggett 3 solar project. Daggett 3 has PPAs with investment-grade counterparties that have a 15-year weighted average contract duration that commence when the project reaches commercial operations, which is expected to occur in the first half of 2023. The acquisition was funded with existing sources of liquidity.

Waiawa Drop Down — On October 3, 2022, the Company, through a partnership with a third-party investor, acquired Waiawa BL Borrower Holdco LLC, the indirect owner, through its ownership interests in and consolidation of a tax equity fund, of the Waiawa solar project, from Clearway Renew LLC for cash consideration of \$20 million. Waiawa has a 20-year PPA with an investment-grade utility that commenced in January 2023. The acquisition was funded with existing sources of liquidity. As part of the acquisition, the Company assumed the project's financing agreement, which includes a construction loan that converts to a term loan upon the project reaching substantial completion, which is expected to occur in the first half of 2023, a tax equity bridge loan that wall be repaid upon the project reaching substantial completion and a sponsor equity bridge loan that was repaid at acquisition date.

Capistrano Wind Portfolio Acquisition — On August 22, 2022, the Company acquired the Capistrano Wind Portfolio from Capistrano Wind Partners LLC for total net consideration of approximately \$239 million. The assets within the portfolio sell power under PPAs with investment-grade counterparties that have a weighted average remaining contract duration of approximately 10 years. The acquisition was funded with existing sources of liquidity. As part of the acquisition, the Company assumed non-recourse project-level debt held by the projects in the portfolio.

Mililani I Drop Down — On March 25, 2022, the Company, through a partnership with a third-party investor, acquired Mililani BL Borrower Holdco LLC, the indirect owner, through its ownership interests in and consolidation of a tax equity fund, of the Mililani I solar project from Clearway Renew LLC for cash consideration of \$22 million. Mililani I has a 20-year PPA with an investment-grade utility that commenced in July 2022. The acquisition was funded with existing sources of liquidity. As part of the acquisition, the Company assumed the project's financing agreement, which includes a construction loan that converted to a term loan on December 7, 2022 upon the project reaching substantial completion, a tax equity bridge loan that was repaid on December 7, 2022 and a sponsor equity bridge loan that was repaid at acquisition date.

Black Rock Drop Down — In February 2022, in connection with the 2021 Black Rock Drop Down, the Company paid an additional \$23 million to Clearway Renew, LLC as final funding after all remaining turbines of the project became operational.

Cash Dividends to Investors

The Company intends to use the amount of cash that it receives from its distributions from Clearway Energy LLC to pay quarterly dividends to the holders of its Class A common stock and Class C common stock. Clearway Energy LLC intends to distribute to its unit holders in the form of a quarterly distribution all of the CAFD that is generated each quarter less reserves for the prudent conduct of the business. Dividends on the Class A common stock and Class C common stock are subject to available capital, market conditions, and compliance with associated laws, regulations and other contractual obligations. The Company expects that, based on current circumstances, comparable cash dividends will continue to be paid in the foreseeable future.

The following table lists the dividends paid on the Company's Class A common stock and Class C common stock during the year ended December 31, 2022:

	Fourth Quarter 2022			I nird Quarter 2022	Seco	nd Quarter 2022	First Quarter 2022
Dividends per Class A share	\$	0.3672	\$	0.3604	\$	0.3536	\$ 0.3468
Dividends per Class C share		0.3672		0.3604		0.3536	0.3468

On February 15, 2023, the Company declared a quarterly dividend on its Class A and Class C common stock of \$0.3745 per share payable on March 15, 2023, to stockholders of record as of March 1, 2023.

Cash Flow Discussion

Year Ended December 31, 2022 Compared to Year Ended December 31, 2021

The following table reflects the changes in cash flows for the year ended December 31, 2022 compared to 2021:

Year ended December 31,	2022	2021	Change
			
Net cash provided by operating activities	\$ 787	\$ 701	\$ 86
Net cash provided by (used in) investing activities	1,065	(865)	1,930
Net cash (used in) provided by financing activities	(1,510)	367	(1,877)

Net Cash Provided by Operating Activities

Changes to net cash provided by operating activities were driven by:	((In millions)
Increase in operating income adjusted for non-cash items	\$	60
Increase in working capital primarily driven by the timing of accounts receivable collections and payments of accounts payable		45
Transaction expenses paid on May 1, 2022 in connection with the sale of the Thermal Business		(18)
Decrease in distributions from unconsolidated affiliates		(1)
	\$	86

Net Cash Provided by (Used In) Investing Activities

Changes to net cash provided by (used in) investing activities were driven by:	 (In millions)
Proceeds from the sale of the Thermal Business	\$ 1,457
Cash paid for acquisitions, net of cash acquired, in 2021	533
Decrease in cash paid for Drop Down assets	158
Decrease in capital expenditures	39
Cash paid to CEG in 2021 for equipment for the Pinnacle wind project repowering	21
Cash paid to CEG in 2022 for Capistrano Wind Portfolio	(223)
Decrease in the return of investment from unconsolidated affiliates	(34)
Other	(21)
	\$ 1,930

Net Cash (Used In) Provided by Financing Activities

Changes in net cash (used in) provided by financing activities were driven by:	(In millions)
Decrease in contributions from noncontrolling interests, net of distributions	\$ (907)
Decrease in proceeds from the revolving credit facility, net of payments	(490)
Decrease in payments for long-term debt, net of proceeds	(390)
Cash released from escrow distributed to CEG in 2022	(64)
Increase in dividends paid to common stockholders and distributions paid to CEG unit holders	(21)
Tax-related distributions in 2022	(8)
Other	3
	\$ (1,877)

NOLs, Deferred Tax Assets and Uncertain Tax Position Implications, under ASC 740

As of December 31, 2022, the Company has a cumulative federal NOL carry forward balance of \$481 million for financial statement purposes, of which \$88 million will begin expiring in 2037 if unutilized. The Company does not anticipate material federal income tax payments until 2027. Additionally, as of December 31, 2022, the Company has a cumulative state NOL carryforward balance of \$64 million for financial statement purposes, which will expire between 2023 to 2040 if unutilized. In addition, the Company has PTC and ITC carryforward balances totaling \$18 million, which will expire between 2034 and 2042 if unutilized.

As a result of the sale of the Thermal Business, the Company, after the utilization of various state NOL carryforwards, has paid \$9 million in state income taxes through December 31, 2022, and expects to pay approximately \$19 million of additional state income taxes by April 15, 2023. The Company does not anticipate being subject to the corporate minimum tax on financial statement income as enacted by the recently passed the IRA, which is discussed in further detail below.

On March 27, 2020, the Coronavirus Aid, Relief, and Economic Security (CARES) Act, or the CARES Act, was signed into law, which includes modifications to the business interest expense disallowance and net operating loss provisions. While the Company utilized previously disallowed interest expense during 2020 as a result of the modifications, the CARES Act did not have a material impact on the consolidated financial statements. The Company will continue to assess the effects of the CARES Act and ongoing government guidance related to COVID-19 and its variants that may be issued.

On February 9, 2022, the governor of California signed Senate Bill 113, or SB 113, removing the suspension of California NOL utilization for tax year 2022. After assessing the law change, the Company expects SB 113 to have an immaterial impact on the consolidated financial statements.

The recently enacted IRA contains a number of revisions to the Internal Revenue Code, including a 15% corporate minimum income tax for certain taxpayers, a 1% excise tax on corporate stock repurchases in tax years beginning after December 31, 2022 and business tax credits and incentives for the development of clean energy projects and the production of clean energy. The Company continues to analyze the potential impact of the IRA and monitor guidance to be issued by the United States Department of the Treasury, but it does not anticipate the corporate minimum tax will apply to it or that the IRA will otherwise have a material impact on its consolidated financial statements

The Company is subject to examination by taxing authorities for income tax returns filed in the U.S. federal and various state jurisdictions. All tax returns filed by the Company for the year ended December 31, 2013 and forward remain subject to audit. As of December 31, 2022, the U.S. federal partnership returns of three of the Company's subsidiaries are under audit by the IRS. The IRS has issued proposed adjustments with respect to one of the subsidiaries under audit. The Company believes that such proposed adjustments are incorrect and, in any case, would not impact the Company's tax liability or the tax liability of such subsidiary. The IRS has not yet issued any proposed adjustments with respect to the other two subsidiaries under audit. In any case, the Company believes that the ultimate settlement of each of these audits will not be material to the Company's financial condition, results of operations or liquidity. The Company believes that an adequate provision has been made for any adjustments that may result from tax examinations. However, the outcome of tax audits cannot be predicted with certainty. If any issues addressed in tax audits of the Company are resolved in a manner inconsistent with its expectations, the Company could be required to adjust its provision for income taxes in the period such resolution occurs.

The Company has no material uncertain tax benefits.

Fair Value of Derivative Instruments

The Company may enter into commodity purchase contracts and other energy-related financial instruments to mitigate variability in earnings due to fluctuations in spot market prices. In addition, in order to mitigate interest rate risk associated with the issuance of variable rate debt, the Company enters into interest rate swap agreements.

The tables below disclose the activities of non-exchange traded contracts accounted for at fair value in accordance with ASC 820. Specifically, these tables disaggregate realized and unrealized changes in fair value; disaggregate estimated fair values at December 31, 2022, based on their level within the fair value hierarchy defined in ASC 820; and indicate the maturities of contracts at December 31, 2022. For a full discussion of the Company's valuation methodology of its contracts, see *Derivative Fair Value Measurements* in Item 15 — Note 6, *Fair Value of Financial Instruments*.

<u>Derivative Activity (Losses)/Gains</u>	(In r	millions)
Fair value of contracts as of December 31, 2021	\$	(236)
Contracts realized or otherwise settled during the period		118
Contracts acquired during the period		24
Contracts added due to loss of NPNS exception		(22)
Contracts removed during the period		1
Changes in fair value		(149)
Fair value of contracts as of December 31, 2022	\$	(264)

	Fair value of contracts as of December 31, 2022									
						Maturity				
		Greater Than 1 Year Gr				ater Than 3 Years				Total Fair
Fair Value Hierarchy Losses	1 Year or Less		to 3 Years		to 5 Years		Greater Than 5 Years			Value
						(In millions)				
Level 2	\$	26	\$	36	\$	16	\$	11	\$	89
Level 3		(50)		(92)		(76)		(135)		(353)
Total	\$	(24)	\$	(56)	\$	(60)	\$	(124)	\$	(264)

The Company has elected to disclose derivative assets and liabilities on a trade-by-trade basis and does not offset amounts at the counterparty master agreement level.

Critical Accounting Policies and Estimates

The Company's discussion and analysis of the financial condition and results of operations are based upon the consolidated financial statements, which have been prepared in accordance with GAAP. The preparation of these financial statements and related disclosures in compliance with GAAP requires the application of appropriate technical accounting rules and guidance as well as the use of estimates and judgments that affect the reported amounts of assets, liabilities, revenues and expenses, and related disclosures of contingent assets and liabilities. The application of these policies necessarily involves judgments regarding future events, including the likelihood of success of particular projects, legal and regulatory challenges and the fair value of certain assets and liabilities. These judgments, in and of themselves, could materially affect the financial statements and disclosures based on varying assumptions, which may be appropriate to use. In addition, the financial and operating environment may also have a significant effect, not only on the operation of the business, but on the results reported through the application of accounting measures used in preparing the financial statements and related disclosures, even if the nature of the accounting policies has not changed.

On an ongoing basis, the Company evaluates these estimates, utilizing historic experience, consultation with experts and other methods the Company considers reasonable. Actual results may differ substantially from the Company's estimates. Any effects on the Company's business, financial position or results of operations resulting from revisions to these estimates are recorded in the period in which the information that gives rise to the revision becomes known.

The Company's significant accounting policies are summarized in Item 15 — Note 2, Summary of Significant Accounting Policies. The Company identifies its most critical accounting policies as those that are the most pervasive and important to the portrayal of the Company's financial position and results of operations, and that require the most difficult, subjective and/or complex judgments by management regarding estimates about matters that are inherently uncertain. The Company's critical accounting policies include income taxes and valuation allowance for deferred tax assets, accounting utilizing Hypothetical Liquidation at Book Value, or HLBV, acquisition accounting and determining the fair value of financial instruments.

Accounting Policy

Income Taxes and Valuation Allowance for Deferred Tax Assets

Hypothetical Liquidation at Book Value (HLBV)

Acquisition Accounting

Financial Instruments

Judgments/Uncertainties Affecting Application

Ability to withstand legal challenges of tax authority decisions or appeals

Anticipated future decisions of tax authorities

Application of tax statutes and regulations to transactions

Ability to utilize tax benefits through carry backs to prior periods and carry forwards to

Estimates of taxable income (loss) and tax capital accounts

Estimated calculation of specified target investor returns

Application of liquidation provisions of operating agreements

Identification of assets acquired

Inputs for fair values of assets and liabilities acquired

Application of appropriate fair value methodologies

Use of unobservable market inputs such as future electricity prices, future interest rates and

Income Taxes and Valuation Allowance for Deferred Tax Assets

In determining whether a valuation allowance is required for deferred tax assets, the Company must assess whether it believes it is more likely than not that the results of future operations will generate sufficient taxable income which includes the future reversal of existing taxable temporary differences to realize deferred tax assets. The Company considers the timing and future realization of net deferred tax assets, the profit before tax generated in recent years as well as projections of future earnings and estimates of taxable income in arriving at this conclusion. The realization of deferred tax assets is primarily dependent upon earnings in federal and various state and local jurisdictions. Judgment is also required to continually assess changing tax regulations, interpretations and new legislation to determine the impact on the Company's tax position.

Hypothetical Liquidation at Book Value (HLBV)

Certain portions of the Company's redeemable noncontrolling interest and noncontrolling interest represent third-party interests in the net assets under certain tax equity arrangements, which are consolidated by the Company, that were established to finance the cost of facilities eligible for certain tax credits and benefits. The Company has determined that the provisions in the contractual agreements of these structures represent substantive profit sharing arrangements. Further, the Company has determined that the appropriate methodology for calculating the redeemable noncontrolling interest and noncontrolling interest that reflects the substantive profit sharing arrangements is a balance sheet approach utilizing the HLBV method. Under the HLBV method, the amounts reported as redeemable noncontrolling interest and noncontrolling interest and noncontrolling interest and noncontrolling interest and search agreements, assuming the net assets of the funding structures were liquidated at their recorded amounts determined in accordance with GAAP. The investors' interests in the results of operations of the funding structures are determined as the difference in redeemable noncontrolling interest and noncontrolling interest at the start and end of each reporting period, after taking into account any capital transactions between the structures and the funds' investors. The calculations utilized to apply the HLBV method include estimated calculations of tax capital accounts based on the relevant provisions of each agreement and the related tax guidance. In addition, these calculations often take into account the stipulated targeted investor return specified in the subsidiaries' operating agreement and agreed by the members of the arrangement. In certain circumstances, the Company and its partners in the tax equity arrangements agree that certain tax benefits are to be utilized outside of the tax equity arrangements. These differences are recognized in the consolidated statement of income using a systematic and rational

Acquisition Accounting

The Company applies ASC 805, *Business Combinations*, when accounting for acquisitions, with identifiable assets acquired and liabilities assumed recorded at their estimated fair values at acquisition date. For many of the Company's acquisitions, the Company applies ASC 805-50, which provides that acquisitions of entities under common control are recorded at historical cost, except in the case where the ultimate parent has a different basis, such as when an acquiree did not elect to apply pushdown accounting. In those circumstances, the Company may also be required to record its acquired assets and liabilities at acquisition date fair value.

Significant judgment is required in determining the acquisition date fair value of the assets acquired and liabilities assumed, predominantly with respect to property, plant and equipment, power purchase agreements, asset retirement obligations and other contractual arrangements for third-party acquisitions. Evaluations include numerous inputs including forecasted cash flows that incorporate the specific attributes of each asset including age, useful life, equipment condition and technology as well as current replacement costs for similar assets. Other key inputs that require judgment include discount rates, comparable market transactions, estimated useful lives and probability of future transactions. The Company evaluates all available information as well as all appropriate methodologies, when determining the fair value of assets acquired and liabilities assumed in a business combination. In addition, once the appropriate fair values are determined, the Company must determine the remaining useful life for property, plant and equipment and the amortization period and method of amortization for each finite-lived intangible asset.

Financial Instruments

The Company records its financial instruments, which primarily consist of derivative financial instruments, at fair value. The Company determines the fair value of its financial instruments using discounted cash flow models that require the use of assumptions concerning the amount of estimated future cash flows. The assumptions are determined using external, observable market inputs when available. When observable market inputs are not available, the Company must apply significant judgment to determine market participant assumptions such as future electricity prices, future interest rates and discount rates. As these inputs are based on estimates, fair values may not reflect the amounts actually realized from the related transaction.

Recent Accounting Developments

See Item 15 — Note 2, Summary of Significant Accounting Policies, for a discussion of recent accounting developments.

Item 7A — Quantitative and Qualitative Disclosures About Market Risk

The Company is exposed to several market risks in its normal business activities. Market risk is the potential loss that may result from market changes associated with the Company's power generation or with an existing or forecasted financial or commodity transaction. The types of market risks the Company is exposed to are commodity price risk, interest rate risk, liquidity risk, and credit risk.

Commodity Price Risk

Commodity price risks result from exposures to changes in spot prices, forward prices, volatilities, and correlations between various commodities, such as electricity and emissions credits. The Company manages the commodity price risk of its merchant generation operations by entering into derivative or non-derivative instruments to hedge the variability in future cash flows from forecasted power sales. The portion of forecasted transactions hedged may vary based upon management's assessment of market, weather, operation and other factors. See Item 15 — Note 7, Accounting for Derivative Instruments and Hedging Activities, for more information.

Based on a sensitivity analysis using simplified assumptions, the impact of a \$0.50 per MWh increase or decrease in power prices across the term of the derivative contracts would cause a change of approximately \$7 million to the net value of power derivatives as of December 31, 2022.

Interest Rate Risk

The Company is exposed to fluctuations in interest rates through its issuance of variable rate debt. Exposures to interest rate fluctuations may be mitigated by entering into derivative instruments known as interest rate swaps, caps, collars and put or call options. These contracts reduce exposure to interest rate volatility and result in primarily fixed rate debt obligations when taking into account the combination of the variable rate debt and the interest rate derivative instrument. See Item 15 — Note 7, Accounting for Derivative Instruments and Hedging Activities, for more information

Most of the Company's project subsidiaries enter into interest rate swaps, intended to hedge the risks associated with interest rates on non-recourse project level debt. See Item 15 — Note 10, Long-term Debt, for more information about interest rate swaps of the Company's project subsidiaries.

If all of the above swaps had been discontinued on December 31, 2022, the counterparties would have owed the Company \$93 million. Based on the credit ratings of the counterparties, the Company believes its exposure to credit risk due to nonperformance by counterparties to its hedge contracts to be insignificant.

The Company has long-term debt instruments that subject it to the risk of loss associated with movements in market interest rates. As of December 31, 2022, a 1% change in interest rates would result in an approximately \$1 million change in interest expense on a rolling twelve-month basis.

As of December 31, 2022, the fair value of the Company's debt was \$6,288 million and the carrying value was \$6,874 million. The Company estimates that a 1% decrease in market interest rates would have increased the fair value of its long-term debt by \$358 million.

Liquidity Risk

Liquidity risk arises from the general funding needs of the Company's activities and in the management of the Company's assets and liabilities

Counterparty Credit Risk

Credit risk relates to the risk of loss resulting from non-performance or non-payment by counterparties pursuant to the terms of their contractual obligations. The Company monitors and manages credit risk through credit policies that include: (i) an established credit approval process, and (ii) the use of credit mitigation measures such as prepayment arrangements or volumetric limits. Risks surrounding counterparty performance and credit could ultimately impact the amount and timing of expected cash flows. The Company seeks to mitigate counterparty risk by having a diversified portfolio of counterparties. See Item 15 — Note 6, Fair Value of Financial Instruments, for more information about concentration of credit risk.

Item 8 — Financial Statements and Supplementary Data

The financial statements and schedules are listed in Part IV, Item 15 of this Form 10-K.

Item 9 — Changes in and Disagreements with Accountants on Accounting and Financial Disclosure

As previously reported in the Company's Current Report on Form 8-K filed on March 15, 2021, on March 9, 2021, the Audit Committee of the Board of Directors of the Company dismissed KPMG LLP as the Company's independent registered public accounting firm and appointed Ernst & Young LLP, an independent registered public accounting firm, to audit the consolidated financial statements of the Company and its subsidiaries for the fiscal year ending December 31, 2021. For more information, please refer to the Company's Current Report on Form 8-K filed on March 15, 2021

Item 9A — Controls and Procedures

Conclusion Regarding the Effectiveness of Disclosure Controls and Procedures and Internal Control Over Financial Reporting

Under the supervision and with the participation of the Company's management, including its principal executive officer, principal financial officer and principal accounting officer, the Company conducted an evaluation of the effectiveness of the design and operation of its disclosure controls and procedures, as such term is defined in Rules 13a-15(e) or 15d-15(e) of the Exchange Act. Based on this evaluation, the Company's principal executive officer, principal financial officer and principal accounting officer concluded that the disclosure controls and procedures were effective as of the end of the period covered by this Annual Report on Form 10-K.

Changes in Internal Control over Financial Reporting

There were no changes in the Company's internal control over financial reporting (as such term is defined in Rule 13a-15(f) under the Exchange Act) during the quarter ended December 31, 2022, that materially affected, or are reasonably likely to materially affect, the Company's internal control over financial reporting.

Inherent Limitations over Internal Controls

The Company's internal control over financial reporting is designed to provide reasonable assurance regarding the reliability of financial reporting and the preparation of consolidated financial statements for external purposes in accordance with GAAP. The Company's internal control over financial reporting includes those policies and procedures that:

- 1. Pertain to the maintenance of records that, in reasonable detail, accurately and fairly reflect the transactions and dispositions of the Company's assets;
- 2. Provide reasonable assurance that transactions are recorded as necessary to permit preparation of consolidated financial statements in accordance with GAAP, and that the Company's receipts and expenditures are being made only in accordance with authorizations of its management and directors; and
- 3. Provide reasonable assurance regarding prevention or timely detection of unauthorized acquisition, use or disposition of the Company's assets that could have a material effect on the consolidated financial statements.

Internal control over financial reporting cannot provide absolute assurance of achieving financial reporting objectives because of its inherent limitations, including the possibility of human error and circumvention by collusion or overriding of controls. Accordingly, even an effective internal control system may not prevent or detect material misstatements on a timely basis. Also, projections of any evaluation of effectiveness to future periods are subject to the risk that controls may become inadequate because of changes in conditions or that the degree of compliance with the policies or procedures may deteriorate.

Management's Report on Internal Control over Financial Reporting

The Company's management is responsible for establishing and maintaining adequate internal control over financial reporting, as such term is defined in Exchange Act Rule 13a-15(f). Under the supervision and with the participation of the Company's management, including its principal executive officer, principal financial officer and principal accounting officer, the Company conducted an evaluation of the effectiveness of its internal control over financial reporting based on the framework in *Internal Control — Integrated Framework (2013)*, issued by the Company's evaluation under the framework in *Internal Control — Integrated Framework (2013)*, the Company's management concluded that its internal control over financial reporting was effective as of December 31, 2022.

The effectiveness of the Company's internal control over financial reporting as of December 31, 2022, has been audited by Ernst & Young LLP, the Company's independent registered public accounting firm, as stated in its report which is included in this Form 10-K.

Report of Independent Registered Public Accounting Firm

To the Stockholders and the Board of Directors of Clearway Energy, Inc.:

Opinion on Internal Control over Financial Reporting

We have audited Clearway Energy, Inc.'s (the Company) internal control over financial reporting as of December 31, 2022, based on criteria established in Internal Control-Integrated Framework issued by the Committee of Sponsoring Organizations of the Treadway Commission (2013 framework) (the COSO criteria). In our opinion, the Company maintained, in all material respects, effective internal control over financial reporting as of December 31, 2022, based on the COSO criteria.

We also have audited, in accordance with the standards of the Public Company Accounting Oversight Board (United States) (PCAOB), the 2022 consolidated financial statements of the Company and our report dated February 23, 2023 expressed an unqualified opinion thereon.

Basis for Opinion

The Company's management is responsible for maintaining effective internal control over financial reporting and for its assessment of the effectiveness of internal control over financial reporting included in the accompanying Management Report on Internal Control over Financial Reporting. Our responsibility is to express an opinion on the Company's internal control over financial reporting based on our audit. We are a public accounting firm registered with the PCAOB and are required to be independent with respect to the Company in accordance with the U.S. federal securities laws and the applicable rules and regulations of the Securities and Exchange Commission and the PCAOB.

We conducted our audit in accordance with the standards of the PCAOB. Those standards require that we plan and perform the audit to obtain reasonable assurance about whether effective internal control over financial reporting was maintained in all material respects.

Our audit included obtaining an understanding of internal control over financial reporting, assessing the risk that a material weakness exists, testing and evaluating the design and operating effectiveness of internal control based on the assessed risk, and performing such other procedures as we considered necessary in the circumstances. We believe that our audit provides a reasonable basis for our opinion.

Definition and Limitations of Internal Control Over Financial Reporting

A company's internal control over financial reporting is a process designed to provide reasonable assurance regarding the reliability of financial reporting and the preparation of financial statements for external purposes in accordance with generally accepted accounting principles. A company's internal control over financial reporting includes those policies and procedures that (1) pertain to the maintenance of records that, in reasonable detail, accurately and fairly reflect the transactions and dispositions of the assets of the company; (2) provide reasonable assurance that transactions are recorded as necessary to permit preparation of financial statements in accordance with generally accepted accounting principles, and that receipts and expenditures of the company are being made only in accordance with authorizations of management and directors of the company; and (3) provide reasonable assurance regarding prevention or timely detection of unauthorized acquisition, use, or disposition of the company's assets that could have a material effect on the financial statements.

Because of its inherent limitations, internal control over financial reporting may not prevent or detect misstatements. Also, projections of any evaluation of effectiveness to future periods are subject to the risk that controls may become inadequate because of changes in conditions, or that the degree of compliance with the policies or procedures may deteriorate.

/s/ Ernst & Young LLP

Philadelphia, Pennsylvania February 23, 2023

Item 9B — Other Information

None.

PART III

Item 10 — Information about Directors, Executive Officers and Corporate Governance

Directors

Nathaniel Anschuetz, 35, has served as a director since August 2018. Mr. Anschuetz is a Principal at GIP. Prior to joining GIP in 2012, Mr. Anschuetz was an Analyst in the Power & Utilities Coverage Group at Citigroup from June 2010 through June 2012. Mr. Anschuetz is also a member of the board of directors of Clearway Energy Group LLC, Eolian, L.P. and SunPower Corporation. Mr. Anschuetz graduated with cum laude honors from Columbia College in 2010 with an A.B. in Economics and Operations Research, and a concentration in Sustainable Development. Mr. Anschuetz's financial expertise provides significant value to the Company's board of directors.

Jonathan Bram, 57, has served as a director and Chairman of the board of directors of the Company since August 2018. Mr. Bram is a founding partner of GIP and serves on its Investment and Operating Committees and chairs the Investment Committee of its credit funds. Prior to the formation of GIP in 2006, Mr. Bram spent 15 years at Credit Suisse as a managing director in the Investment Banking Division, where he served in a variety of positions including co-head of the Global Industrial and Services Group, chief operating officer of the Investment Banking Division, and co-head of corporate finance for the 150-person U.S. Energy Group. He has experience financing and investing in renewables companies and projects that utilize wind, solar, geothermal and hydroelectric technologies. Mr. Bram is a member of the board of directors of Clearway Energy Group LLC, SunPower Corporation and Chile Renovables, SpA. He previously served on the boards of Terra-Gen Power, Guacolda Energy and Channelview Cogeneration. Mr. Bram holds a B.A. in economics from Columbia College. Mr. Bram's significant experience in investment banking for, and investments in, energy and power companies, as well as his leadership role at GIP, provide strong financial and transactional experience to the Company's board of directors.

Brian R. Ford, 74, has served as a director since July 2013 and Lead Independent Director since January 2019. Mr. Ford was the Chief Executive Officer of Washington Philadelphia Partners, LP, a real estate investment company, from 2008 through 2010. He retired as a partner from Ernst & Young LLP in June 2008 where he had been employed since 1971. Mr. Ford currently serves on the board of various companies, including FS Investment Corporation portfolios, a specialty finance company that invests primarily in the debt securities of private U.S. middle-market companies, since 2013, where he also serves as the chairman of the audit committee. He also serves on the boards of Drexel University and BAYADA Home Health. From 2013 to 2020, Mr. Ford served on the board of AmeriGas Propane, Inc., where he also served as a member of its audit and corporate governance committees. Mr. Ford received his B.S. in Economics from Rutgers University. Mr. Ford's extensive experience in accounting and public company matters provides strong financial, audit and accounting skills to the Company's board of directors.

Bruce MacLennan, 56, has served as a director since August 2018. Mr. MacLennan is a Partner of GIP and focuses on the energy and power sectors. Prior to joining GIP at its formation in 2006, Mr. MacLennan was a Director in the Investment Banking Division of Credit Suisse. During his time at Credit Suisse, he worked in the Global Energy Group, the Global Project Finance Group and the Global Industrial and Services Group. Mr. MacLennan holds an A.B. from Harvard University and an M.B.A. from the Wharton School of the University of Pennsylvania. He is currently a member of the board of directors of Eolian, L.P. and previously served on the boards of Competitive Power Ventures and Clearway Energy Group LLC. Mr. MacLennan's significant experience in investment banking for, and investments in, energy and power companies, as well as his leadership role at GIP, provide strong financial and transactional experience to the Company's board of directors.

Daniel B. More, 66, has served as a director since February 2019. Mr. More has been a Senior Advisor with Guggenheim Securities since October 2015. Mr. More retired as a Managing Director and Global Head of Utility Mergers & Acquisitions of the Investment Banking Division of Morgan Stanley in 2014. He held such position since 1996. Mr. More has been an investment banker since 1978 and has specialized in the utility sector since 1986. Mr. More has served as a director of SJW Group since April 2015. He served as a director of Saeta Yield from February 2015 to June 2018 and served as a director of the New York Independent System Operator from April 2014 until February 2016. Mr. More's extensive experience in investment banking, including capital raising and strategic initiatives, combined with experience as a director of energy industry companies, provides significant value to the Company's board of directors.

E. Stanley O'Neal, 71, has served as a director since August 2018. Mr. O'Neal Served as Chairman of the Board and Chief Executive Officer of Merrill Lynch in 2002 and was elected Chairman of the Board in 2003. Mr. O'Neal was employed with Merrill Lynch for 21 years, serving as President and Chief Operating Officer from July 2001 to December 2002; President of U.S. Private Client from February 2000 to July 2001; Chief Financial Officer from 1998 to 2000 and Executive Vice President and Co-head of Global Markets and Investment Banking from 1997 to 1998. Before joining Merrill Lynch, Mr. O'Neal was employed at General Motors Corporation where he held a number of financial positions of increasing responsibility. Currently, Mr. O'Neal is chairman of the nominating and governance committee and a member of the committee of Arconic Corp., an aluminum manufacturing company and the former parent company of Alcoa Inc. Mr. O'Neal is also a director and member of the nominating and governance committee of Element Solutions Inc. (formerly Platform Specialty Products Corporation), a global, diversified producer of high technology specialty chemical products and provider of technical services. Mr. O'Neal was a director of General Motors Corporation from 2001 to 2006, chairman of the board of Merrill Lynch & Co., Inc. from 2003 to 2007, and a director of American Beacon Advisors, Inc. (investment advisor registered with the Securities and Exchange Commission) from 2009 to September 2012. Mr. O'Neal's extensive executive experience, financial expertise and leadership skills enable him to provide unique guidance to the Company's board of directors and management team.

Jennifer Lowry, 54, has served as a director since February 2022. Ms. Lowry served as Vice President of Risk, Treasury and Corporate Finance for McCormick & Company, Inc. from October 2019 through July 2021, and as Vice President of Corporate Finance from November 2016 through October 2019. From 2012 to 2016, Ms. Lowry held management positions with Exelon Corporation as Senior Vice President, Generation Company Strategy and Constellation Energy Group, Inc as Vice President and Treasurer. Prior to that, she held executive positions at companies within the electric power industry including AES Corporation and Cogentrix Energy Group, Inc. Ms. Lowry served on numerous governing committees within Constellation and Exelon and was recently Chair of the Maryland Zoo Board of Trustees. Ms. Lowry has also been a member of the board of directors of MYR Group, Inc. since 2018, and is currently chair of its Audit Committee. Ms. Lowry's financial and energy industry experience provides significant value to the Company's board of directors.

Guillaume Hédiard, 41, has served as a director since October 2022. Mr. Hédiard is Vice President Transactions and is in charge of M&A, Structured Finance, and Legal activities for TotalEnergies Renewables. Prior to joining TotalEnergies in 2018, Mr. Hédiard spent 12 years at Crédit Agricole Corporate and Investment Bank in Paris and London, where he served as Executive Director in CA-CIB's Power & Utilities EMEA team in charge of debt arranging and structured finance advisory mandates in the power sector for the EMEA region. Mr. Hédiard holds a BA Corporate Finance and Financial Engineering from the Paris Dauphine University. Mr. Hédiard's extensive financial and power industry experience provides significant value to the Company's board of directors.

Vincent Stoquart, 48, has served as a director since October 2022. Mr. Stoquart has served as senior vice president of the Renewables division of TotalEnergies S.E. since December 6, 2021. From October 2019 to December 2021, he served as Senior Vice President, Refining and Petrochemicals Americas, and President and Chief Executive Officer of Total Petrochemicals & Refining USA, Inc. He was, during this period, also the country chair for TotalEnergies in the United States, based in Houston, Texas. Prior to that, Mr. Stoquart served as Senior Vice President, Polymers, of TotalEnergies Refining & Chemicals in Brussels, Belgium. From 2012 to 2017, Mr. Stoquart managed TotalEnergies's Flanders Refinery in Dunkirk, France, before joining TotalEnergies Global Services where he became President, TotalEnergies Learning Solutions. Mr. Stoquart began his career with TotalEnergies in 1998 as an engineering project manager at the Feluy Polymers Plant in Belgium, working as a production manager in various positions from 2002 to 2009 before being appointed as human resources and communications manager of the Feluy Plant in 2010. Mr. Stoquart graduated as a mechanical engineer from the Catholic University of Louvain, Belgium. He also has a diploma in aeronautics and aerospace from the von Karman Institute for Fluid Dynamics. Mr. Stoquart's engineering, energy and leadership experience provides significant value to the Company's board of directors.

Emmanuel Barrois, 40, has served as a director since October 2022. Mr. Barrois has 15 years of experience in the energy industry. Starting as a petroleum engineer in France and in Nigeria, he moved on to management positions in the Republic of Congo and the UAE. In 2019, he joined the strategy team in the Exploration & Production branch of TotalEnergies, where he led the Long Term Business Plan team. Since 2022, he has been in charge of TotalEnergies' Renewables portfolio management team. He holds Masters of Engineering from Ecole Nationale des Ponts et Chaussées and Ecole Nationale Supérieure des Pétroles et Moteurs, and a Master of Science from Colorado School of Mines. Mr. Barrois' engineering, energy and leadership experience provides significant value to the Company's board of directors.

Christopher S. Sotos, 51, has served as President and Chief Executive Officer of the Company since May 2016, and as a director since May 2013. Mr. Sotos had also served in various positions at NRG, including most recently as Executive Vice President - Strategy and Mergers and Acquisitions from February 2016 through May 2016 and Senior Vice President - Strategy and Mergers and Acquisitions from November 2012 through February 2016. In this role, he led NRG's corporate strategy, mergers and acquisitions, strategic alliances and other special projects for NRG. Previously, he served as NRG's Senior Vice President and Treasurer from March 2008 to September 2012, where he was responsible for all treasury functions, including raising capital, valuation, debt administration and cash management. Mr. Sotos also previously served as a director of FuelCell Energy, Inc. from September 2014 to April 2019. As President and Chief Executive Officer of the Company, Mr. Sotos provides the Company's board of directors with management's perspective regarding the Company's day to day operations and overall strategic plan. Mr. Sotos also brings strong financial and accounting skills to the Company's board of directors.

Executive Officers

Christopher S. Sotos has served as President and Chief Executive Officer of the Company since May 2016, and as a director of the Company since May 2013. For additional biographical information for Mr. Sotos, see above under "Directors."

Sarah Rubenstein, 45, has served as Senior Vice President and Chief Accounting Officer of the Company since January 2022 and previously served as Vice President and Controller from November 2020 through December 2021. Ms. Rubenstein previously served as Assistant Controller of the Company since August 2018, where she was responsible for managing corporate accounting and financial reporting activities, and immediately prior to that, as Director of Accounting Research and Financial Reporting at NRG Energy, Inc. from August 2012 through August 2018. Ms. Rubenstein's prior roles include Director of Finance at EPV Solar, Inc. and Senior Director of Financial Reporting at Warner Music Group. Ms. Rubenstein began her career as an auditor with PricewaterhouseCoopers.

Kevin P. Malcarney, 56, has served as the Company's General Counsel and Corporate Secretary since May 11, 2018, and was promoted from Senior Vice President to Executive Vice President in January 2022. Mr. Malcarney served as Interim General Counsel of the Company from March 16, 2018 to May 11, 2018. Mr. Malcarney was previously Vice President and Deputy General Counsel and served in various other roles at NRG since September 2008. Prior to NRG, Mr. Malcarney worked at two major law firms in Princeton, New Jersey and Philadelphia, Pennsylvania, and handled mergers and acquisitions, project financing and general corporate matters.

Code of Ethics

The Company has adopted a code of ethics entitled "Clearway Energy, Inc. Code of Business Conduct and Ethics" that applies to all of the Company's directors and employees, including the Company's Officers (e.g., CEO, CFO, and Principal Accounting Officer). It may be accessed through the "Corporate Governance" section of the Company's website at http://www.clearwayenergy.com. The Company also elects to disclose the information required by Form 8-K, Item 5.05, "Amendments to the Registrant's Code of Ethics, or Waiver of a Provision of the Code of Ethics," through the Company's website, and such information will remain available on this website for at least a 12-month period. A copy of the "Clearway Energy, Inc. Code of Business Conduct and Ethics" is available in print to any stockholder who requests it.

Other information required by this Item will be incorporated by reference to the similarly named section of the Company's Definitive Proxy Statement for its 2023 Annual Meeting of Stockholders.

Item 11 — Executive Compensation

Information required by this Item will be incorporated by reference to the similarly named section of the Company's Definitive Proxy Statement for its 2023 Annual Meeting of Stockholders.

Item 12 — Security Ownership of Certain Beneficial Owners and Management and Related Stockholder Matters

Securities Authorized for Issuance under the Clearway Energy, Inc. Amended and Restated 2013 Equity Compensation Plan

<u>Plan Category</u>	(a) Number of Securities to be Issued Upon Exercise of Outstanding Options, Warrants and Rights	(b) Weighted-Average Exercise Price of Outstanding Options, Warrants and Rights	(c) Number of Securities Remaining Available for Future Issuance Under Equity Compensation Plans (Excluding Securities Reflected in Column (a)) (1)
Equity compensation plans approved by security holders - Class A common stock	7,186	\$ _	_
Equity compensation plans approved by security holders - Class C common stock	578,627	_	3,110,282
Equity compensation plans not approved by security holders	<u> </u>	 N/A	
Total	585,813	\$ 	3,110,282

⁽¹⁾ Beginning in May 2015, awards to be granted and associated dividend equivalent rights to be issued under the Clearway Energy, Inc. Amended and Restated 2013 Equity Incentive Plan convert to Class C common stock upon vesting.

Item 13 — Certain Relationships and Related Transactions, and Director Independence

Information required by this Item will be incorporated by reference to the similarly named section of the Company's Definitive Proxy Statement for its 2023 Annual Meeting of Stockholders.

Item 14 — Principal Accounting Fees and Services

Information required by this Item will be incorporated by reference to the similarly named section of the Company's Definitive Proxy Statement for its 2023 Annual Meeting of Stockholders.

Other information required by this Item will be incorporated by reference to the similarly named section of the Company's Definitive Proxy Statement for its 2023 Annual Meeting of Stockholders.

PART IV

Item 15 — Exhibits, Financial Statement Schedules

(a)(1) Financial Statements

The following consolidated financial statements of Clearway Energy, Inc. and related notes thereto, together with the Report of Independent Registered Public Accounting Firm of Ernst & Young LLP (PCAOB ID: 42) and Report of Independent Registered Public Accounting Firm of KPMG LLP (PCAOB ID: 185) thereon, are included herein:

Consolidated Statements of Income — Years ended December 31, 2022, 2021 and 2020

Consolidated Statements of Comprehensive Income — Years ended December 31, 2022, 2021 and 2020

Consolidated Balance Sheets — As of December 31, 2022 and 2021

Consolidated Statements of Cash Flows — Years ended December 31, 2022, 2021 and 2020

Consolidated Statements of Stockholders' Equity — Years ended December 31, 2022, 2021 and 2020

Notes to Consolidated Financial Statements

(a)(2) Financial Statement Schedules

The following schedules of Clearway Energy, Inc. are filed as part of Item 15 of this report and should be read in conjunction with the Consolidated Financial Statements:

Schedule I — Clearway Energy, Inc. (Parent) Condensed Financial Statements for the years ended December 31, 2022, 2021 and 2020, are included in Clearway Energy, Inc.'s Annual Report on Form 10-K pursuant to the requirements of Rule 5-04(c) of Regulation S-X

Schedule II - Valuation and Qualifying Accounts

All other schedules for which provision is made in the applicable accounting regulation of the Securities and Exchange Commission are not required under the related instructions or are inapplicable, and therefore, have been omitted

(a)(3) Exhibits: See Exhibit Index submitted as a separate section of this report

(b) Exhibits

See Exhibit Index submitted as a separate section of this report

(c) Not applicable

Report of Independent Registered Public Accounting Firm

To the Stockholders and the Board of Directors of Clearway Energy, Inc.

Opinion on the Financial Statements

We have audited the accompanying consolidated balance sheets of Clearway Energy, Inc. (the Company) as of December 31, 2022 and 2021, the related consolidated statements of income, comprehensive income, stockholders' equity, and cash flows for each of the two years in the period ended December 31, 2022, and the related notes and financial statement schedules listed in the Index at Item 15(a)(2) (collectively referred to as the "consolidated financial statements"). In our opinion, the consolidated financial statements present fairly, in all material respects, the financial position of the Company at December 31, 2022 and 2021 and the results of its operations and its cash flows for each of the two years in the period ended December 31, 2022, in conformity with U.S. generally accepted accounting principles.

We also have audited, in accordance with the standards of the Public Company Accounting Oversight Board (United States) (PCAOB), the Company's internal control over financial reporting as of December 31, 2022, based on criteria established in Internal Control-Integrated Framework issued by the Committee of Sponsoring Organizations of the Treadway Commission (2013 framework), and our report dated February 23, 2023, expressed an unqualified opinion thereon.

Basis for Opinion

These financial statements are the responsibility of the Company's management. Our responsibility is to express an opinion on the Company's financial statements based on our audits. We are a public accounting firm registered with the PCAOB and are required to be independent with respect to the Company in accordance with the U.S. federal securities laws and the applicable rules and regulations of the Securities and Exchange Commission and the PCAOB.

We conducted our audits in accordance with the standards of the PCAOB. Those standards require that we plan and perform the audit to obtain reasonable assurance about whether the financial statements are free of material misstatement, whether due to error or fraud. Our audits included performing procedures to assess the risks of material misstatement of the financial statements, whether due to error or fraud, and performing procedures that respond to those risks. Such procedures included examining, on a test basis, evidence regarding the amounts and disclosures in the financial statements. Our audits also included evaluating the accounting principles used and significant estimates made by management, as well as evaluating the overall presentation of the financial statements. We believe that our audits provide a reasonable basis for our opinion.

Critical Audit Matters

The critical audit matters communicated below are matters arising from the current period audit of the financial statements that were communicated or required to be communicated to the audit committee and that: (1) relate to accounts or disclosures that are material to the financial statements and (2) involved our especially challenging, subjective or complex judgments. The communication of critical audit matters does not alter in any way our opinion on the consolidated financial statements, taken as a whole, and we are not, by communicating the critical audit matters below, providing separate opinions on the critical audit matters or on the accounts or disclosures to which they relate.

Allocation of earnings to noncontrolling interests in tax equity arrangements

Description of the Matter

As described in Note 5 to the consolidated financial statements, during 2022, tax equity investors purchased noncontrolling interests in Mililani TE Holdco LLC and Waiawa TE Holdco LLC (the "new tax equity arrangements"). Each tax equity investor received Class A membership interests in the respective entity. The Company utilizes the output of a hypothetical liquidation at book value (HLBV) model to determine the earnings allocated to the tax equity noncontrolling interest holders as the contractual agreements between the parties represent substantive profit-sharing arrangements.

Auditing the allocation of earnings using the HLBV method to the new tax equity arrangements was complex due to the judgments required at the inception of the arrangement to evaluate whether the HLBV model appropriately reflects the unique substantive profit-sharing terms and features within each arrangement. A greater extent of audit effort and specialized skill and knowledge was required with respect to evaluating the appropriateness of the tax capital account balances used in the HLBV model for compliance with the provisions of the Internal Revenue Code, as well as compliance with the contractual provisions in each agreement.

How We Addressed the Matter in Our

We obtained an understanding, evaluated the design and tested the operating effectiveness of the control over the Company's process for establishing the HLBV model for the new tax equity arrangements. For example, we tested a control over management's review of the substantive profit-sharing terms and features within each arrangement and evaluated whether they are properly reflected in each HLBV model.

To test the allocation of earnings to noncontrolling interest holders in the new tax equity arrangements, we read the related agreements to understand the business purpose and the substantive profit-sharing provisions. We evaluated each HLBV model for consistency with the contractual provisions in the related agreements and tested the initial recognition of the noncontrolling interest balance by agreeing capital contributions to supporting documentation. We involved tax subject matter professionals to assist in evaluating the calculation of the tax capital accounts used in each HLBV model for compliance with the provisions of the Internal Revenue Code, as well as compliance with the contractual provisions in the agreements. Additionally, we tested the year end noncontrolling interest balances for the new tax equity arrangements by agreeing contributions and distributions to supporting documentation and recalculating the allocation of earnings using each HLBV model.

Fair value of Level 3 energy related commodity contracts

Description of the Matter

As described in Note 6 to the consolidated financial statements, as of December 31, 2022, the aggregate fair value of energy related commodity contracts classified as Level 3 derivative instruments was \$353 million. The Company's determination of the fair value of long-term power commodity contracts executed in illiquid markets are considered Level 3 fair value measurements as they contain significant unobservable inputs, including forward market energy pricing curves. The Company uses a discounted cash flow valuation technique to determine the fair value of its energy related commodity contracts.

Auditing the fair value measurement of energy related commodity contracts classified as Level 3 financial instruments was complex due to the judgmental nature of the forward market energy pricing curve assumptions used as an input into the valuation models.

How We Addressed the Matter in Our

We obtained an understanding, evaluated the design and tested the operating effectiveness of controls over the Company's processes for reviewing the key assumptions in estimating Level 3 fair values. For example, we tested controls over management's review of the specific forward market energy pricing curves used as an input into the valuation models.

To test the fair value of Level 3 energy related commodity contracts, our audit procedures included, among others, evaluating the valuation methodologies used by the Company and testing significant inputs, estimates and the mathematical accuracy of the calculations. In certain instances, with the assistance of our valuation specialists, we independently determined the significant assumptions, calculated the resultant fair values and compared them to the Company's estimates. We obtained forward market energy prices from independent sources, including pricing service providers and counterparty fair values, and evaluated the Company's assumptions related to their forward curves and confirmed key inputs with counterparties. We also performed sensitivity analyses using independent sources of market data to evaluate the significance of the change in fair value of Level 3 energy related commodity contracts that would result from changes in underlying assumptions.

/s/ Ernst & Young LLP

We have served as the Company's auditor since 2021.

Philadelphia, Pennsylvania February 23, 2023

Report of Independent Registered Public Accounting Firm

To the Stockholders and Board of Directors Clearway Energy, Inc.:

Opinion on the Consolidated Financial Statements

We have audited the accompanying consolidated statements of income, comprehensive income, stockholders' equity, and cash flows of Clearway Energy, Inc. and subsidiaries (the Company) for the year ended December 31, 2020, and the related notes and financial statement schedules "Schedule I-Condensed Financial Information of Registrant" and "Schedule II-Valuation and Qualifying Accounts" (collectively, the consolidated financial statements). In our opinion, the consolidated financial statements present fairly, in all material respects, the results of operations of the Company and its cash flows for the year ended December 31, 2020, in conformity with U.S. generally accepted accounting principles.

Basis for Opinion

These consolidated financial statements are the responsibility of the Company's management. Our responsibility is to express an opinion on these consolidated financial statements based on our audit. We are a public accounting firm registered with the Public Company Accounting Oversight Board (United States) (PCAOB) and are required to be independent with respect to the Company in accordance with the U.S. federal securities laws and the applicable rules and regulations of the Securities and Exchange Commission and the PCAOB.

We conducted our audit in accordance with the standards of the PCAOB. Those standards require that we plan and perform the audit to obtain reasonable assurance about whether the consolidated financial statements are free of material misstatement, whether due to error or fraud. Our audit included performing procedures to assess the risks of material misstatement of the consolidated financial statements, whether due to error or fraud, and performing procedures that respond to those risks. Such procedures included examining, on a test basis, evidence regarding the amounts and disclosures in the consolidated financial statements. Our audit also included evaluating the accounting principles used and significant estimates made by management, as well as evaluating the overall presentation of the consolidated financial statements. We believe that our audit provides a reasonable basis for our opinion.

/s/ KPMG LLP

We served as the Company's auditor from 2012 to 2021.

Philadelphia, Pennsylvania March 1, 2021

CLEARWAY ENERGY, INC.

CONSOLIDATED STATEMENTS OF INCOME

CONSOLIDATED STATEMENTS OF INCOME							
	Year ended Dec						
(In millions, except per share amounts)		2022	2021			2020	
Operating Revenues							
Total operating revenues	\$	1,190	\$	1,286	\$	1,199	
Operating Costs and Expenses						2.55	
Cost of operations, exclusive of depreciation, amortization and accretion shown separately below		435		451		366	
Depreciation, amortization and accretion		512		509		428	
Impairment losses		16		6		24	
General and administrative		40		40		34	
Transaction and integration costs		7		1		9	
Development costs		2		6		5	
Total operating costs and expenses		1,012		1,019		866	
Gain on sale of business		1,292					
Operating Income		1,470		267		333	
Other Income (Expense)							
Equity in earnings of unconsolidated affiliates		29		32		7	
Impairment loss on investment		_		_		(8)	
Gain on sale of unconsolidated affiliate		_		_		49	
Other income, net		17		3		4	
Loss on debt extinguishment		(2)		(53)		(24)	
Interest expense		(232)		(312)		(415)	
Total other expense, net		(188)		(330)		(387)	
Income (Loss) Before Income Taxes		1,282		(63)		(54)	
Income tax expense		222		12		8	
Net Income (Loss)		1,060		(75)		(62)	
Less: Net income (loss) attributable to noncontrolling interests and redeemable interests		478		(126)		(87)	
Net Income Attributable to Clearway Energy, Inc.	\$	582	\$	51	\$	25	
Earnings Per Share Attributable to Clearway Energy, Inc. Class A and Class C Common Stockholders							
Weighted average number of Class A common shares outstanding - basic and diluted		35		35		35	
Weighted average number of Class C common shares outstanding - basic		82		82		80	
Weighted average number of Class C common shares outstanding - diluted		82		82		81	
Earnings per Weighted Average Class A and Class C Common Share - Basic and Diluted	\$	4.99	\$	0.44	\$	0.22	
Dividends Per Class A Common Share	\$	1.43	\$	1.33	\$	1.05	
Dividends Per Class C Common Share	\$	1.43	\$	1.33	\$	1.05	

See accompanying notes to consolidated financial statements.

CLEARWAY ENERGY, INC.

CONSOLIDATED STATEMENTS OF COMPREHENSIVE INCOME

	Year ended December 31,					
		2022		2021		2020
(In millions)						
Net Income (Loss)	\$	1,060	\$	(75)	\$	(62)
Other Comprehensive Income, net of tax						
Unrealized gain on derivatives and changes in accumulated OCI/OCL, net of income tax expense (benefit) of \$5, \$(3) and \$—		28		19	\$	1
Other comprehensive income		28		19		1
Comprehensive Income (Loss)		1,088		(56)		(61)
Less: Comprehensive income (loss) attributable to noncontrolling interests and redeemable interests		495		(115)		(87)
Comprehensive Income Attributable to Clearway Energy, Inc.	\$	593	\$	59	\$	26

CLEARWAY ENERGY, INC.

CONSOLIDATED BALANCE SHEETS

(In millions, except shares)	December 31, 2022	December 31, 2021
ASSETS	December 51, 2022	December 51, 2021
Current Assets		
Cash and cash equivalents	\$ 657	\$ 179
Restricted cash	339	475
Accounts receivable — trade	153	144
Inventory	47	37
Derivative instruments	26	_
Current assets held-for-sale	_	631
Prepayments and other current assets	54	65
Total current assets	1,276	1,531
Property, plant and equipment, net	7,421	7,650
Other Assets		
Equity investments in affiliates	364	381
Intangible assets for power purchase agreements, net	2,488	2,419
Other intangible assets, net	77	80
Deferred income taxes	_	95
Derivative instruments	63	6
Right-of-use assets, net	527	550
Other non-current assets	96	101
Total other assets	3,615	3,632
Total Assets	\$ 12,312	\$ 12,813
LIABILITIES AND STOCKHOLDERS' EQUITY		
Current Liabilities		
Current portion of long-term debt	\$ 322	\$ 772
Accounts payable — trade	55	74
Accounts payable — affiliates	22	107
Derivative instruments	50	46
Accrued interest expense	54	54
Current liabilities held-for-sale	_	494
Accrued expenses and other current liabilities	114	84
Total current liabilities	617	1,631
Other Liabilities		
Long-term debt	6.491	6,939
Deferred income taxes	119	13
Derivative instruments	303	196
Long-term lease liabilities	548	561
Other non-current liabilities	201	173
Total other liabilities	7.662	7,882
Total Liabilities	8,279	9,513
Redeemable noncontrolling interest in subsidiaries	7	7,515
Commitments and Contingencies	,	
Stockholders' Equity		
Preferred stock, \$0.01 par value; 10,000,000 shares authorized; none issued	_	_
Class A, Class B, Class C and Class D common stock, \$0.01 par value; 3,000,000,000 shares authorized (Class A 500,000,000,000, Class B 500,000,000, Class C 1,000,000,000, Class D 1,000,000,000); 201,972,813 shares issued and outstanding (Class A 34,613,853, Class B 42,738,750, Class C 82,283,460, Class D 42,336,750) at December 31, 2022 and 201,856,166 shares issued and outstanding (Class A 34,599,645, Class B 42,738,750, Class C 81,779,021, Class D 42,738,750) at December 31, 2021		1
Additional paid-in capital	1,761	1,872
Retained earnings (accumulated deficit)	463	(33)
Accumulated other comprehensive income (loss)	9	(6)
Noncontrolling interest	1,792	1,466
Total Stockholders' Equity	4,026	3,300
Total Liabilities and Stockholders' Equity	\$ 12,312	\$ 12,813
Zamania and Stochastics Equity		. 12,015

CLEARWAY ENERGY, INC. CONSOLIDATED STATEMENTS OF CASH FLOWS

CONSOLIDATED STATEMENTS OF	CASH FLOWS	Year ended Decemb	her 31
	2022	2021	2020
Cash Flows from Operating Activities		(In millions)	
Net income (loss)	\$ 1,0		(75) \$ (62)
Adjustments to reconcile net income (loss) to net cash provided by operating activities:			
Equity in earnings of unconsolidated affiliates	(29) ((32)
Distributions from unconsolidated affiliates		37	38 61
Depreciation, amortization and accretion	5	12 5	509 428
Amortization of financing costs and debt discounts		14	14 15
Amortization of intangibles	I	72 1	146 90
Loss on debt extinguishment		2	53 24
Reduction in carrying amount of right-of-use assets		14	11 4
Gain on sale of unconsolidated affiliate		_	— (49
Gain on sale of business	(1,2	92)	
Impairment losses		16	6 32
Change in deferred income taxes	1	94	12 8
Changes in derivative instruments and amortization of accumulated OCI/OCL		69	28 44
Loss on disposal of asset components		_	_ 3
Cash provided (used) in changes in other working capital			
Changes in prepaid and accrued liabilities for tolling agreements		10	5 (1)
Changes in other working capital		8 ((14) (45
Net Cash Provided by Operating Activities	7	87 7	701 545
Cash Flows from Investing Activities			
Acquisitions, net of cash acquired		— (5	533) —
Acquisition of Drop Down Assets, net of cash acquired	(71) (2	229) (122
Acquisition of Capistrano Wind Portfolio, net of cash acquired	(2	23)	
Capital expenditures			151) (124
Asset purchase from affiliate	· ·		(21)
Return of investment from unconsolidated affiliates		13	47 79
Investments in unconsolidated affiliates		_	- (11
Proceeds from sale of assets		_	_ 90
Proceeds from sale of business	1,4	57	
Consolidation of DGPV Holdco 3 LLC			_ 17
Other		1	22 9
Net Cash Provided by (Used in) Investing Activities	1,0	65 (8	365) (62
Cash Flows from Financing Activities			
Contributions from noncontrolling interests, net of distributions		60 9	967 247
Buyout of Repowering Partnership II LLC noncontrolling interest			
Proceeds from the issuance of common stock		_	- 62
Payments of dividends and distributions	(2	89) (2	268) (211
Distributions to CEG of escrowed amounts	· ·	,	
Tax-related distributions		(8)	
Proceeds from the revolving credit facility			622 265
Payments for the revolving credit facility			377) (265
Proceeds from issuance of long-term debt	,		728 1,084
Payments of debt issuance costs			(20) (20
Payments for long-term debt	(1,1		
Other		(6)	7 (1,527)
Net Cash (Used in) Provided by Financing Activities	(1,5		367 (435)
Reclassification of Cash to Assets Held-for-Sale	(1,5		(14) —
			189 48
Net Increase in Cash, Cash Equivalents and Restricted Cash			48 465 417
Cash, Cash Equivalents and Restricted Cash at Beginning of Period			
Cash, Cash Equivalents and Restricted Cash at End of Period	\$ 9	\$ 6	\$ 465
Supplemental Disclosures:			
Interest paid, net of amount capitalized		, .	337) \$ (325)
Income taxes paid		(9)	
Non-cash investing and financing activities:			
Non-cash adjustment for change in tax basis			(7) 21
Non-cash (distributions to), contributions from CEG		(4)	31 6

CLEARWAY ENERGY, INC. CONSOLIDATED STATEMENTS OF STOCKHOLDERS' EQUITY

National Processor Process	(In millions)	Preferred Stock	Comments of	Additional Paid-In	(Accumulated Deficit) Retained Earnings	Accumulated Other Comprehensive (Loss) Income	Non-controlling Interest	Total Stockholders'
Net increal (ross) and characters and changes in accumulated OCL, net of tax			Common Stock	Capital				Equity 2 262
Urmained gain on derivatives and changes in accumulated OCI., net of tax Contributes from CEG, cach		s —	5 1	\$ 1,930	. (.)	\$ (13)		
Contributions from CEG, one cash	` '	_	_	_		_		
Contributions from CEG, cash		_		_	_	1		
Distributions to monomentalling interests, non-osaith		_	_	_	_	_	-	6
Contributions from monocontrolling interests, net of distributions, cash		_		_	_			6
DEPT Drop Drow and Consolidation	÷ .	_	_	_	_			
Mesquic Sau Drop Down and Consolidation	*	_		_	_	_		
Langford Drop Down		_	_	_	_	_	. ,	. ,
Rosamond Central Drop Down		_						
Lighthouse Partnership yield Protection Agreement		_	_	_	_			
Boyout of Repowering Pattership II LLC non-controlling interest	•			- (15)				
Slock-based compensation		_	_		_	_		
Non-cash adjustment for change in tax basis Net proceeds from the issuance of common stock under the ATM Program		_	_		_	_		
Net proceeds from the issuance of common stock under the ATM Program	*	_	_		_	_		2
Common stock dividends and distributions to CEG	· · · · · · · · · · · · · · · · · · ·	_	_		_	_	_	
Balances at December 31, 2020		_	_		_	_	_	62
Net income (loss)								(211)
Unrealized gain on derivatives and changes in accumulated OCL, net of tax Contributions from CEG, net of distributions, non-cash ———————————————————————————————————		_	•	1,922	. ,	()		2,715
Contributions from CEG, net of distributions, canh Contributions from CEG, net of distributions, cash Contributions from monocontrolling interests, net of distributions cash Contributions from monocontrolling interests, net of distributions CEG Component of Ced and Contributions, cash Contributions from CEG, net of classifications Contributions from CEG, net of classifications Contributions from CEG, net of distributions to CEG Contributions from CEG, net of distributions to CEG Contributions from CEG, net of distributions to CEG Contributions from CEG, net of contributions, cash Contributions from CEG, net of distributions, cash Contributions from CEG, net of distributions, cash Contributions from CEG, net of distributions, cash Contributions from CEG, net of contributions, cash Contributions from CEG, net of distributions, cash Contributions from CEG, net of distributions, cash Contributions from CEG, net of distributions, cash Contributions from CEG, net of contributions, cash Contributions from CEG, net of classifications, cash Contributions from CEG, net of contributions, cash Contributions from CEG, net of contribution		_	_	_	51			(79)
Contributions from CEG, net of distributions, cash Contributions from noncontrolling interests, net of distributions, cash Contributions from noncontrolling interests, net of distributions, cash ———————————————————————————————————		_	_	_	_	8		19
Contributions from noncontrolling interests, net of distributions, cash Lighthouse Partnership Yield Protection Agreement Amendment Agua Caliente Acquisition ———————————————————————————————————		_	_	_	_	_		31
Lighthouse Partnership Yield Protection Agreement Amendment Agua Caliente Acquisition Agua Caliente	Contributions from CEG, net of distributions, cash	_	_	_	_	_	296	296
Agua Caliente Acquisition 273 27. Rattlesnake Drop Down (117) (117) Mesquite Sky Drop Down - 78 (198) (128) Black Rock Drop Down - 16 16 (153) (133) Stock-based compensation - 3 (153) (133) Non-cash adjustment for change in tax basis (155) (155) Common stock dividends and distributions to CEG (155) (113) (266) Balances at December 31, 2021 (115) Net income (113) Unrealized gain on derivatives and changes in accumulated OCL, net of tax	Contributions from noncontrolling interests, net of distributions, cash	_	_	_	_	_	676	676
Rattlesnake Drop Down Mesquite Sky Drop Down Associated Sky Drop Down Black Rock Drop Down Associated Sky Drop Down Associated Sky Drop Down Back Rock Drop Down Associated Sky Drop Down Associated Compensation Associated Sky Drop Down Associated Sky Drop Down Associated Compensation Associated Sky Drop Down Associat	Lighthouse Partnership Yield Protection Agreement Amendment	_	_	15	_	_	_	15
Mesquite Sky Drop Down	Agua Caliente Acquisition	_	_	_	_	_	273	273
Black Rock Drop Down	Rattlesnake Drop Down	_	_	_	_	_	(117)	(117)
Stock-based compensation	Mesquite Sky Drop Down	_	_	78	_	_	(198)	(120)
Non-cash adjustment for change in tax basis	Black Rock Drop Down	_	_	16	_	_	(153)	(137)
Common stock dividends and distributions to CEG — (155) — — (113) (266) Balances at December 31, 2021 — 1 1,872 (33) (6) 1,466 3,30 Net income — — — — 582 — 467 1,04 Unrealized gain on derivatives and changes in accumulated OCL, net of tax — — — — 11 17 22 Distributions from of contributions, non-cash — — — — — — (4) (4) (4) Contributions from CEG, net of distributions, cash — — — — — — — — (4) (4) Contributions from noncontrolling interests, net of distributions, cash — — — — — — — 16 18 Mesquite Sky Drop Down — — (1) — — — 7 (8 Black Rock Drop Down — — — — <	Stock-based compensation	_	_	3	_	_	_	3
Balances at December 31, 2021	Non-cash adjustment for change in tax basis	_	_	(7)	_	_	_	(7)
Net income	Common stock dividends and distributions to CEG	_	_	(155)	_	_	(113)	(268)
Unrealized gain on derivatives and changes in accumulated OCL, net of tax — — — — — (4) (6) Distributions to CEG, net of contributions, non-cash — — — — — (4) (6) Contributions from CEG, net of distributions, cash — — — — — 16 11 Contributions from noncontrolling interests, net of distributions, cash — — — — — 16 18 Contributions from noncontrolling interests, net of distributions, cash — — — — — — 16 18 Contributions from noncontrolling interests, net of distributions, cash — — — — — 51 55 5 Mesquite Sky Drop Down — — — — — — — 1 1 1 1 1 1 1 1 1 1 1 1 2 2 1 1 1 1 1 1 1	Balances at December 31, 2021		1	1,872	(33)	(6)	1,466	3,300
Distributions to CEG, net of contributions, non-cash — — — — — (4) (6) Contributions from CEG, net of distributions, cash — — — — — 16 10 Contributions from noncontrolling interests, net of distributions, cash — — — — — 51 5 Mesquite Sky Drop Down — — (1) — — 51 5 Mesquite Sky Drop Down — — (11) — — 1 — Black Rock Drop Down — — (11) — — 1 — Waisua Drop Down — — (11) — — (19) (3 Waisua Drop Down — — (17) — — (4) (2) Capistrano Wind Portfolio Acquisition — — — — — — (4) (2) Kawailoa Sale to Clearway Renew LLC — — — — — <td>Net income</td> <td>_</td> <td>_</td> <td>_</td> <td>582</td> <td>_</td> <td>467</td> <td>1,049</td>	Net income	_	_	_	582	_	467	1,049
Contributions from CEG, net of distributions, cash — — — — 16 10 Contributions from noncontrolling interests, net of distributions, cash — — — — 51 5 Mesquite Sky Drop Down — — (1) — — (7) (8) Black Rock Drop Down — — — — — 1 Wainua Drop Down — — (11) — — (19) (3) Wainua Drop Down — — (17) — — (4) (2) Capistrano Wind Portfolio Acquisition — — — — 4 7 1 Kawailoa Sale to Clearway Renew LLC — — — — — — (69) (69) Tax-related distributions — — — — — — (69) (69) Non-cash adjustments for change in tax basis — — — — — — —	Unrealized gain on derivatives and changes in accumulated OCL, net of tax	_	_	_	_	11	17	28
Contributions from noncontrolling interests, net of distributions, cash — — — — 51 5 Mesquite Sky Drop Down — — (1) — — (7) (8) Black Rock Drop Down — — — — — 1 Milliani I Drop Down — — — — — 19 (3) Waiawa Drop Down — — — — — 4 7 — Kawailoa Sale to Clearway Renew LLC — — — — — 4 7 — Tax-related distributions — — — — — 69) (66 Tax-related distributions — — — — — — 69) (6 Tax-related distributions — — — — — — — — 69) (6 Tax-related distributions — — — — —	Distributions to CEG, net of contributions, non-cash	_	_	_	_	_	(4)	(4)
Mesquite Sky Drop Down — — (1) — — (7) (8) Black Rock Drop Down — — — — — 1 Mililani I Drop Down — — (11) — — (19) (30) Waiawa Drop Down — — (17) — — (4) (21) Capistrano Wind Portfolio Acquisition — — — — 4 7 1 Kawailoa Sale to Clearway Renew LLC — — — — — 69) (69) Tax-related distributions — — — — — (8) (8) Non-cash adjustments for change in tax basis —	Contributions from CEG, net of distributions, cash	_	_	_	_	_	16	16
Black Rock Drop Down — — — — 1 Millani I Drop Down — — (11) — — (19) (30) Waiawa Drop Down — — (17) — — (4) (21) Capistrano Wind Portfolio Acquisition — — — — 4 7 1 Kawailoa Sale to Clearway Renew LLC — — — — — 669) (69) (69) (69) (69) (69) (69) (60) <td>Contributions from noncontrolling interests, net of distributions, cash</td> <td>_</td> <td>_</td> <td>_</td> <td>_</td> <td>_</td> <td>51</td> <td>51</td>	Contributions from noncontrolling interests, net of distributions, cash	_	_	_	_	_	51	51
Millani I Drop Down — — (11) — — (19) (30) Waiawa Drop Down — — (17) — — (4) (21) Capistrano Wind Portfolio Acquisition — — — — 4 7 1 Kawailoa Sale to Clearway Renew LLC — — — — — (69) (69) Tax-related distributions — — — — — (8) (8) Non-cash adjustments for change in tax basis — — (1) — — — (1) Stock-based compensation — — 1 (1) — — — — Common stock dividends and distributions to CEG unit holders — — (82) (85) — (122) (28)	Mesquite Sky Drop Down	_	_	(1)	_	_	(7)	(8)
Waiswa Drop Down — (17) — (4) (2) Capistrano Wind Portfolio Acquisition — — — — 4 7 1 Kawailoa Sale to Clearway Renew LLC — — — — — (69) (69) Tax-related distributions — — — — — (8) (8) Non-cash adjustments for change in tax basis — — (1) — — — (1) Stock-based compensation — — 1 (1) — — — — Common stock dividends and distributions to CEG unit holders — — (82) (85) — (122) (28)	Black Rock Drop Down	_	_		_	_	1	1
Waiswa Drop Down — (17) — (4) (2) Capistrano Wind Portfolio Acquisition — — — — 4 7 1 Kawailoa Sale to Clearway Renew LLC — — — — — (69) (69) Tax-related distributions — — — — — (8) (8) Non-cash adjustments for change in tax basis — — (1) — — — (1) Stock-based compensation — — 1 (1) — — — — Common stock dividends and distributions to CEG unit holders — — (82) (85) — (122) (28)	Mililani I Drop Down	_	_	(11)	_	_	(19)	(30)
Kawailoa Sale to Clearway Renew LLC — — — — — — (69) (69) Tax-related distributions — — — — — (8) (8) Non-cash adjustments for change in tax basis — — (1) — — — — Stock-based compensation — — 1 (1) — — — Common stock dividends and distributions to CEG unit holders — — (82) (85) — (122) (28)	•	_	_		_	_	(4)	(21)
Kawailoa Sale to Clearway Renew LLC — — — — — — (69) (69) Tax-related distributions — — — — — (8) (8) Non-cash adjustments for change in tax basis — — (1) — — — — Stock-based compensation — — 1 (1) — — — Common stock dividends and distributions to CEG unit holders — — (82) (85) — (122) (28)		_	_		_	4		11
Tax-related distributions — — — — — — (8) (8) Non-cash adjustments for change in tax basis — — (1) — — — (1) Stock-based compensation — — 1 (1) — — — Common stock dividends and distributions to CEG unit holders — — (82) (85) — (122) (28)		_	_	_	_	_	(69)	(69)
Non-cash adjustments for change in tax basis — — (1) — — — (1) Stock-based compensation — — 1 (1) — — — — Common stock dividends and distributions to CEG unit holders — — (82) (85) — (122) (28)	•	_	_	_	_	_		(8)
Stock-based compensation — — 1 (1) — — — Common stock dividends and distributions to CEG unit holders — — (82) (85) — (122) (285)		_	_	(1)	_	_		(1)
Common stock dividends and distributions to CEG unit holders — — (82) (85) — (122) (289)	· · · · · · · · · · · · · · · · · · ·	_	_	1	(1)	_	_	(-) —
	•	_	_	(82)		_	(122)	(289)
	Balances at December 31, 2022	s —	\$ 1	\$ 1,761	\$ 463	\$ 9	\$ 1,792	\$ 4,026

CLEARWAY ENERGY, INC.

NOTES TO CONSOLIDATED FINANCIAL STATEMENTS

Note 1 - Nature of Business

Clearway Energy, Inc., together with its consolidated subsidiaries, or the Company, is a publicly-traded energy infrastructure investor with a focus on investments in clean energy and owner of modern, sustainable and long-term contracted assets across North America. The Company is sponsored by GIP and TotalEnergies through the portfolio company, Clearway Energy Group LLC, or CEG, which became equally owned by GIP and TotalEnergies as of September 12, 2022, when TotalEnergies acquired, through its investment in an intermediate holding company, 50% of GIP's interest in CEG. GIP is an independent infrastructure fund manager that makes equity and debt investments in infrastructure assets and businesses. TotalEnergies is a global multi-energy company.

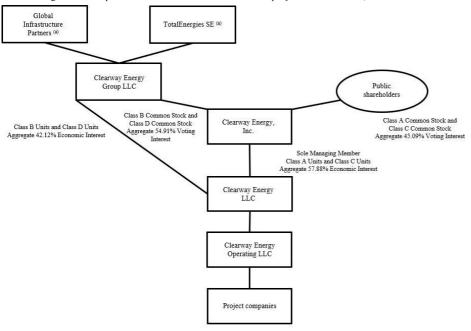
The Company is one of the largest renewable energy owners in the U.S. with over 5,500 net MW of installed wind and solar generation projects. The Company's over 8,000 net MW of assets also includes approximately 2,500 net MW of environmentally-sound, highly efficient natural gas-fired generation facilities. Through this environmentally-sound, diversified and primarily contracted portfolio, the Company endeavors to provide its investors with stable and growing dividend income. The majority of the Company's revenues are derived from long-term contractual arrangements for the output or capacity from these assets.

On May 1, 2022, the Company completed the sale of 100% of its interests in the Thermal Business to KKR. For further details of the Thermal Disposition, refer to Note 3, Acquisitions and Dispositions.

The Company consolidates the results of Clearway Energy LLC through its controlling interest, with CEG's interest shown as non-controlling interest in the consolidated financial statements. The holders of the Company's outstanding shares of Class A and Class C common stock are entitled to dividends as declared. CEG receives its distributions from Clearway Energy LLC through its ownership of Clearway Energy LLC Class B and Class D units. From time to time, CEG may also hold shares of the Company's Class A and/or Class C common stock.

As of December 31, 2022, the Company owned 57.88% of the economic interests of Clearway Energy LLC, with CEG owning 42.12% of the economic interests of Clearway Energy LLC. For further discussion, see Note 12, Stockholders' Equity.

The diagram below represents a summarized structure of the Company as of December 31, 2022:



⁽a) GIP and TotalEnergies each own 50% of CEG through intermediate holding companies.

Note 2 — Summary of Significant Accounting Policies

Basis of Presentation and Principles of Consolidation

The Company's consolidated financial statements have been prepared in accordance with GAAP. The FASB ASC is the source of authoritative GAAP to be applied by nongovernmental entities. In addition, the rules and interpretative releases of the SEC under authority of federal securities laws are also sources of authoritative GAAP for SEC registrants.

The consolidated financial statements include the Company's accounts and operations and those of its subsidiaries in which it has a controlling financial interest. All significant intercompany transactions and balances have been eliminated in consolidation. The usual condition for a controlling financial interest is ownership of a majority of the voting interests of an entity. However, a controlling financial interest may also exist through arrangements that do not involve controlling voting interests. As such, the Company applies the guidance of ASC 810, *Consolidations*, to determine when an entity that is insufficiently capitalized or not controlled through its voting interests, referred to as a variable interest entity, or VIE, should be consolidated.

Cash, Cash Equivalents and Restricted Cash

Cash and cash equivalents include highly liquid investments with an original maturity of three months or less at the time of purchase. Cash and cash equivalents held at project subsidiaries was \$121 million and \$146 million as of December 31, 2022 and 2021, respectively.

The following table provides a reconciliation of cash, cash equivalents and restricted cash reported within the consolidated balance sheets that sum to the total of the same such amounts shown in the consolidated statements of cash flows:

	December 31,		
	2022		2021
		(In millions)	
Cash and cash equivalents	\$	657 \$	179
Restricted cash		339	475
Cash, cash equivalents and restricted cash shown in the consolidated statements of cash flows	\$	996 \$	654

Restricted cash consists primarily of funds held to satisfy the requirements of certain debt agreements and funds held within the Company's projects that are restricted in their use. As of December 31, 2022, these restricted funds were comprised of \$109 million designated to fund operating expenses, \$55 million designated for current debt service payments and \$105 million restricted for reserves including debt service, performance obligations and other reserves as well as capital expenditures. The remaining \$70 million is held in distributions reserve accounts.

In 2020, the members of the partnerships holding the Oahu Solar and Kawailoa Solar projects submitted applications to the state of Hawaii for refundable tax credits based on the cost of construction of the projects. In 2021, the members of the partnerships contributed their respective portions of the tax credits in the amount of \$27 million to the Oahu Solar and \$22 million to the Kawailoa Solar project companies, which were recorded to restricted cash on the Company's consolidated balance sheet with an offsetting adjustment to noncontrolling interests. In accordance with the projects' related agreements, the cash is held in a restricted account and utilized to offset invoiced amounts under the projects' PPAs. On August 1, 2022, the Company sold its Class A membership interests in the Kawailoa Partnership, which consolidates the Kawailoa Solar project, to Clearway Renew LLC, as further described in Note 3, *Acquisitions and Dispositions*, resulting in the removal of \$7 million that remained in restricted cash at the time of sale. As of December 31, 2022, \$26 million of the \$27 million previously contributed to the Oahu Solar projects has been utilized to offset invoiced amounts under the projects' PPAs.

Accounts Receivable — Trade and Allowance for Credit Losses

Accounts receivable — trade are reported on the consolidated balance sheet at the invoiced amount adjusted for any write-offs and the allowance for credit losses. The allowance for credit losses is reviewed periodically based on amounts past due and their significance. The allowance for credit losses was immaterial as of December 31, 2022 and 2021.

Inventory

Inventory consists of spare parts and is valued at weighted average cost, unless evidence indicates that the weighted average cost will not be recovered with a normal profit in the ordinary course of business. Inventory is removed when used for repairs, maintenance or capital projects.

Property, Plant and Equipment

Property, plant and equipment are stated at cost, however impairment adjustments are recorded whenever events or changes in circumstances indicate that their carrying amounts may not be recoverable. Significant additions or improvements extending asset lives are capitalized as incurred, while repairs and maintenance that do not improve or extend the life of the respective asset are charged to expense as incurred. Depreciation is computed using the straight-line method over the estimated useful lives. Certain assets and their related accumulated depreciation amounts are adjusted for asset retirements and disposals with the resulting gain or loss included in cost of operations in the consolidated statements of income. For further discussion of the Company's property, plant and equipment refer to Note 4, *Property, Plant and Equipment*.

Construction in-progress represents cumulative construction costs, including the costs incurred for the purchase of major equipment and engineering costs and capitalized interest. Once the project achieves commercial operation, the Company reclassifies the amounts recorded in construction in progress to facilities and equipment.

Development costs include project development costs, which are expensed in the preliminary stages of a project and capitalized when the project is deemed to be commercially viable. Commercial viability is determined by one or a series of actions including, among others, Board of Director approval pursuant to a formal project plan that subjects the Company to significant future obligations that can only be discharged by the use of a Company asset. When a project is available for operations, capitalized interest and capitalized project development costs are reclassified to property, plant and equipment and depreciated on a straight-line basis over the estimated useful life of the project's related assets. Capitalized costs are charged to expense if a project is abandoned or management otherwise determines the costs to be unrecoverable.

Asset Impairments

Long-lived assets that are held and used are reviewed for impairment whenever events or changes in circumstances indicate their carrying amounts may not be recoverable. Such reviews are performed in accordance with ASC 360, *Property, Plant and Equipment*. An impairment loss is indicated if the total future estimated undiscounted cash flows expected from an asset are less than its carrying amount. An impairment charge is measured as the excess of an asset's carrying amount over its fair value with the difference recorded in operating costs and expenses in the consolidated statements of income. Fair values are determined by a variety of valuation methods, including appraisals, sales prices of similar assets and present value techniques. For further discussion of the Company's long-lived asset impairments, refer to Note 9, *Asset Impairments*.

Investments accounted for by the equity method are reviewed for impairment in accordance with ASC 323, *Investments-Equity Method and Joint Ventures*, which requires that a loss in value of an investment that is an other-than-temporary decline should be recognized. The Company identifies and measures losses in the value of equity method investments based upon a comparison of fair value to carrying value.

Debt Issuance Costs

Debt issuance costs are capitalized and amortized as interest expense on a basis which approximates the effective interest method over the term of the related debt. Debt issuance costs related to the long-term debt are presented as a direct deduction from the carrying amount of the related debt. Debt issuance costs related to the senior secured revolving credit facility line of credit are recorded as a non-current asset on the consolidated balance sheet and are amortized over the term of the credit facility.

Intangible Assets

Intangible assets represent contractual rights held by the Company. The Company recognizes specifically identifiable intangible assets including power purchase agreements, leasehold rights, emission allowances, RECs and development rights when specific rights and contracts are acquired. These intangible assets are amortized primarily on a straight-line basis. For further discussion of the Company's intangible assets, refer to Note 8, *Intangible Assets*.

Revenue Recognition

Revenue from Contracts with Customers

The Company applies the guidance in ASC 606, Revenue from Contracts with Customers, or Topic 606, when recognizing revenue associated with its contracts with customers. The Company's policies with respect to its various revenue streams are detailed below. In general, the Company applies the invoicing practical expedient to recognize revenue for the revenue streams detailed below, except in circumstances where the invoiced amount does not represent the value transferred to the customer.

Thermal Revenues

Steam and chilled water revenue is recognized as the Company transfers the product to the customer, based on customer usage as determined by meter readings taken at month-end. Some locations read customer meters throughout the month, and recognize estimated revenue for the period between meter read date and month-end. For thermal contracts, the Company's performance obligation to deliver steam and chilled water is satisfied over time and revenue is recognized based on the invoiced amount. The Thermal Business subsidiaries collect and remit state and local taxes associated with sales to their customers, as required by governmental authorities. These taxes are presented on a net basis in the consolidated statements of income.

On May 1, 2022, the Company completed the sale of 100% of its interests in the Thermal business to KKR. For further details of the Thermal Disposition refer to Note 3, Acquisitions and Dispositions.

Power Purchase Agreements, or PPAs

The majority of the Company's revenues are obtained through PPAs or similar contractual agreements. Energy, capacity and, where applicable, renewable attributes, from the majority of the Company's renewable energy assets and certain conventional energy plants is sold through long-term PPAs and tolling agreements to a single counterparty, which is often a utility or commercial customer. The majority of these PPAs are accounted for as operating leases as the Company retained its historical lease assessments and classification upon adoption of ASC 842, Leases. ASC 842 requires the minimum lease payments received to be amortized over the term of the lease and contingent rentals are recorded when the achievement of the contingency becomes probable. Judgment is required by management in determining the economic life of each generating facility, in evaluating whether certain lease provisions constitute minimum payments or represent contingent rent and other factors in determining whether a contract contains a lease and whether the lease is an operating lease or capital lease.

Certain of these PPAs have no minimum lease payments and all of the lease revenue under these PPAs is recorded as contingent rent on an actual basis when the electricity is delivered. The contingent lease revenue recognized in the years ended December 31, 2022, 2021 and 2020 was \$850 million, \$741 million and \$589 million, respectively. See Note 17, *Leases*, for additional information related to the Company's PPAs accounted for as leases.

Renewable Energy Credits, or RECs

Renewable energy credits, or RECs, are usually sold through long-term PPAs or through REC contracts with counterparties. Revenue from the sale of self-generated RECs is recognized when the related energy is generated and simultaneously delivered even in cases where there is a certification lag as it has been deemed to be perfunctory.

In a bundled contract to sell energy, capacity and/or self-generated RECs, all performance obligations are deemed to be delivered at the same time and hence, timing of recognition of revenue for all performance obligations is the same and occurs over time. In such cases, it is often unnecessary to allocate transaction price to multiple performance obligations.

Disaggregated Revenues

The following tables represent the Company's disaggregation of revenue from contracts with customers for the year ended December 31, 2022, along with the reportable segment for each category:

	Year ended December 31, 2022			
(In millions)	Conventional Generation	Renewables	Thermal	Total
Energy revenue (a)	\$ 6	\$ 956	\$ 48	\$ 1,010
Capacity revenue (a)	435	2	18	455
Other revenues	_	71	11	82
Contract amortization	(24)	(151)	_	(175)
Mark-to-market for economic hedges		(182)	<u> </u>	(182)
Total operating revenues	417	696	77	1,190
Less: Contract amortization	24	151	_	175
Less: Mark-to-market for economic hedges	_	182	_	182
Less: Lease revenue	(441)	(809)	(1)	(1,251)
Total revenue from contracts with customers	<u>\$</u>	\$ 220	\$ 76	\$ 296

⁽a) See Note 17, Leases, for the amounts of energy and capacity revenue that relate to leases and are accounted for under ASC 842.

The following tables represent the Company's disaggregation of revenue from contracts with customers for the year ended December 31, 2021, along with the reportable segment for each category:

	Year ended December 31, 2021			
(In millions)	Conventional Generation	Renewables	Thermal	Total
Energy revenue (a)	\$ 9	\$ 784	\$ 122	\$ 915
Capacity revenue (a)	455	2	53	510
Other revenues	_	60	32	92
Contract amortization	(23)	(118)	(3)	(144)
Mark-to-market for economic hedges		(87)		(87)
Total operating revenues	441	641	204	1,286
Less: Contract amortization	23	118	3	144
Less: Mark-to-market for economic hedges	_	87	_	87
Less: Lease revenue	(464)	(716)	(2)	(1,182)
Total revenue from contracts with customers	<u> </u>	\$ 130	\$ 205	\$ 335

⁽a) See Note 17, Leases, for the amounts of energy and capacity revenue that relate to leases and are accounted for under ASC 842.

The following tables represent the Company's disaggregation of revenue from contracts with customers for the year ended December 31, 2020, along with the reportable segment for each category:

	Year ended December 31, 2020							
(In millions)	Conventio	nal Generation		Renewables		Thermal		Total
Energy revenue (a)	\$	10	\$	609	\$	101	\$	720
Capacity revenue (a)		451		_		63		514
Other revenues		_		21		32		53
Contract amortization		(24)		(61)		(3)		(88)
Total operating revenues		437		569		193		1,199
Less: Contract amortization		24		61		3		88
Less: Lease revenue		(461)		(554)		(2)		(1,017)
Total revenue from contracts with customers	\$	_	\$	76	\$	194	\$	270

⁽a) See Note 17, Leases, for the amounts of energy and capacity revenue that relate to leases and are accounted for under ASC 842.

Contract Amortization

Assets and liabilities recognized from power sales agreements assumed through acquisitions relating to the sale of electric capacity and energy in future periods arising from differences in contract and market prices are amortized to revenue over the term of each underlying contract based on actual generation and/or contracted volumes or on a straight-line basis, where applicable.

Contract Balances

The following table reflects the net amount of contract assets and liabilities included on the Company's consolidated balance sheets as of December 31, 2022 and December 31, 2021:

(In millions)	December 31, 2022	December 31, 2021
Accounts receivable, net - Contracts with customers	\$ 37	\$ 44
Accounts receivable, net - Leases	116	100
Total accounts receivable, net	\$ 153	\$ 144

Derivative Financial Instruments

The Company accounts for derivative financial instruments under ASC 815, *Derivatives and Hedging*, or ASC 815, which requires the Company to record all derivatives on the balance sheet at fair value unless they qualify for a NPNS exception. Changes in the fair value of non-hedge derivatives are immediately recognized in earnings. Changes in the fair value of derivatives accounted for as hedges, if elected for hedge accounting, are either:

- · Recognized in earnings as an offset to the changes in the fair value of the related hedged assets, liabilities and firm commitments; or
- · Deferred and recorded as a component of accumulated OCI until the hedged transactions occur and are recognized in earnings.

The Company's primary derivative instruments are interest rate instruments used to mitigate variability in earnings due to fluctuations in interest rates and power sale contracts used to mitigate variability in earnings due to fluctuations in market prices. Certain derivative contracts contain provisions providing the counterparties a lien on specific assets as collateral. On an ongoing basis, the Company qualitatively assesses the effectiveness of its derivatives that are designated as hedges for accounting purposes in order to determine that each derivative continues to be highly effective in offsetting changes in cash flows of hedged items. If necessary, the Company will perform an analysis to measure the statistical correlation between the derivative and the associated hedged item to determine the effectiveness of such a contract designated as a hedge. The Company will discontinue hedge accounting if it is determined that the hedge is no longer effective. In this case, the gain or loss previously deferred in accumulated OCI would be frozen until the underlying hedged item is delivered unless the transaction being hedged is no longer probable of occurring in which case the amount in accumulated OCI would be immediately reclassified into earnings. If the derivative instrument is terminated, the effective portion of this derivative deferred in accumulated OCI will be frozen until the underlying hedged item is delivered.

Revenues and expenses on contracts that qualify for the NPNS exception are recognized when the underlying physical transaction is delivered. While these contracts are considered derivative financial instruments under ASC 815, they are not recorded at fair value, but on an accrual basis of accounting. If it is determined that a transaction designated as NPNS no longer meets the scope exception, the fair value of the related contract is recorded on the balance sheet and immediately recognized through earnings.

Concentrations of Credit Risk

Financial instruments which potentially subject the Company to concentrations of credit risk consist primarily of accounts receivable — trade and derivative instruments, which are concentrated within entities engaged in the energy and financial industries. These industry concentrations may impact the overall exposure to credit risk, either positively or negatively, in that the customers may be similarly affected by changes in economic, industry or other conditions. In addition, many of the Company's projects have only one customer. See Item 1A, Risk Factors, Risks Related to the Company's Business, for a discussion on the Company's dependence on major customers. See Note 6, Fair Value of Financial Instruments, for a further discussion of derivative concentrations and Note 13, Segment Reporting, for concentration of counterparties.

Fair Value of Financial Instruments

The carrying amount of cash and cash equivalents, restricted cash, accounts receivable — trade, accounts payable — trade, account payable — affiliates and accrued expenses and other current liabilities approximate fair value because of the short-term maturity of these instruments. See Note 6, Fair Value of Financial Instruments, for a further discussion of fair value of financial instruments.

Asset Retirement Obligations

Asset retirement obligations, or AROs, are accounted for in accordance with ASC 410-20, Asset Retirement Obligations, or ASC 410-20. Retirement obligations associated with long-lived assets included within the scope of ASC 410-20 are those for which a legal obligation exists under enacted laws, statutes, and written or oral contracts, including obligations arising under the doctrine of promissory estoppel, and for which the timing and/or method of settlement may be conditional on a future event. ASC 410-20 requires an entity to recognize the fair value of a liability for an ARO in the period in which it is incurred and a reasonable estimate of fair value can be made.

Upon initial recognition of a liability for an ARO, other than when an ARO is assumed in an acquisition of the related long-lived asset, the asset retirement cost is capitalized by increasing the carrying amount of the related long-lived asset by the same amount. Over time, the liability is accreted to its future value, while the capitalized cost is depreciated over the useful life of the related asset. The Company's AROs are primarily related to the future dismantlement of equipment on leased property and environmental obligations related to site closures and fuel storage facilities. The Company records AROs as part of other non-current liabilities on its consolidated balance sheet.

The following table represents the balance of ARO obligations, along with the related activity for the year ended December 31, 2022:

(In millions)	
Balance as of December 31, 2021	\$ 146
Liabilities incurred	6
Liabilities settled	(5)
Accretion expense	10
Balance as of December 31, 2022	\$ 157

Guarantees

The Company enters into various contracts that include indemnification and guarantee provisions as a routine part of its business activities. Examples of these contracts include operation and maintenance agreements, service agreements, commercial sales arrangements and other types of contractual agreements with vendors and other third parties as well as affiliates. These contracts generally indemnify the counterparty for tax, environmental liability, litigation and other matters as well as breaches of representations, warranties and covenants set forth in these agreements. Because many of the guarantees and indemnities the Company issues to third parties and affiliates do not limit the amount or duration of its obligations to perform under them, there exists a risk that the Company may have obligations in excess of the amounts agreed upon in the contracts mentioned above. For those guarantees and indemnities that do not limit the liability exposure, the Company may not be able to estimate what the liability would be, until a claim is made for payment or performance, due to the contingent nature of these contracts.

Investments Accounted for by the Equity Method

The Company has investments in various energy projects accounted for by the equity method, several of which are VIEs, where the Company is not a primary beneficiary, as described in Note 5, Investments Accounted for by the Equity Method and Variable Interest Entities. The equity method of accounting is applied to these investments in affiliates because the ownership structure prevents the Company from exercising a controlling influence over the operating and financial policies of the projects. Under this method, equity in pre-tax income or losses of the investments is reflected as equity in earnings of unconsolidated affiliates. Distributions from equity method investments that represent earnings on the Company's investment are included within cash flows from operating activities and distributions from equity method investments that represent a return of the Company's investment are included within cash flows from investing activities.

Sale-Leaseback Arrangements

The Company is party to sale-leaseback arrangements that provide for the sale of certain assets to a third-party and simultaneous leaseback to the Company. In accordance with ASC 840-40, Sale-Leaseback Transactions, if the seller-lessee retains, through the leaseback, substantially all of the benefits and risks incident to the ownership of the property sold, the sale-leaseback transaction is accounted for as a financing arrangement. An example of this type of continuing involvement would include an option to repurchase the assets or the buyer-lessor having the option to sell the assets back to the Company. This provision is included in most of the Company's sale-leaseback arrangements. As such, the Company accounts for these arrangements as financings.

Under the financing method, the Company does not recognize as income any of the sale proceeds received from the lessor that contractually constitutes payment to acquire the assets subject to these arrangements. Instead, the sale proceeds received are accounted for as financing obligations and leaseback payments made by the Company are allocated between interest expense and a reduction to the financing obligation. Interest on the financing obligation is calculated using the Company's incremental borrowing rate at the inception of the arrangement on the outstanding financing obligation. Judgment is required to determine the appropriate borrowing rate for the arrangement and in determining any gain or loss on the transaction that would be recorded either at the end of or over the lease term.

Income Taxes

The Company accounts for income taxes using the liability method in accordance with ASC 740, *Income Taxes*, or ASC 740, which requires that the Company use the asset and liability method of accounting for deferred income taxes and provide deferred income taxes for all significant temporary differences.

The Company has two categories of income tax expense or benefit — current and deferred, as follows:

- · Current income tax expense or benefit consists solely of current taxes payable less applicable tax credits, and
- Deferred income tax expense or benefit is the change in the net deferred income tax asset or liability, excluding amounts charged or credited to accumulated other comprehensive income (loss).

The Company reports some of its revenues and expenses differently for financial statement purposes than for income tax return purposes, resulting in temporary and permanent differences between the Company's financial statements and income tax returns. The tax effects of such temporary differences are recorded as either deferred income tax assets or deferred income tax liabilities in the Company's consolidated balance sheets. The Company measures its deferred income tax assets and deferred income tax liabilities using income tax rates that are currently in effect. The Company believes it is more likely than not that the results of future operations will generate sufficient taxable income which includes the future reversal of existing taxable temporary differences to realize deferred tax assets, net of valuation allowances. In arriving at this conclusion to utilize projections of future profit before tax in its estimate of future taxable income, the Company considered the profit before tax generated in recent years. A valuation allowance is recorded to reduce the net deferred tax assets to an amount that is more-likely-than-not to be realized.

The Company accounts for uncertain tax positions in accordance with ASC 740, which applies to all tax positions related to income taxes. Under ASC 740, tax benefits are recognized when it is more-likely-than-not that a tax position will be sustained upon examination by the authorities. The benefit recognized from a position that has surpassed the more-likely-than-not threshold is the largest amount of benefit that is more than 50% likely to be realized upon settlement.

In accordance with ASC 740 and as discussed further in Note 14, *Income Taxes*, changes to existing net deferred tax assets, valuation allowances, or changes to uncertain tax benefits, are recorded to income tax expense.

Asset Acquisitions

The Company accounts for its acquisitions in accordance with ASC 805, *Business Combinations*, or ASC 805. For third-party acquisitions, ASC 805 requires an acquirer to recognize and measure in its financial statements the identifiable assets acquired, the liabilities assumed and any noncontrolling interest in the acquirer at fair value at the acquisition date. No goodwill is recognized and excess purchase price or negative goodwill are allocated to the acquired assets on a relative fair value basis. For acquisitions that relate to entities under common control, the difference between the cash paid and historical value of the entities' equity is recorded as a distribution/contribution from/to CEG with the offset to noncontrolling interest.

Tax Equity Arrangements

Certain portions of the Company's redeemable noncontrolling interest in subsidiaries and noncontrolling interest represent third-party interests in the net assets under certain tax equity arrangements, which are consolidated by the Company, that have been entered into to finance the cost of solar and wind facilities eligible for certain tax credits. The Company has determined that the provisions in the contractual agreements of these structures represent substantive profit sharing arrangements. Further, the Company has determined that the appropriate methodology for calculating the redeemable noncontrolling interest and noncontrolling interest and noncontrolling interest and noncontrolling interest and noncontrolling interest represent the amounts the investors to the tax equity arrangements would hypothetically receive at each balance sheet date under the liquidation provisions of the contractual agreements, assuming the net assets of the funding structures were liquidated at their recorded amounts determined in accordance with GAAP. The investors' interests in the results of operations of the funding structures are determined as the difference in redeemable noncontrolling interest and noncontrolling interest at the start and end of each reporting period, after taking into account any capital transactions between the structures and the funds' investors. The calculations utilized to apply the HLBV method include estimated calculations of taxable income or losses for each reporting period. In addition, in certain circumstances, the Company and its partners in the tax equity arrangements agree that certain tax benefits are to be utilized outside of the tax equity arrangements, which may result in differences in the amount an investor would hypothetically receive at the initial balance sheet date calculated strictly in accordance with related contractual agreements. These differences are recognized in the consolidated statement of income using a systematic and rational method over the period during which the inves

Redeemable Noncontrolling Interest

To the extent that a third party has the right to redeem their interests for cash or other assets, the Company has included the noncontrolling interest attributable to the third party as a component of temporary equity in the mezzanine section of the consolidated balance sheet. The following table reflects the changes in the Company's redeemable noncontrolling interest balance for the year ended December 31, 2022:

	(In millions)
Balance at December 31, 2021	\$ _
Cash distributions to redeemable noncontrolling interests	(4)
Comprehensive income attributable to redeemable noncontrolling interests	11
Balance at December 31, 2022	\$ 7

Use of Estimates

The preparation of consolidated financial statements in accordance with GAAP requires management to make estimates and assumptions. These estimates and assumptions impact the reported amounts of assets and liabilities and disclosures of contingent assets and liabilities as of the date of the consolidated financial statements. They also impact the reported amounts of net earnings during the reporting periods. Actual results could be different from these estimates.

In recording transactions and balances resulting from business operations, the Company uses estimates based on the best information available. Estimates are used for such items as plant depreciable lives, tax provisions, uncollectible accounts, AROs, acquisition accounting, fair value of financial instruments and legal costs incurred in connection with recorded loss contingencies, among others. In addition, estimates are used to test long-lived assets for impairment and to determine the fair value of impaired assets. As better information becomes available or actual amounts are determinable, the recorded estimates are revised. Consequently, operating results can be affected by revisions to prior accounting estimates.

Reclassification

Certain prior year amounts have been reclassified for comparative purposes.

Recently Adopted Accounting Standards

In March 2020, the FASB issued ASU No. 2020-4, Facilitation of the Effects of Reference Rate Reform on Financial Reporting. The amendments provide for optional expedients and exceptions for applying GAAP to contracts, hedging relationships and other transactions affected by reference rate reform if certain criteria are met. These amendments apply only to contracts that reference LIBOR or another reference rate expected to be discontinued because of reference rate reform, which affects certain of the Company's debt and interest rate swap agreements. The guidance is effective for all entities as of March 12, 2020 through December 31, 2022. In December 2022, the FASB issued ASU No. 2022-6, Deferral of the Sunset Date of Reference Rate Reform, to extend the end of the transition period to December 31, 2024. As of December 31, 2022, the Company intends to apply the amendments to all its eligible contract modifications, where applicable, no later than June 30, 2023, the LIBOR cessation date. Additionally, the Company has not elected any optional expedients provided in the standard.

Effective January 1, 2021, the Company adopted ASU No. 2019-12, *Income Taxes (Topic 740): Simplifying the Accounting for Income Taxes.* The amendments in this ASU simplify the accounting for income taxes by removing certain exceptions to the general principles in Topic 740, Income Taxes. The amendments also improve consistent application of and simplify GAAP for other areas of Topic 740 by clarifying and amending existing guidance. Adoption of the new standard did not have a material impact on the Company's consolidated financial statements.

Note 3 — Acquisitions and Dispositions

Acquisitions

As further described in Note 2, Summary of Significant Accounting Policies, the Company records the assets acquired and liabilities assumed at acquisition-date fair value, except in the case of acquisitions under common control by CEG, for which assets acquired and liabilities assumed are recorded at historical cost on the acquisition date, which in certain circumstances represent the acquired cost.

The fair value of property, plant and equipment for third-party acquisitions was determined primarily based on an income method using discounted cash flows and validated using a cost approach based on the replacement cost of the assets less economic depreciation. This methodology was utilized as the forecasted cash flows incorporate specific attributes of each asset including age, useful life, equipment condition and technology. The fair value of intangible assets was determined utilizing a variation of the income approach determined by discounting incremental cash flows associated with the contracts to present value. Primary assumptions utilized included estimates of generation, contractual prices, operating expenses and the weighted average cost of capital reflective of a market participant. These assumptions are considered to be a Level 3 measurement as defined in ASC 820, as they utilize inputs that are not observable in the market.

Daggett 3 Drop Down — On February 17, 2023, Daggett Solar Investment LLC, a subsidiary of the Company, acquired the Class A membership interests in Daggett Renewable Holdco LLC from Clearway Renew LLC, a subsidiary of CEG, for cash consideration of \$21 million. Simultaneously, Daggett Renewable Holdco LLC acquired Daggett TargetCo LLC, the indirect owner of the Daggett 3 solar project, a 300 MW solar project with matching storage capacity that is currently under construction and located in San Bernardino, California. Daggett Renewable Holdco LLC is a partnership between the Company and a third-party investor. The third-party investor also paid cash consideration of \$129 million, which was utilized to acquire the Class B membership interests in Daggett Renewable Holdco LLC. Daggett TargetCo LLC consolidates, as the direct owner of the primary beneficiary, a tax equity fund, Daggett Te Holdco LLC, which holds the Daggett 3 solar project. Daggett 3 has PPAs with investment-grade counterparties that have a 15-year weighted average contract duration that will commence when the project reaches commercial operations, which is expected to occur in the first half of 2023. The acquisition was funded with existing sources of liquidity.

Waiawa Drop Down — On October 3, 2022, the Company, through its indirect subsidiary, Lighthouse Renewable Holdco LLC, acquired Waiawa BL Borrower Holdco LLC, the indirect owner of the Waiawa solar project, a 36 MW solar project with matching storage capacity located in Honolulu, Hawaii, from Clearway Renew LLC for cash consideration of \$20 million. Lighthouse Renewable Holdco LLC is a partnership between the Company and a third-party investor. The third-party investor also contributed cash consideration of \$12 million, which was utilized to acquire their portion of the acquired entity. Waiawa BL Borrower Holdco LLC consolidates, as the direct owner of the primary beneficiary, a tax equity fund, Waiawa TE Holdco LLC, which directly holds the Waiawa solar project, as further described in Note 5, Investments Accounted for by the Equity Method and Variable Interest Entities. Waiawa has a 20-year PPA with an investment-grade utility that commenced in January 2023. The Waiawa solar project is reflected in the Company's Renewables segment and the acquisition was funded with existing sources of liquidity. The acquisition was determined to be an asset acquisition and the Company consolidates Waiawa on a prospective basis in its financial statements. The assets and liabilities transferred to the Company relate to interests under common control and were recorded at historical cost in accordance with ASC 805-50, Business Combinations - Related Issues. The sum of the cash paid of \$20 million and the historical cost of the Company's net liabilities assumed of \$1 million was recorded as an adjustment to CEG's noncontrolling interest balance. In addition, the Company reflected \$16 million of the Company's purchase price, which was contributed back to the Company by CEG to pay down the acquired long-term debt, in the line item distributions to CEG, net of contributions, in the consolidated statement of stockholders' equity.

The following is a summary of assets and liabilities transferred in connection with the acquisition as of October 3, 2022:

(In millions)	Waiawa	
Other current and non-current assets	\$	7
Property, plant and equipment		118
Total assets acquired		125
Long-term debt (a)		102
Other current and non-current liabilities		24
Total liabilities assumed		126
Net liabilities assumed	\$	(1)

⁽a) Includes a \$22 million construction loan, \$26 million sponsor equity bridge loan and \$55 million tax equity bridge loan, offset by \$1 million in unamortized debt issuance costs. The sponsor equity bridge loan was repaid at acquisition date, along with \$2 million in associated fees, utilizing \$12 million from the cash equity investor, as well as \$16 million of the Company's purchase price, which was contributed back to the Company by CEG. Also at acquisition date, the tax equity investor contributed \$17 million into escrow, which is included in restricted cash on the Company's consolidated balance sheet at December 31, 2022. The tax equity investor will contribute an additional \$41 million when the project reaches substantial completion, which will be utilized, along with the \$17 million in escrow, to repay the \$55 million tax equity bridge loan. The project is expected to reach substantial completion in the first half of 2023.

Capistrano Wind Portfolio Acquisition — On August 22, 2022, the Company, through its wholly-owned indirect subsidiary, Capistrano Portfolio Holdco LLC, acquired the Capistrano Wind Portfolio from Capistrano Wind Partners LLC, an indirect subsidiary of CEG, for a base purchase price of approximately \$255 million, less working capital adjustments in the net amount of approximately \$16 million, representing total net consideration of approximately \$239 million. Concurrent with the acquisition, the Company also entered into a development agreement with Clearway Renew LLC, whereby Clearway Renew LLC paid \$10 million to the Company at acquisition date for an exclusive right to develop, construct and repower the projects in the Capistrano Wind Portfolio, which was utilized to partially fund the acquisition of the Capistrano Wind Portfolio. The Capistrano Wind Portfolio consists of five wind projects located in Texas, Nebraska and Wyoming with a combined capacity of 413 MW that reached commercial operations between 2008 and 2012. The assets within the portfolio sell power under PPAs with investment-grade counterparties that have a weighted average remaining contract duration of approximately 9 years. The Capistrano Wind Portfolio operations are reflected in the Company's Renewables segment and the acquisition was funded with existing sources of liquidity. The acquisition was determined to be an asset acquisition and the Company consolidates the Capistrano Wind Portfolio on a prospective basis in its financial statements. The assets and liabilities transferred to the Company relate to interests under common control and were transferred at historical cost in accordance with ASC 805-50, Business Combinations - Related Issues, which reflects GIP's basis. The difference between the historical cost of the Company's net assets acquired of \$250 million, less the sum of the cash paid of \$239 million and the \$4 million in accumulated other comprehensive income transferred to the Company, was recorded as an adjustment to CEG's no

The following is a summary of assets and liabilities transferred in connection with the acquisition as of August 22, 2022:

(In millions)	Capistrano Wind Portfolio	
Other current and non-current assets (a)	\$	39
Property, plant and equipment, net		147
Intangible assets for power purchase agreements		237
Right-of-use-assets, net		27
Total assets acquired		450
Long-term debt		162
Long-term lease liabilities		28
Other current and non-current liabilities		10
Total liabilities assumed		200
Net assets acquired	\$	250

⁽a) Includes cash of \$12 million and restricted cash of \$4 million

Mililani I Drop Down — On March 25, 2022, the Company, through its indirect subsidiary, Lighthouse Renewable Holdco LLC, acquired Mililani BL Borrower Holdco LLC, the indirect owner of the Mililani I solar project, a 39 MW solar project with matching storage capacity located in Honolulu, Hawaii, from Clearway Renew LLC for cash consideration of \$22 million. Lighthouse Renewable Holdco LLC is a partnership between the Company and a third-party investor. The third-party investor also contributed cash consideration of \$14 million utilized to acquire their portion of the acquired entity. Mililani BL Borrower Holdco LLC consolidates, as the direct owner of the primary beneficiary, a tax equity fund, Mililani TE Holdco LLC, which directly holds the Mililani I solar project, as further described in Note 5, Investments Accounted for by the Equity Method and Variable Interest Entities. Mililani I has a 20-year PPA with an investment-grade utility that commenced in July 2022. The Mililani I operations are reflected in the Company's Renewables segment and the acquisition was funded with existing sources of liquidity. The acquisition was determined to be an asset acquisition and the Company consolidates Mililani I on a prospective basis in its financial statements. The assets and liabilities transferred to the Company relate to interests under common control and were recorded at historical cost in accordance with ASC 805-50, Business Combinations - Related Issues. The sum of the cash paid of \$22 million and the historical cost of the Company's purchase price, which was contributed back to the Company by CEG to pay down the acquired long-term debt, in the line item distributions to CEG, net of contributions, in the consolidated statement of stockholders' equity.

The following is a summary of assets and liabilities transferred in connection with the acquisition as of March 25, 2022:

(In millions)	Mililani I
Other current and non-current assets	\$ 2
Property, plant and equipment	118
Right-of-use-assets	
Total assets acquired	139
Long-term debt (a)	100
Long-term lease liabilities	20
Other current and non-current liabilities	27
Total liabilities assumed	147
Net liabilities assumed	\$ (8)

⁽a) Includes a \$16 million construction loan, \$27 million sponsor equity bridge loan and \$60 million tax equity bridge loan, offset by \$3 million in unamortized debt issuance costs. The sponsor equity bridge loan was repaid at acquisition date, along with \$2 million in associated fees, utilizing \$14 million from the cash equity investor, as well as \$15 million of the Company's purchase price, which was contributed back to the Company by CEG. Also at acquisition date, the tax equity investor contributed \$18 million into escrow, which was included in restricted cash on the Company's consolidated balance sheet. On December 7, 2022, when the project reached substantial completion, the tax equity investor contributed an additional \$11 million, which was utilized, along with the \$18 million in escrow, to repay the \$60 million tax equity bridge loan, to fund \$7 million in construction completion reserves and to pay \$4 million in

Black Rock Drop Down — On December 29, 2021, the Company, through its indirect subsidiary Lighthouse Renewable Holding Sub LLC, acquired the Class B membership interests in Black Rock Wind Holding LLC from Clearway Renew LLC for \$60 million in cash consideration, \$37 million of which was paid on December 29, 2021 with the remaining \$23 million paid in February 2022 after all remaining turbines were operational. Lighthouse Renewable Holding Sub LLC is a wholly-owned subsidiary of Lighthouse Renewable Holdco LLC, which is a partnership between the Company and a third-party investor. The third-party investor also contributed cash consideration utilized to acquire their portion of the Class B membership interests. The Class A membership interests in Black Rock Wind Holding LLC were acquired by another third-party investor in 2020, which sold their interest back to the Company on March 31, 2022. Black Rock Wind Holding LLC, through its wholly-owned subsidiary, Black Rock Class B Holdco LLC, is the primary beneficiary and consolidates its interests in a tax equity fund, Black Rock TE Holdco LLC, that holds the Black Rock wind project, a 115 MW utility scale wind project located in Mineral County and Grant County, West Virginia, which achieved commercial operations in December 2021, as further described in Note 5, Investments Accounted for by the Equity Method and Variable Interest Entities. A majority of the project's output is backed by contracts with investment-grade counterparties with a 15-year weighted average contract life. The Black Rock operations are reflected in the Company's Renewables segment and the acquisition was funded with existing sources of liquidity. The acquisition was determined to be an asset acquisition and not a business combination, therefore the Company consolidated the financial information for Black Rock on a prospective basis. The assets and liabilities transferred to the Company relate to interests under common control and were recorded at historical cost in accordance with ASC 805-50,

The following is a summary of assets and liabilities transferred in connection with the acquisition as of December 29, 2021:

(In millions)	Black Rock
Current assets (a)	\$ 36
Property, plant and equipment	178
Right-of-use-assets	7
Other non-current assets	2
Total assets acquired	223
Long-term debt (b)	186
Long-term lease liabilities	7
Other current and non-current liabilities	11
Total liabilities assumed (c)	204
Net assets acquired	\$ 19

⁽a) Includes \$35 million reserved for project completion costs included in restricted cash on the Company's balance sheet at acquisition date, which is included within the \$133 million contributed by CEG described above.

Mesquite Sky Drop Down — On December 17, 2021, the Company, through its indirect subsidiary Lighthouse Renewable Holdco 2 LLC, acquired the Class B membership interests of Mesquite Sky Holding LLC from Clearway Renew LLC for \$61 million in cash consideration. Lighthouse Renewable Holdco 2 LLC is a partnership between the Company and a third-party investor. The third-party investor also contributed cash consideration utilized to acquire their portion of the Class B membership interests. The Class A membership interests of Mesquite Sky Holding LLC were acquired by another third-party investor in 2020, which sold their interest back to the Company on March 18, 2022. Mesquite Sky Holding LLC, through its wholly-owned subsidiary, Mesquite Sky Class B Holdco LLC, is the primary beneficiary and consolidates its interests in a tax equity fund, Mesquite Sky TE Holdco LLC, that holds the Mesquite Sky wind project, a 340 MW utility scale wind project located in Callahan County, Texas, which achieved commercial operations in December 2021, as further described in Note 5, Investments Accounted for by the Equity Method and Variable Interest Entities. A majority of the project's output is backed by contracts with investment-grade counterparties with a 12-year weighted average contract life. The Mesquite Sky operations are reflected in the Company's Renewables segment and the acquisition was funded with existing sources of liquidity. The acquisition was determined to be an asset acquisition and not a business combination, therefore the Company consolidated the financial information for Mesquite Sky on a prospective basis. The assets and liabilities transferred to the Company relate to interests under common control and were recorded at historical cost in accordance with ASC 805-50, Business Combinations - Related Issues. The sum of the cash paid of \$61 million and the historical cost of the Company's net liabilities assumed of \$7 million was recorded as an adjustment to CEG's noncontrolling interest balance. The difference bet

⁽b) Repaid at acquisition date utilizing \$56 million contributed by the tax equity investor, \$36 million from the cash equity investor and \$61 million contributed by CEG, all recorded as contributions in noncontrolling interest, as well as \$37 million of the Company's acquisition price. Of the \$190 million contributed, \$186 million was utilized to pay down the acquired debt and \$4 million was utilized to pay associated fees. The \$61 million contributed by CEG and the Company's initial acquisition price of \$37 million are also included within the \$133 million contributed by CEG described above.

⁽c) Total liabilities assumed excludes amounts due to CEG as of the acquisition date for the remaining turbines that became operational in January 2022. The liabilities totaled \$83 million, of which \$59 million was received from the tax equity and cash equity investors and was held in escrow accounts as of the acquisition date.

The following is a summary of assets and liabilities transferred in connection with the acquisition as of December 17, 2021:

(In millions)	Mesqu	ite Sky
Current assets (a)	\$	46
Property, plant and equipment		377
Right-of use assets		45
Other non-current assets		7
Total assets acquired		475
Long-term debt (b)		355
Long-term lease liabilities		45
Derivative liabilities		43
Other current and non-current liabilities		39
Total liabilities assumed (c)		482
Net liabilities assumed	\$	(7)

⁽a) Includes \$44 million reserved for project completion costs included in restricted cash on the Company's balance sheet at acquisition date, which is included within the \$52 million contributed by CEG described above.

Utah Solar Portfolio Acquisition — On December 1, 2021, the Company acquired the remaining 50% equity interest in the Utah Solar Portfolio from Dominion Solar Projects III, Inc., for approximately \$335 million before working capital and purchase price adjustments in the net amount of \$5 million, representing total net consideration of \$330 million. The Utah Solar Portfolio consists of seven utility-scale solar farms located in Utah, representing 530 MW of capacity. The assets within the portfolio sell power subject to 20-year PPAs with PacifiCorp that have approximately 15 years remaining under the agreements. Following the close of the transaction, the Company owns 100% of the membership interests in the Utah Solar Portfolio and consolidates the Utah Solar Portfolio. The Utah Solar Portfolio operations are included in the Company's Renewables segment. The acquisition was determined to be an asset acquisition and the cash consideration of \$330 million, net of restricted cash acquired of \$8 million, represented a net cash outflow of \$322 million, which was allocated to the fair value of the assets acquired and liabilities assumed on the acquisition date. The acquisition was funded with the borrowings under the Bridge Loan Agreement, as described in Note 10, Long-term Debt.

The following is a summary of assets and liabilities transferred in connection with the acquisition as of December 1, 2021:

(In millions)	Utah S	Solar Portfolio
Current assets	\$	20
Property, plant and equipment		258
Intangible assets for power purchase agreement		302
Other intangible assets		4
Right-of use assets		163
Total assets acquired		747
Long-term lease liabilities		163
Other current and non-current liabilities		24
Total liabilities assumed	•	187
Equity method investment removed		(230)
Net assets acquired	\$	330

⁽b) Repaid at acquisition date utilizing \$241 million contributed by the tax equity investor and \$107 million contributed by the cash equity investor, both recorded as contributions in noncontrolling interest, as well as the Company's \$61 million acquisition price. Of the \$409 million contributed, \$355 million was utilized to pay down the acquired debt and \$1 million was utilized to pay associated fees. The remaining \$53 million was distributed to CEG for the acquisition. The net of the Company's \$61 million acquisition price and the distribution to CEG of \$53 million are included within the \$52 million contributed by CEG described above.

⁽c) Total liabilities assumed excludes amounts due to CEG as of the acquisition date of \$6 million, of which \$5 million was received from the tax equity and cash equity investors and was held in escrow accounts as of the acquisition date

Mt. Storm Wind Acquisition — On April 23, 2021, the Company acquired 100% of the equity interests in NedPower Mount Storm LLC, or Mt. Storm, from Castleton Commodities International for approximately \$96 million before working capital and purchase price adjustments in the net amount of \$4 million, representing a total net consideration of \$100 million. Mt. Storm is a 264 MW wind project located in Grant County, West Virginia. Mt. Storm has a 10-year energy hedge with an investment-grade counterparty. The acquisition was determined to be an asset acquisition and the purchase price was allocated to the fair value of the assets acquired and liabilities assumed on the acquisition date as follows:

(In millions)	Mt. Storm
Current assets	\$
Property, plant and equipment	108
Other non-current assets	2
Total assets acquired	113
Derivative instruments	9
Other current and non-current liabilities	4
Total liabilities assumed	13
Net assets acquired	\$ 100

Agua Caliente Acquisition — On February 3, 2021, the Company acquired an additional 35% equity interest in the Agua Caliente solar project from NRG for \$202 million. Agua Caliente is a 290 MW solar project located in Dateland, Arizona in which Clearway previously owned a 16% equity interest. The project has a 25-year PPA with PG&E, with approximately 17 years remaining under the agreement. Following the close of the transaction, the Company owns a 51% equity interest in Agua Caliente. The Agua Caliente operations are included in the Company's Renewables segment. The acquisition was determined to be an asset acquisition and the cash consideration of \$202 million, net of restricted cash acquired of \$91 million, represented a net cash outflow of \$111 million, which was allocated to the fair value of the assets acquired and liabilities assumed on the acquisition date. A third-party investor holds the remaining 49% equity interest in Agua Caliente, which is reflected in noncontrolling interest at fair value at the acquisition date.

The following is a summary of assets and liabilities obtained in connection with the acquisition as of February 3, 2021:

(In millions)	Agu	a Caliente
Restricted cash	\$	91
Property, plant and equipment		154
Intangible asset for power purchase agreement		1,022
Other current assets		9
Total assets acquired		1,276
Long-term debt		716
Other current and non-current liabilities		5
Total liabilities assumed		721
Noncontrolling interest		273
Equity method investment removed		(80)
Net assets acquired less noncontrolling interest	\$	202

Rattlesnake Drop Down — On January 12, 2021, the Company acquired CEG's equity interest and a third-party investor's minority interest in CWSP Rattlesnake Holding, LLC for \$132 million in cash consideration. CWSP Rattlesnake Holding LLC indirectly consolidates the Rattlesnake wind project, a 160 MW wind facility with 144 MW of deliverable capacity in Adams County, Washington, as further described in Note 5, Investments Accounted for by the Equity Method and Variable Interest Entities. The project has a 20-year PPA with Avista Corporation, which began when the facility reached commercial operations in December 2020. The Rattlesnake operations are included in the Company's Renewables segment. The acquisition was determined to be an asset acquisition and not a business combination, therefore, the Company consolidated the financial information for Rattlesnake on a prospective basis. The assets and liabilities transferred to the Company relate to interests under common control and were recorded at historical cost in accordance with ASC 805-50, Business Combinations - Related Issues. The difference between the cash paid of \$132 million and the historical cost of the Company's acquired interests of \$14 million was recorded as an adjustment to CEG's noncontrolling interest balance.

The following is a summary of assets and liabilities transferred in connection with the acquisition as of January 12, 2021:

(In millions)	Rat	Rattlesnake		
Current assets	\$	8		
Property, plant and equipment		200		
Right-of-use assets		12		
Total assets acquired		220		
Long-term debt (a)		176		
Long-term lease liabilities		12		
Other current and non-current liabilities		18		
Total liabilities assumed		206		
Net assets acquired	\$	14		

⁽a) Repaid at acquisition date utilizing \$107 million contributed by tax equity investor and \$103 million contributed by CEG, both recorded as contributions in noncontrolling interest. Of the \$210 million contributed, \$176 million was utilized to pay down the acquired debt, \$29 million was utilized to fund project reserve accounts and \$5 million was utilized to pay associated fees.

Dispositions

Kawailoa Sale — On August 1, 2022, the Company sold 100% of its Class A membership interests in the Kawailoa Partnership to Clearway Renew LLC for cash proceeds of \$9 million, which equals the Company's initial investment. The Kawailoa Partnership is a partnership that consolidates, through its 51% controlling majority interest, a lower-level partnership that is 49% owned by a third-party investor, and which consolidates the Kawailoa solar project through its ownership of a controlling interest in the tax equity fund that holds the project, as further described in Note 5, Investments Accounted for by the Equity Method and Variable Interest Entities. The assets and liabilities transferred to Clearway Renew LLC relate to interests under common control and were transferred at historical cost in accordance with ASC 805-50, Business Combinations - Related Issues. This resulted in the Company removing \$69 million from noncontrolling interest related to the Kawailoa Partnership at the time of sale. Noncontrolling interests prior to the sale include the interests of the third-party investor, tax equity investor and Clearway Renew LLC.

Thermal Disposition — On May 1, 2022, the Company completed the sale of 100% of its interests in the Thermal Business to KKR for net proceeds of approximately \$1.46 billion, inclusive of working capital adjustments, which excludes approximately \$1.8 million in transaction expenses that were incurred in connection with the disposition. The Thermal Disposition resulted in a gain on sale of business of approximately \$1.29 billion, which is net of the \$18 million in transaction expenses referenced above. The proceeds from the sale were utilized to repay certain borrowings outstanding as further described in Note 10, Long-term Debt, with the remaining proceeds invested in short-term investments classified as cash and cash equivalents on the Company's consolidated balance sheet as of September 30, 2022. Effective with the approval by the Board of Directors and signing of the agreement to sell the Thermal Business on October 22, 2021, the Company concluded that all entities that are included within the Thermal Business would be treated as held for sale on a prospective basis, thus the assets and liabilities were reported as separate held for sale in terms on the Company's consolidated balance sheet as of December 31, 2021. As of December 31, 2021, property, plant and equipment represented 78% and intangible assets represented 9% of assets classified as held for sale while long-term debt represented 85% of liabilities classified as held for sale. The Company's Thermal segment is comprised solely of the Thermal Business's results of operations.

Note 4 — Property, Plant and Equipment

The Company's major classes of property, plant, and equipment were as follows:

	December 31, 2022		D	ecember 31, 2021	Depreciable Lives
		(In millions)			
Facilities and equipment	\$	9,992	\$	9,747	3 - 40 Years
Land and improvements		293		320	
Construction in progress (a)		160		84	
Total property, plant and equipment		10,445		10,151	
Accumulated depreciation		(3,024)		(2,501)	
Net property, plant and equipment	\$	7,421	\$	7,650	

⁽a) As of December 31, 2022 and 2021, construction in progress includes \$17 million and \$15 million, respectively, of capital expenditures that relate to prepaid long-term service agreements in the Conventional segment.

Depreciation expense related to property, plant and equipment during the years ended December 31, 2022, 2021 and 2020 was \$502 million, \$499 million and \$420 million, respectively. The Company accelerated depreciation of the Pinnacle wind project in connection with the repowering project, which resulted in additional depreciation expense in the amount of \$34 million in 2021.

The Company recorded long-lived asset impairments during each of the years ended December 31, 2022 and December 31, 2021, as further described in Note 9, Asset Impairments.

Note 5 — Investments Accounted for by the Equity Method and Variable Interest Entities

Equity Method Investments

The Company's maximum exposure to loss as of December 31, 2022 is limited to its equity investment in the unconsolidated entities, as further summarized in the table below:

Name	Economic Interest	Investment Balance
		(In millions)
Avenal	50% \$	9
Desert Sunlight	25%	235
Elkhorn Ridge	66.7%	22
GenConn (a)	50%	82
San Juan Mesa	75%	16
	\$	364

⁽a) GenConn is a variable interest entity.

As of December 31, 2022 and 2021, the Company had \$19 million and \$14 million, respectively, of undistributed earnings from its equity method investments.

The Company acquired its interest in Desert Sunlight on June 30, 2015, for \$285 million, which resulted in a difference between the purchase price and the basis of the acquired assets and liabilities of \$181 million. The difference is attributable to the fair value of the property, plant and equipment and power purchase agreements. The Company is amortizing the related basis differences to equity in earnings of unconsolidated subsidiaries over the related useful life of the underlying assets acquired. As of December 31, 2022, the carrying value of the basis difference is \$129 million.

The Company's pro-rata share of non-recourse debt held by unconsolidated affiliates was \$325 million as of December 31, 2022.

The following tables present summarized financial information for the Company's equity method investments:

		Year Ended December 31,			
	2022		2021	2020	-
Income Statement Data:			(In millions)		
GenConn					
Operating revenues	\$	50 \$		\$	60
Operating income		16	22		26
Net income		7	13		17
Desert Sunlight					
Operating revenues		203	205		209
Operating income		137	146		142
Net income		114	112		88
Other (a) (b)					
Operating revenues		52	49		299
Operating income		18	16		138
Net income		15	13		60
			As of Deco		
			2022	2021	
Balance Sheet Data:			(In mi	llions)	
GenConn					
Current assets		\$		\$	38
Non-current assets			312		328
Current liabilities			16		15
Non-current liabilities			170		178
Desert Sunlight					
Current assets			79		131
Non-current assets			1,175		1,228
Current liabilities			61		64
Non-current liabilities			824		904
Other (a)					
Current assets			22		26
Non-current assets			157		172
Current liabilities			12		24
Non-current liabilities			91		98

⁽a) Includes Avenal, Elkhorn Ridge, San Juan Mesa, DGPV Holdco 1, DGPV Holdco 2 and DGPV Holdco 3. DGPV Holdco 1, DGPV Holdco 3 were consolidated by the Company during 2020 and are therefore only included in the summarized income statement data for the year ended December 31, 2020.

Variable Interest Entities, or VIEs

Entities that are Consolidated

The Company has a controlling financial interest in certain entities which have been identified as VIEs under ASC 810, Consolidations. These arrangements are primarily related to tax equity arrangements entered into with third parties in order to monetize certain tax credits associated with wind and solar facilities. The Company also has a controlling financial interest in certain partnership arrangements with third-party investors, which also have been identified as VIEs. Under the Company's arrangements that have been identified as VIEs, the third-party investors are allocated earnings, tax attributes and distributable cash in accordance with the respective limited liability company agreements. Many of these arrangements also provide a mechanism to facilitate achievement of the investor's specified return by providing incremental cash distributions to the investor at a specified date if the specified return has not yet been achieved.

⁽b) On February 3, 2021, the Company acquired an additional 35% equity interest in Agua Caliente and removed its equity investment in Agua Caliente and, on December 1, 2021, the Company acquired the remaining 50% equity investment in the Utah Solar Portfolio and removed its equity investment in the Utah Solar Portfolio are excluded from the summarized income statement data for the years ended December 31, 2022 and December 31, 2021.

The following is a summary of significant activity during 2022 related to the Company's consolidated VIEs:

Lighthouse Renewable Holdco LLC — The Company, through its indirect, wholly-owned subsidiary, Lighthouse Renewable Class A LLC, holds the Class A membership interests of Lighthouse Renewable Holdco LLC, while a third-party investor holds the Class B membership interests. The Company consolidates Lighthouse Renewable Holdco LLC, which is a VIE, as the Company is the primary beneficiary, through its role as managing member.

In addition, Lighthouse Renewable Holdco LLC indirectly holds the Class B membership interests in several tax equity funds, including Mesquite Star Tax Equity Holdco LLC, Black Rock TE Holdco LLC, Mililani TE Holdco LLC and Waiawa TE Holdco LLC, as further described below.

As described in Note 3, Acquisitions and Dispositions, on March 25, 2022, Lighthouse Renewable Holdco LLC acquired Mililani BL Borrower Holdco LLC, the indirect owner of the Class B membership interests of a tax equity fund, Mililani TE Holdco LLC, that holds the Mililani I solar project. Mililani BL Borrower Holdco LLC consolidates Mililani TE Holdco LLC, which is a VIE, as it is the primary beneficiary through its role as managing member. The Class A membership interests are held by a tax equity investor and are reflected as noncontrolling interest on the Company's consolidated balance sheet. The third-party investor in Lighthouse Renewable Holdco LLC also acquired and contributed an interest in Mililani BL Borrower Holdco LLC to Lighthouse Renewable Holdco LLC. The Company recorded the related noncontrolling interest at historical carrying amount, with the offset to additional paid-in capital.

As described in Note 3, *Acquisitions and Dispositions*, on October 3, 2022, Lighthouse Renewable Holdco LLC acquired Waiawa BL Borrower Holdco LLC, the indirect owner of the Class B membership interests of a tax equity fund, Waiawa TE Holdco LLC, that holds the Waiawa solar project. Waiawa BL Borrower Holdco LLC consolidates Waiawa TE Holdco LLC, which is a VIE, as it is the primary beneficiary through its role as managing member. The Class A membership interests are held by a tax equity investor and are reflected as noncontrolling interest on the Company's consolidated balance sheet. The third-party investor in Lighthouse Renewable Holdco LLC also acquired and contributed an interest in Waiawa BL Borrower Holdco LLC to Lighthouse Renewable Holdco LLC. The Company recorded the related noncontrolling interest at historical carrying amount, with the offset to additional paid-in capital.

Kawailoa Partnership — As described in Note 3, Acquisitions and Dispositions, on August 1, 2022, the Company sold 100% of its Class A membership interests in Kawailoa Solar Partnership LLC, or the Kawailoa Partnership, to Clearway Renew LLC. Prior to the sale, the Kawailoa Partnership owned 51% of the Kawailoa solar project, with the remaining 49% owned by a third-party investor. The Kawailoa Partnership consolidated the Kawailoa solar project through its ownership of the Class B membership interests and role as managing member in Kawailoa Solar Holdings LLC, a tax equity fund, which owns the Kawailoa solar project. The Class A membership interests in Kawailoa Solar Holdings LLC are held by a tax equity investor and were reflected as noncontrolling interest on the Company's consolidated balance sheet. The Company, as the Class A member, was the primary beneficiary through its role as managing member and consolidated the Kawailoa Partnership.

Summarized financial information for the Company's consolidated VIEs consisted of the following as of December 31, 2022:

(In millions)	Alta TE Holdco	Buckthorn Holdings, LLC	DGPV Funds (a)	Langford TE Partnership LLC	Lighthouse Renewable Holdco LLC (b)	Lighthouse Renewable Holdco 2 LLC ^(c)
Other current and non-current assets	\$ 51	\$ 2	\$ 75	\$ 13	\$ 134	\$ 49
Property, plant and equipment	306	194	493	123	828	358
Intangible assets	200	<u>=</u> _	14	2		
Total assets	557	196	582	138	962	407
Current and non-current liabilities	38	11	66	53	364	134
Total liabilities	38	11	66	53	364	134
Noncontrolling interest	39	29	13	59	487	230
Net assets less noncontrolling interests	\$ 480	\$ 156	\$ 503	\$ 26	\$ 111	\$ 43

⁽a) DGPV Funds is comprised of Clearway & EFS Distributed Solar LLC, DGPV Fund 4 LLC, Golden Puma Fund LLC, Renew Solar CS4 Fund LLC and Chestnut Fund LLC, which are all tax equity funds.

⁽b) Lighthouse Renewable Holdco LLC consolidates Mesquite Star Tax Equity Holdco LLC, Black Rock TE Holdco LLC, Mililani TE Holdco LLC and Waiawa TE Holdco LLC, which are consolidated VIEs.

^(c) Lighthouse Renewable Holdco 2 LLC consolidates Mesquite Sky TE Holdco LLC, which is a consolidated VIE.

(In millions)	Oahu Solar LLC	Pinnacle Repowering TE Holdco	Rattlesnake TE Holdco LLC	Rosie TargetCo LLC	Wildorado TE Holdco	Other (a)
Other current and non-current assets	\$ 39	\$ 9	\$ 13	\$ 43	\$ 20	\$ 15
Property, plant and equipment	164	102	185	238	209	154
Intangible assets		16	<u></u>			1
Total assets	203	127	198	281	229	170
Current and non-current liabilities	22	5	17	101	18	69
Total liabilities	22	5	17	101	18	69
Noncontrolling interest	26	43	91	133	110	70
Net assets less noncontrolling interests	\$ 155	\$ 79	\$ 90	\$ 47	\$ 101	\$ 31

⁽a) Other is comprised of Elbow Creek TE Holdco and Spring Canyon TE Holdco projects.

Note 6 — Fair Value of Financial Instruments

Fair Value Accounting under ASC 820

ASC 820 establishes a fair value hierarchy that prioritizes the inputs to valuation techniques used to measure fair value into three levels as follows:

- · Level 1—quoted prices (unadjusted) in active markets for identical assets or liabilities that the Company has the ability to access as of the measurement date.
- Level 2—inputs other than quoted prices included within Level 1 that are directly observable for the asset or liability or indirectly observable through corroboration with observable market data.
- · Level 3—unobservable inputs for the asset or liability only used when there is little, if any, market activity for the asset or liability at the measurement date.

In accordance with ASC 820, the Company determines the level in the fair value hierarchy within which each fair value measurement in its entirety falls, based on the lowest level input that is significant to the fair value measurement.

For cash and cash equivalents, restricted cash, accounts receivable — trade, accounts payable — trade, accounts payable — affiliates and accrued expenses and other current liabilities, the carrying amounts approximates fair value because of the short-term maturity of those instruments and are classified as Level 1 within the fair value hierarchy.

The carrying amounts and estimated fair values of the Company's recorded financial instruments not carried at fair market value or that do not approximate fair value are as follows:

		As of December 31, 2022			As of December 31, 2021				
	_	Carrying Amoun	t		Fair Value	С	Carrying Amount		Fair Value
	_	(In millions)							
Liabilities:									
Long-term debt, including current portion (a)	\$	6,8	74	\$	6,288	\$	7,782	\$	7,997

⁽a) Excludes net debt issuance costs, which are recorded as a reduction to long-term debt on the Company's consolidated balance sheets.

The fair value of the Company's publicly-traded long-term debt is based on quoted market prices and is classified as Level 2 within the fair value hierarchy. The fair value of debt securities, non-publicly traded long-term debt and certain notes receivable of the Company are based on expected future cash flows discounted at market interest rates, or current interest rates for similar instruments with equivalent credit quality and are classified as Level 3 within the fair value hierarchy. The following table presents the level within the fair value hierarchy for long-term debt, including current portion as of December 31, 2022 and 2021:

	As of Decen	iber 31, 2022		As of December 31, 2021			
	Level 2	Level 3		Level 2	Level 3		
		(In r	nillions)				
\$	1,834	\$ 4,454	\$	2,159	\$	5,838	

Recurring Fair Value Measurements

The Company records its derivative assets and liabilities at fair market value on its consolidated balance sheets. The following table presents assets and liabilities measured and recorded at fair value on the Company's consolidated balance sheets on a recurring basis and their level within the fair value hierarchy:

		As of December 31, 2	022	As of December 31, 2021				
	Fair	Value	Fair Value (a)	Fair V	alue		Fair Value (a)	
(In millions)	Lev	el 2 ^(b)	Level 3	Leve	12	Level 3		
Derivative assets	·							
Interest rate contracts	\$	89 \$	_	\$	6	\$	_	
Other financial instruments (c)		_	17		_		25	
Total assets	\$	89 \$	17	\$	6	\$	25	
Derivative liabilities								
Commodity contracts	\$	— \$	353	\$	_	\$	179	
Interest rate contracts		_	_		63		_	
Total liabilities	\$	<u> </u>	353	\$	63	\$	179	

⁽a) There were no derivative assets classified as Level 1 or Level 3 and no liabilities classified as Level 1 as of December 31, 2022 and December 31, 2021.

The following table reconciles the beginning and ending balances for instruments that are recognized at fair value in the consolidated financial statements using significant unobservable inputs:

	Year ended	December 31,
	2022	2021
(In millions)	Fair Value Measurement Using Sign	ificant Unobservable Inputs (Level 3)
Beginning balance	\$ (154)	\$ (15)
Settlements	61	60
Contracts acquired	_	(52)
Additions due to loss of NPNS exception	(22)	<u> </u>
Total losses for the period included in earnings	 (221)	(147)
Ending balance	\$ (336)	\$ (154)
Change in unrealized losses included in earnings for derivatives and other financial instruments held as of December 31,	\$ (221)	\$ (147)

Derivative and Financial Instruments Fair Value Measurements

The Company's contracts are non-exchange-traded and valued using prices provided by external sources. The Company uses quoted observable forward prices to value its energy contracts. To the extent that observable forward prices are not available, the quoted prices reflect the average of the forward prices from the prior year, adjusted for inflation. As of December 31, 2022, contracts valued with prices provided by models and other valuation techniques make up 100% of derivative liabilities and 100% of other financial instruments.

The Company's significant positions classified as Level 3 include physical commodity contracts executed in illiquid markets. The significant unobservable inputs used in developing fair value include illiquid power tenors and location pricing, which is derived by extrapolating pricing as a basis to liquid locations. The tenor pricing and basis spread are based on observable market data when available or derived from historic prices and forward market prices from similar observable markets when not available.

⁽b) The Company's interest rate swaps are measured at fair value using an income approach, which use readily observable inputs, such as forward interest rates (e.g., LIBOR and SOFR) and contractual terms to estimate fair value.

⁽c) Includes SREC contract.

The following table quantifies the significant unobservable inputs used in developing the fair value of the Company's Level 3 positions as of December 31, 2022:

				December 31, 2022					
		Fair	Value		Input/Range				
	A	ssets Liabilitie	es Valuation Technique	Significant Unobservable Input	Low	High	Weighted Average		
	·	(In millions)							
Commodity Contracts	\$	— \$	(353) Discounted Cash Flow	Forward Market Price (per MWh)	\$ 21.25 \$	100.66 \$	41.09		
Other Financial Instruments		17	Discounted Cash Flow	Forecast annual generation levels of certain DG solar facilities	58 539 MWh	117 078 MWh	112 897 MWh		

The following table provides the impact on the fair value measurements to increases/(decreases) in significant unobservable inputs as of December 31, 2022:

Significant Observable Input	Position	Change In Input	Impact on Fair Value Measurement
Forward Market Price Power	Buy	Increase/(Decrease)	Higher/(Lower)
Forward Market Price Power	Sell	Increase/(Decrease)	Lower/(Higher)
Forecast Generation Levels	Sell	Increase/(Decrease)	Higher/(Lower)

The fair value of each contract is discounted using a risk-free interest rate. In addition, a credit reserve is applied to reflect credit risk, which is, for interest rate swaps, calculated based on credit default swaps using the bilateral method. For commodities, to the extent that the Net Exposure under a specific master agreement is an asset, the Company uses the counterparty's default swap rate. If the Net Exposure under a specific master agreement is a liability, the Company uses a proxy of its own default swap rate. For interest rate swaps and commodities, the credit reserve is added to the discounted fair value to reflect the exit price that a market participant would be willing to receive to assume the liabilities or that a market participant would be willing to pay for the assets. As of December 31, 2022, the non-performance reserve was a \$40 million gain recorded primarily to total operating revenues in the consolidated statement of income. It is possible that future market prices could vary from those used in recording assets and liabilities and such variations could be material.

Concentration of Credit Risk

In addition to the credit risk discussion as disclosed in Note 2, Summary of Significant Accounting Policies, the following item is a discussion of the concentration of credit risk for the Company's financial instruments. Credit risk relates to the risk of loss resulting from non-performance or non-payment by counterparties pursuant to the terms of their contractual obligations. The Company monitors and manages credit risk through credit policies that include: (i) an established credit approval process; (ii) monitoring of counterparties' credit limits on as needed basis; (iii) as applicable, the use of credit mitigation measures such as margin, collateral, prepayment arrangements, or volumetric limits; (iv) the use of payment netting agreements; and (v) the use of master netting agreements that allow for the netting of positive and negative exposures of various contracts associated with a single counterparty. Risks surrounding counterparty performance and credit could ultimately impact the amount and timing of expected cash flows. The Company seeks to mitigate counterparty risk by having a diversified portfolio of counterparties.

Counterparty credit exposure includes credit risk exposure under certain long-term agreements, including solar and other PPAs. As external sources or observable market quotes are not available to estimate such exposure, the Company estimates the exposure related to these contracts based on various techniques including, but not limited to, internal models based on a fundamental analysis of the market and extrapolation of observable market data with similar characteristics. A significant portion of these commodity contracts are with utilities with strong credit quality and public utility commission or other regulatory support. However, such regulated utility counterparties can be impacted by changes in government regulations or adverse financial conditions, which the Company is unable to predict. Certain subsidiaries of the Company sell the output of their facilities to PG&E, a significant counterparty of the Company, under long-term PPAs, and PG&E's credit rating is below investment-grade.

Note 7 — Accounting for Derivative Instruments and Hedging Activities

ASC 815 requires the Company to recognize all derivative instruments on the balance sheet as either assets or liabilities and to measure them at fair value each reporting period unless they qualify for a NPNS exception. The Company may elect to designate certain derivatives as cash flow hedges, if certain conditions are met, and defer the change in fair value of the derivatives to accumulated OCI/OCL, until the hedged transactions occur and are recognized in earnings. For derivatives that are not designated as cash flow hedges or do not qualify for hedge accounting treatment, the changes in the fair value will be immediately recognized in earnings. Certain derivative instruments may qualify for the NPNS exception and are therefore exempt from fair value accounting treatment. ASC 815 applies to the Company's energy related commodity contracts and interest rate swaps.

Interest Rate Swaps

The Company enters into interest rate swap agreements in order to hedge the variability of expected future cash interest payments. As of December 31, 2022, the Company had interest rate derivative instruments on non-recourse debt extending through 2031, a portion of which were designated as cash flow hedges. Under the interest rate swap agreements, the Company pays a fixed rate and the counterparties to the agreements pay a variable interest rate.

Energy Related Commodities

As of December 31, 2022, the Company had energy-related derivative instruments extending through 2033. At December 31, 2022, these contracts were not designated as cash flow or fair value hedges.

Volumetric Underlying Derivative Transactions

The following table summarizes the net notional volume buy/(sell) of the Company's open derivative transactions broken out by commodity as of December 31, 2022 and 2021:

		Total volu	me
		December 31, 2022	December 31, 2021
Commodity	<u>Units</u>	(In million	ns)
Natural Gas	MMBtu	<u> </u>	2
Power	MWh	(18)	(17)
Interest	Dollars	\$ 1,084 \$	1,326

Fair Value of Derivative Instruments

The following table summarizes the fair value within the derivative instrument valuation on the consolidated balance sheets:

Fair Value							
Derivative Assets Deriva					tive Liabilities		
December 31, 2022 December 31, 2021				December 31, 2022	December 31, 2021		
\$	7	\$	_	\$	\$	5	
	18		2	_		3	
\$	25	\$	2	<u>\$</u>	\$	8	
\$	19	\$	_	\$	\$	17	
	45		4	_		38	
	_		_	50		24	
	_		_	303		155	
\$	64	\$	4	\$ 353	\$	234	
\$	89	\$	6	\$ 353	\$	242	
	\$ \$ \$ \$ \$ \$ \$	\$ 7	December 31, 2022 December	Derivative Assets December 31, 2022 December 31, 2021 (In miles of the content of the co	December 31, 2022 December 31, 2021 December 31, 2022 (In millions)	Decivative Assets	

The Company has elected to present derivative assets and liabilities on the balance sheet on a trade-by-trade basis and does not offset amounts at the counterparty level. As of December 31, 2022 and 2021, the amount of outstanding collateral paid or received was immaterial. The following tables summarize the offsetting of derivatives by counterparty:

		Gross Amounts Not Offset in the Statement of Financial Position								
As of December 31, 2022	Gros	ss Amounts of Recognized Assets/Liabilities		Derivative Instruments		Net Amount				
Commodity contracts				(In millions)						
Derivative liabilities	\$	(353)	\$		\$	(353)				
Total commodity contracts	\$	(353)	\$		\$	(353)				
Interest rate contracts										
Derivative assets	\$	89	\$	-	\$	89				
Total interest rate contracts	\$	89	\$	=	\$	89				
Total derivative instruments	\$	(264)	\$		\$	(264)				

	Gross Amounts Not Offset in the Statement of Financial Position								
As of December 31, 2021		Gross Amounts of Recognized Assets/Liabilities		Derivative Instruments		Net Amount			
Commodity contracts				(In millions)					
Derivative liabilities	\$	(179)	\$	_	\$	(179)			
Total commodity contracts	\$	(179)	\$		\$	(179)			
Interest rate contracts									
Derivative assets	\$	6	\$	(5)	\$	1			
Derivative liabilities		(63)		5		(58)			
Total interest rate contracts	\$	(57)	\$		\$	(57)			
Total derivative instruments	\$	(236)	\$		\$	(236)			

Accumulated Other Comprehensive Income (Loss)

The following table summarizes the effects on the Company's accumulated OCI (OCL) balance attributable to interest rate swaps designated as cash flow hedge derivatives, net of tax:

	Year ended December 31,					
	2	022	2021	2020		
		(In millions) (11) \$ (30) \$ 4 8 7 — 24 11				
Accumulated OCI (OCL) beginning balance	\$	(11)	\$ (30)	\$ (31)		
Reclassified from accumulated OCI/OCL to income due to realization of previously deferred amounts		4	8	8		
Capistrano Wind Portfolio Acquisition (a)		7	_	_		
Mark-to-market of cash flow hedge accounting contracts		24	11	(7)		
Accumulated OCI (OCL) ending balance, net of income tax expense (benefit) of \$3, \$(2) and \$(5), respectively		24	(11)	(30)		
Accumulated OCI (OCL) attributable to noncontrolling interests		15	(5)	(16)		
Accumulated OCI (OCL) attributable to Clearway Energy, Inc.	\$	9	\$ (6)	\$ (14)		
Income expected to be realized from OCI during the next 12 months, net of income tax expense of \$1	\$	4				

⁽a) Represents \$4 million attributable to Clearway Energy, Inc. and \$3 million attributable to noncontrolling interests.

Amounts reclassified from accumulated OCI/OCL into income are recorded to interest expense.

Impact of Derivative Instruments on the Consolidated Statements of Income

Mark-to-market gains/(losses) related to the Company's derivatives are recorded in the consolidated statements of income as follows:

	Year ended December 31,			
	 2022 2021		2020	
	 (In millions)			
Interest Rate Contracts (Interest expense)	\$ 100	\$ 53	\$ (38)	
Commodity Contracts (Operating revenue) (a)	(174)	(83)	(4)	

⁽a) Relates to long-term commodity contracts at Elbow Creek, Mesquite Star, Mt. Storm, Langford and Mesquite Sky. During the year ended December 31, 2022, the commodity contract for Langford, which previously met the NPNS exception, no longer qualified for NPNS treatment and, accordingly, is accounted for as a derivative and marked to fair value through operating revenues.

Prior to the Thermal Disposition, which is further described in Note 3, *Acquisitions and Dispositions*, a portion of the Company's derivative commodity contracts were related to its Thermal Business for the purchase of fuel/electricity commodities based on the forecasted usage of the thermal district energy centers. Realized gains and losses on these contracts were reflected in the fuel costs that were permitted to be billed to customers through the related customer contracts or tariffs and, accordingly, no gains or losses were reflected in the consolidated statements of income for these contracts through the period that the Company owned the Thermal Business.

See Note 6, Fair Value of Financial Instruments, for a discussion regarding concentration of credit risk.

Note 8 — Intangible Assets

Intangible Assets — The Company's intangible assets as of December 31, 2022 and 2021 primarily reflect intangible assets established from its business acquisitions and are comprised of the following:

- PPAs Established predominantly with the acquisitions of the Alta Wind Portfolio, Walnut Creek, Tapestry, Laredo Ridge, Carlsbad Energy Center, Agua Caliente, the Utah Solar Portfolio, and the Capistrano Wind Portfolio. These represent the fair value of the PPAs acquired. These are amortized on a straight-line basis, over the term of the PPA.
- Leasehold Rights Established with the acquisition of the Alta Wind Portfolio, this represents the fair value of contractual rights to receive royalty payments equal to a percentage of PPA revenue from certain projects. These are amortized as a reduction to operating revenue on a straight-line basis over the term of the PPAs.
- Customer relationships Established with the acquisition of Energy Center Omaha and Energy Center Phoenix, these intangibles were included in the Thermal Business and were classified
 as held for sale at December 31, 2021. The Thermal Business was sold on May 1, 2022.
- Customer contracts Established with the acquisition of Energy Center Phoenix, these intangibles were included in the Thermal Business and were classified as held for sale at December 31, 2021. The Thermal Business was sold on May 1, 2022.
- Emission Allowances These intangibles primarily consist of SO₂ and NO_x emission allowances established with the El Segundo, Walnut Creek and Carlsbad Energy Center acquisitions. These emission allowances are held-for-use and are amortized to cost of operations, with NO_x allowances amortized on a straight-line basis and SO₂ allowances amortized based on units of production.
- Other Consists of a) the acquisition date fair value of the contractual rights to a ground lease for South Trent and to utilize certain interconnection facilities for Blythe as well as land rights acquired in connection with the acquisition of Elbow Creek and Langford Wind; b) development rights related to certain solar business acquisitions; c) RECs acquired in connection with the acquisition of the Utah Solar Portfolio; and d) favorable land leases acquired in connection with the acquisition of the Utah Star Portfolio.

The following tables summarize the components of intangible assets subject to amortization:

Year ended December 31, 2022	PPAs	Leasehold Rights	En	mission Allowances	Other	Tota	ıl
(In millions)							
January 1, 2022	\$ 2,985	\$ 86	\$	17 \$	16	\$	3,104
Acquisitions (a)	336	_		_	_		336
Other	_	_		_	2		2
December 31, 2022	 3,321	86		17	18		3,442
Less accumulated amortization	(833)	(34)		(4)	(6)		(877)
Net carrying amount	\$ 2,488	\$ 52	\$	13 \$	12	\$	2,565

⁽a) The weighted average life of acquired intangibles was 10 years for PPAs.

Year ended December 31, 2021	PPAs	Le	easehold Rights	Cu	stomer Relationships	(Customer Contracts	Emission Allowances	Other	Total
(In millions)										
January 1, 2021	\$ 1,661	\$	86	\$	66	\$	3 15	\$ 17	\$ 12	\$ 1,857
Acquisitions (a)	1,324		_		_		_	_	4	1,328
Reclassified to held for sale (b)	_		_		(66)		(15)	_	_	(81)
December 31, 2021	2,985		86		_		_	17	16	3,104
Less accumulated amortization	(566)		(30)		_		_	(3)	(6)	(605)
Net carrying amount	\$ 2,419	\$	56	\$	_	\$	<u> </u>	\$ 14	\$ 10	\$ 2,499

⁽a) The weighted average life of acquired intangibles was 17 years for PPAs, 15 years for RECs and 15 years for favorable leases.

The Company recorded amortization expense of \$174 million during the year ended December 31, 2022, \$143 million for the year ended December 31, 2021 and \$91 million for the year ended December 31, 2020. Of these amounts, \$168 million for the year ended December 31, 2022, \$135 million for the year ended December 31, 2021 and \$88 million for the year ended December 31, 2020, were related to the amortization of intangible assets for power purchase agreements and were recorded to contract amortization expense, which reduced operating revenues in the consolidated statements of income. The Company estimates the future amortization expense for its intangibles for the next five years as follows:

	(In millions)
2023	\$ 182
2024	180
2025	180
2026	180
2027	180

Note 9 — Asset Impairments

2022 Impairment Losses

During the fourth quarter of 2022, in preparation and review of its annual budget, the Company updated its long-term estimates of operating and capital expenditures and revised its assessment of long-term merchant power prices, which was primarily informed by present conditions and did not contemplate future policy changes, which could impact renewable energy power prices. The impairment analysis reviews certain qualitative factors as well as the results of long-term operating expectations and its carrying value to determine if impairment indicators are present. The impairment analysis indicated that the projected future cash flows for certain projects within the Renewables segment no longer supported the recoverability of the carrying value of the related long-lived assets. As such, the Company recorded an impairment loss of \$16 million, which primarily related to property, plant, and equipment to reflect the assets at fair market value. The fair value of the facilities was determined using an income approach by applying a discounted cash flow methodology to the updated long-term budgets for each respective plant. The income approach included key inputs such as forecasted merchant power prices, operations and maintenance expense, and discount rates. The resulting fair value is a Level 3 fair value measurement.

⁽b) Thermal Business intangible assets were classified as held for sale at December 31, 2021, and the Thermal Business was subsequently sold on May 1, 2022.

2021 Impairment Losses

The impairment analysis indicated that the projected future cash flows for several wind projects within the Renewables segment no longer supported the recoverability of the carrying value of the related long-lived assets. As such, the Company recorded an impairment loss of \$6 million, which primarily related to property, plant, and equipment to reflect the assets at fair market value. The fair value of the facilities was determined using an income approach by applying a discounted cash flow methodology to the updated long-term budgets for each respective plant. The income approach included key inputs such as forecasted merchant power prices, operations and maintenance expense, and discount rates. The resulting fair value is a Level 3 fair value measurement.

2020 Impairment Losses

The impairment analysis indicated that the projected future cash flows for several wind projects within the Renewables segment no longer supported the recoverability of the carrying value of the related long-lived assets. As such, the Company recorded an impairment loss of \$24 million, which primarily related to property, plant, and equipment to reflect the assets at fair market value. The fair value of the facilities was determined using an income approach by applying a discounted cash flow methodology to the updated long-term budgets for each respective plant. The income approach included key inputs such as forecasted merchant power prices, operations and maintenance expense, and discount rates. The resulting fair value is a Level 3 fair value measurement.

Additionally, during the fourth quarter of 2020, as the Company updated its estimated cash flows in connection with the preparation and review of the Company's annual budget, the Company determined that there was a significant decrease in the estimated future cash flows for its equity method investment in San Juan Mesa, a facility in the Renewables segment located in Elida, New Mexico. The decrease in the forecasted cash flows which was primarily driven by a decline in forecasted revenue in future merchant periods, was significant enough to be considered an indication of a decline in value of the investment that was not temporary. The Company concluded there was an other-than-temporary impairment of its investment and recorded an impairment loss of \$8 million to reflect the investment at fair market value. The resulting fair value is a Level 3 fair value measurement.

Note 10 — Long-term Debt

The Company's borrowings, including short-term and long-term portions consisted of the following:

	December 31, 2022	December 31, 2021	Interest rate % (a)(b)	Letters of Credit Outstanding at December 31, 2022	
	December 31, 2022	(In millions, except rates)	interestrate 70 VVV	at December 31, 2022	
2028 Senior Notes	\$ 850		4.750		
2031 Senior Notes	925	925	3.750		
2032 Senior Notes	350	350	3.750		
Clearway Energy LLC and Clearway Energy Operating LLC Revolving Credit Facility, due 2023 (c)		245	1.750	\$ 125	
Bridge Loan, due 2022		335	S+1.250	123	
Non-recourse project-level debt:		333	5 1.230		
Agua Caliente Solar LLC, due 2037	649	684	2.395-3.633	45	
Alta Wind Asset Management LLC, due 2031	12	13	L+2.625		
Alta Wind I-V lease financing arrangements, due 2034 and 2035	709	756	5.696-7.015	23	
Alta Wind Realty Investments LLC, due 2031	22	24	7.000		
Borrego, due 2024 and 2038	51	54	Various	_	
Buckthorn Solar, due 2025	119	123	L+1.750	21	
Capistrano Wind Portfolio, due 2029 and 2031	156	123	L+2.000	36	
Carlsbad Energy Holdings LLC, due 2027	115	136	L+1.750	63	
Carlsbad Energy Holdings LLC, due 2027 Carlsbad Energy Holdings LLC, due 2038	407	407	4.120	—	
Carlsbad Holdco, LLC, due 2038	197	205	4.210	5	
CVSR, due 2037	627	652	2.339-3.775	_	
CVSR, due 2037 CVSR Holdco Notes, due 2037	160	169	4.680	12	
DG-CS Master Borrower LLC, due 2040	413	441	3.510	30	
El Segundo Energy Center, due 2023	413	193	L+1.875-2.500	80	
Kawailoa Solar Portfolio LLC, due 2026	_	78	L+1.875-2.300 L+1.375	- OU	
Laredo Ridge, due 2028		78	L+2.125	_	
Marsh Landing, due 2023	19	84	L+2.123 L+2.375	45	
Mililani I, due 2027	47	- 04	L+1.500	6	
NIMH Solar, due 2024	163	176	L+2.000	10	
Oahu Solar Holdings LLC, due 2026	83	86	L+2.000 L+1.375	9	
Rosie Class B LLC, due 2027	76	78	L+1.750	17	
Tapestry Wind LLC, due 2021	70 —	85	L+1.375		
Utah Solar Holdings, due 2036	257	273	3.590	9	
Viento Funding II, LLC, due 2023 and 2029 (d)	184	29	S+1.475	26	
Waiawa, due 2023 and 2028	97		L+1.000-1.250	10	
Walnut Creek, due 2023	19	— 74	L+1.000-1.230 L+1.875	74	
WCEP Holdings, LLC, due 2023	26	30	L+3.000	/ +	
Other	137	151	Various	200	
	4,745	5,073	various	200	
Subtotal non-recourse project-level debt					
Total debt	6,870	7,778			
Less current maturities	(322)	(772)			
Less net debt issuance costs	(61)	(71)			
Add premiums (c)	4	4			
Total long-term debt	\$ 6,491	\$ 6,939			

⁽a) As of December 31, 2022, L+ equals 3 month LIBOR plus x%, except Marsh Landing, due 2023, Waiawa, due 2023, and Walnut Creek, due 2023, where L+ equals 1 month LIBOR plus x%.

⁽b) S+ equals SOFR, plus x%

[&]quot;S+ equals SOFR, plus x%

(e) Applicable rate is determined by the borrower leverage ratio, as defined in the credit agreement
(d) Laredo Ridge, due 2028; Tapestry Wind LLC, due 2031; and Viento Funding II, LLC, due 2023 project-level debt were repaid on March 16, 2022 totaling \$186 million and was replaced with \$190 million in new project-level debt under Viento Funding II, LLC that was obtained on March 16, 2022 and is due in 2029, as discussed further below.

(e) Premiums relate to the 2028 Senior Notes

The financing arrangements listed above contain certain covenants, including financial covenants that the Company is required to be in compliance with during the term of the respective arrangement. Under the project-level financing arrangements, each project is permitted to pay distributions out of available cash as long as certain conditions are satisfied, including that no default under the applicable arrangements has occurred and that each project is otherwise in compliance with all relevant conditions under the financing agreements, including meeting required financial ratios, where applicable. The Company's project-level financing arrangements are non-recourse to the Company, thus, each project pledges its underlying assets as collateral, and if a project is in default of its financing arrangement, then the related lender could demand repayment of the project or enforce their security interests with respect to the pledged collateral.

As of December 31, 2022, the Company was in compliance with all of the required principal, interest, sinking fund and redemption covenants.

Bridge Loan Agreement

On November 30, 2021, Clearway Energy Operating LLC entered into a senior secured bridge credit agreement, or the Bridge Loan Agreement. The Bridge Loan Agreement provided for a senior secured term loan facility in an aggregate principal amount of \$335 million. The borrowings under the term loan facility were used to acquire the Utah Solar Portfolio on December 1, 2021, as further described in Note 3, *Acquisitions and Dispositions*.

On May 3, 2022, the Company repaid the \$335 million in outstanding borrowings under the Bridge Loan Agreement utilizing proceeds received from the Thermal Disposition, as further described as further described in Note 3, Acquisitions and Dispositions.

Clearway Energy LLC and Clearway Energy Operating LLC Revolving Credit Facility

On November 30, 2021, Clearway Energy Operating LLC entered into the Sixth Amendment to Amended and Restated Credit Agreement, which amended the Company's revolving credit facility to provide for an increase of the maximum permitted Borrower Leverage Ratio (as defined in the credit agreement governing the Company's revolving credit facility) to 6.00 to 1.00 from November 30, 2021 through May 2, 2022. The Sixth Amendment also (i) permits the incurrence of the term loan facility under the Bridge Loan Agreement, (ii) permits the incurrence of hedging obligations, subject to certain conditions, and provides for a \$40 million basket for cash collateral which may be provided to secure hedging obligations (iii) permits the prepayment of unsecured, junior or subordinated indebtedness at any time following May 3, 2022, subject to certain conditions, including that, after giving effect to such payment, the Borrower Leverage Ratio would not be greater than 5.50 to 1.00 and the Borrower Interest Coverage Ratio (as defined in the credit agreement governing the Company's revolving credit facility) would not be less than 1.75 to 1.00 and (iv) implements certain other technical modifications.

As of December 31, 2022, the Company had no outstanding borrowings under the revolving credit facility and \$125 million in letters of credit outstanding. During the year ended December 31, 2022, the Company borrowed \$80 million under the revolving credit facility and repaid \$325 million, \$305 million of which was repaid on May 3, 2022, utilizing the proceeds received from the Thermal Disposition. The facility will continue to be used for general corporate purposes including financing of future acquisitions and posting letters of credit.

2032 Senior Notes

On October 1, 2021, Clearway Energy Operating LLC completed the sale of \$350 million of senior unsecured notes due 2032, or the 2032 Senior Notes. The 2032 Senior Notes bear interest at 3.750% and mature on January 15, 2032. Interest on the 2032 Senior Notes is payable semi-annually on January 15 and July 15 of each year. The 2032 Senior Notes are unsecured obligations of Clearway Energy Operating LLC and are guaranteed by Clearway Energy LLC and by certain of Clearway Energy Operating LLC's wholly-owned current and future subsidiaries. The net proceeds from the 2032 Senior Notes were used, together with existing corporate liquidity, to repurchase the 2026 Senior Notes, as described below.

2026 Senior Notes Tender Offer and Redemption

In October 2021, the Company repurchased and redeemed an aggregate principal amount of \$350 million of the 2026 Senior Notes, through the cash tender offer announced on September 24, 2021 and the redemption of the remaining principal amount of \$227 million on October 25, 2021. The 2026 Senior Notes repurchased and redeemed in October 2021 were effectuated at a premium of approximately 103% for total consideration of \$359 million and, as a result, the Company recorded a loss on extinguishment in the amount of \$9 million. The Company recorded an additional \$3 million loss on extinguishment to write off the remaining unamortized deferred financing fees related to the 2026 Senior Notes.

2031 Senior Notes

On March 9, 2021, Clearway Energy Operating LLC completed the sale of \$925 million of senior unsecured notes due 2031, or the 2031 Senior Notes. The 2031 Senior Notes bear interest at 3.750% and mature on February 15, 2031. Interest on the 2031 Senior Notes is payable semi-annually on February 15 and August 15 of each year. The 2031 Senior Notes are unsecured obligations of Clearway Energy Operating LLC and are guaranteed by Clearway Energy LLC and by certain of Clearway Energy Operating LLC's wholly-owned current and future subsidiaries. The net proceeds from the 2031 Senior Notes were used to repurchase the 2025 Senior Notes, as described below, as well as to repay amounts outstanding under the Company's revolving credit facility and for general corporate purposes.

2025 Senior Notes Tender Offer and Redemption

In March 2021, the Company repurchased and redeemed an aggregate principal amount of \$600 million of the 2025 Senior Notes, through the cash tender offer announced on March 2, 2021 and the redemption of the remaining principal amount of \$183 million on March 17, 2021. The 2025 Senior Notes repurchased and redeemed in March 2021 were effectuated at a premium of approximately 106% for total consideration of \$636 million and, as a result, the Company recorded a loss on extinguishment in the amount of \$36 million. The Company recorded an additional \$5 million loss on extinguishment to write off the remaining unamortized deferred financing fees related to the 2025 Senior Notes.

Project-level Debt

El Segundo Energy Center

On December 15, 2022, the Company repaid the outstanding project-level debt of El Segundo Energy Center in the amount of approximately \$130 million, utilizing cash on hand. The project-level debt had an original maturity of August 2023.

Waiawa

On October 3, 2022, as part of the acquisition of Waiawa, as further described in Note 3, Acquisitions and Dispositions, the Company assumed the project's financing agreement, which included a \$22 million construction loan that converts to a term loan upon the project reaching substantial completion, a \$55 million tax equity bridge loan and a \$26 million sponsor equity bridge loan. The sponsor equity bridge loan was repaid at acquisition date, along with \$2 million in associated fees, utilizing \$12 million from the cash equity investor, as well as \$16 million of the Company's purchase price, which was contributed back by CEG. The tax equity bridge loan will be repaid with the final proceeds from the tax equity investor that will be received upon Waiawa reaching substantial completion, which is expected to occur in the first half of 2023. Subsequent to the Waiawa acquisition, the Company borrowed an additional \$20 million in construction loans. As of December 31, 2022, the Company had \$42 million in outstanding construction loans in addition to the \$55 million tax equity bridge loan referenced above.

Capistrano Wind Portfolio

On August 22, 2022, as part of the acquisition of the Capistrano Wind Portfolio, as further described in Note 3, *Acquisitions and Dispositions*, the Company assumed non-recourse project-level debt totaling \$164 million held by the Broken Bow, Cedro Hill and Crofton Bluffs wind projects, which is net of \$2 million in previously deferred unamortized debt issuance costs. The non-recourse project-level debt bears interest at a rate of LIBOR plus an applicable margin, which is currently 2.00% per annum, and maturities range from September 30, 2029 to July 14, 2031.

Mililani l

On March 25, 2022, as part of the acquisition of Mililani I, as further described in Note 3, Acquisitions and Dispositions, the Company assumed the project's financing agreement, which included a \$16 million construction loan that converts to a term loan upon the project reaching substantial completion, a \$60 million tax equity bridge loan and a \$27 million sponsor equity bridge loan. The sponsor equity bridge loan was repaid at acquisition date, along with \$2 million in associated fees, utilizing \$14 million from the cash equity investor, as well as \$15 million of the Company's purchase price, which was contributed back by CEG. On December 7, 2022, when the project reached substantial completion, the tax equity investor contributed an additional \$42 million and CEG contributed an additional \$11 million, which was utilized, along with the \$18 million in escrow, to repay the \$60 million tax equity bridge loan, to fund \$7 million in construction completion reserves and to pay \$4 million in associated fees. Subsequent to the Mililani I acquisition, the Company had borrowed an additional \$32 million in construction loans that was converted to a term loan in the amount of \$48 million. As of December 31, 2022, the Company had a \$47 million term loan outstanding, as \$1 million was paid in December 2022.

Viento Funding II, LLC

On March 16, 2022, the Company, through its indirect subsidiary, Viento Funding II, LLC, entered into a financing agreement which included the issuance of a \$190 million term loan as well as \$35 million in letters of credit, supported by the Company's interests in the Elkhorn Ridge, Laredo Ridge, San Juan Mesa and Taloga wind projects. The term loan bears annual interest at a rate of SOFR plus a spread of 0.10% and an applicable margin, which is 1.375% per annum through the fourth anniversary of the term loan and 1.50% per annum threafter through the maturity date of March 16, 2029. The proceeds from the term loan were used to pay off the existing debt in the amount of \$186 million related to Laredo Ridge, Tapestry Wind LLC and Viento Funding II, LLC and to pay related financing costs. The Company recorded a loss on debt extinguishment of \$2 million to expense unamortized debt issuance costs.

Agua Caliente Solar LLC

As part of the acquisition of Agua Caliente Borrower 1 LLC and the consolidation of Agua Caliente, as further described in Note 3, *Acquisitions and Dispositions*, the Company consolidated non-recourse debt of \$716 million related to Agua Caliente Solar, LLC on February 3, 2021. The debt consists of a credit agreement with the Federal Financing Bank and accrues interest at fixed rates between 2.395% and 3.633%, which matures in 2037.

Pinnacle Repowering Partnership HoldCo LLC

On March 10, 2021, the Company entered into a financing agreement for non-recourse debt for a total commitment of \$126 million related to the repowering of the Pinnacle wind project. The debt consists of a construction loan at an interest rate of LIBOR plus 1.00%. The Company's initial borrowings of \$79 million were utilized to repay \$53 million of the outstanding balance under the Tapestry Wind LLC financing agreement, which related to the Pinnacle wind project, to pay vendor invoices and fees and to acquire certain equipment from Clearway Renew LLC to be utilized in the repowering project. On December 15, 2021, the Company repaid the outstanding principal amount of \$117 million.

Interest Rate Swaps — Project Financings

Many of the Company's project subsidiaries entered into interest rate swaps, intended to hedge the risks associated with interest rates on non-recourse project level debt. These swaps amortize in proportion to their respective loans and are floating for a fixed rate where the project subsidiary pays its counterparty the equivalent of a fixed interest payment on a predetermined notional amount and will receive quarterly the equivalent of a floating interest payment based on the same notional amount. All interest rate swap payments by the project subsidiary and its counterparty are made quarterly and the LIBOR or SOFR is determined in advance of each interest period.

The following table summarizes the swaps, some of which are forward starting as indicated, related to the Company's project level debt as of December 31, 2022:

	% of Principal	Fixed Interest Rate	Floating Interest Rate	December 31, 2022 (In millions)	Effective Date	Maturity Date
Avra Valley	88 %	2.333 %		\$ 32	November 30, 2012	November 30, 2030
Alta Wind Asset Management	100 %	2.470 %	3-Month LIBOR	12	May 22, 2013	May 15, 2031
Borrego	100 %	0.476 %	3-Month LIBOR	6	June 30, 2020	December 31, 2024
Buckthorn Solar	81 %	Various	3-Month LIBOR	96	February 28, 2018	December 31, 2041
Carlsbad Energy Holdings	100 %	Various	3-Month LIBOR	115	Various	September 30, 2027
Capistrano Wind Portfolio	95 %	Various	3-Month LIBOR	148	Various	Various
Kansas South	75 %	2.368 %	6-Month LIBOR	14	June 28, 2013	December 31, 2030
Marsh Landing	100 %	Various	3-Month LIBOR	19	June 28, 2013	June 30, 2023
Mililani I	94 %	2.041 %	3-Month LIBOR	44	September 30, 2022	September 30, 2042
NIMH Solar	100 %	Various	3-Month LIBOR	163	September 30, 2020	Various
Oahu Solar	96 %	Various	3-Month LIBOR	80	November 30, 2019	October 31, 2040
Rosie Class B	95 %	1.446 %	3-Month LIBOR	73	December 31, 2020	Various
South Trent	90 %	3.847 %	3-Month LIBOR	27	June 14, 2019	June 30, 2028
Viento Funding II	90 %	2.530 %	3-Month SOFR	165	Various	Various
Waiawa	50 %	2.088 %	3-Month LIBOR	48	December 31, 2022	December 31, 2042
Walnut Creek	94 %	3.543 %	3-Month LIBOR	18	June 28, 2013	May 31, 2023
WCEP Holdings	92 %	4.003 %	3-Month LIBOR	24	June 28, 2013	May 31, 2023
Total				\$ 1,084		

Annual Maturities

Annual payments based on the maturities of the Company's debt, for the years ending after December 31, 2022, are as follows:

	(In millions)
2023 ^(a)	\$	419
2024		410
2025		382
2026		361
2027		399
Thereafter		4,899
Total	\$	6,870

⁽a) At December 31, 2022, amount includes \$97 million recorded in long-term debt on the Company's consolidated balance sheet that is due in 2023 and is either being funded through long-term equity contributions or is converting to long-term debt.

Note 11 — Earnings Per Share

Basic earnings per common share is computed by dividing net income by the weighted average number of common shares outstanding. Shares issued during the year are weighted for the portion of the year that they were outstanding. Diluted earnings per share is computed in a manner consistent with that of basic earnings per share while giving effect to all potentially dilutive common shares that were outstanding during the period.

The reconciliation of the Company's basic and diluted earnings per share is shown in the following table:

	Year Ended December 31,									
	2022			2021				2020		
(In millions, except per share data) (a)	Common Class	A	Common Class C	Common C	lass A	Com	mon Class C	Common Class A	Com	mon Class C
Basic and diluted income per share attributable to Clearway Energy, Inc. common stockholders										
Net income attributable to Clearway Energy, Inc.	\$ 17	2	\$ 410	\$	15	\$	36	\$ 7	\$	18
Weighted average number of common shares outstanding — basic	3	5	82		35		82	35		80
Weighted average number of common shares outstanding — diluted	3	35	82	-	35		82	35		81
Earnings per weighted average common share — basic and diluted	\$ 4.9	9	\$ 4.99	\$	0.44	\$	0.44	\$ 0.22	\$	0.22

⁽a) Net income attributable to Clearway Energy, Inc. and basic and diluted earnings per share might not recalculate due to presenting amounts in millions rather than whole dollars.

Note 12 — Stockholders' Equity

At-the-Market Equity Offering Program, or the ATM Program

Under the Company's ATM Program, the Company may offer and sell shares of its Class C common stock from time to time up to an aggregate sales price of \$150 million through an at-the-market equity offering program, or the ATM Program. During the years ended December 31, 2022 and 2021, the Company did not sell any Class C common stock shares under the ATM Program. During the year ended December 31, 2020, the Company sold approximately 2.7 million Class C common stock shares under the ATM Program for gross proceeds of approximately \$63 million and fees related to the sales totaled less than \$1 million. As of December 31, 2022, approximately \$126 million of Class C common stock remains available for issuance under the ATM Program.

Dividends to Class A and Class C common stockholders

The following table lists the dividends paid on the Company's Class A and Class C common stock during the year ended December 31, 2022:

	Fourth Quar	rter 2022	Third Quart	er 2022	Second Quar	ter 2022	First Quarter 2022	
Dividends per Class A share	\$	0.3672	\$	0.3604	\$	0.3536	\$	0.3468
Dividends per Class C share		0.3672		0.3604		0.3536		0.3468

Dividends on the Class A and Class C common stock are subject to available capital, market conditions, and compliance with associated laws, regulations and other contractual obligations. The Company expects that, based on current circumstances, comparable cash dividends will continue to be paid in the foreseeable future.

On February 15, 2023, the Company declared a quarterly dividend on its Class A and Class C common stock of \$0.3745 per share payable on March 15, 2023, to stockholders of record as of March 1, 2023.

The Company has also authorized 10,000,000 shares of preferred stock, par value \$0.01 per share. None of the shares of preferred stock have been issued.

Distributions to CEG

The following table lists the distributions paid to CEG during the year ended December 31, 2022 on Clearway Energy LLC's Class B and D units:

	Fourth Quarter 202	!	Third Quarter 2022	Second Quarter 2022		First Quarter 2022
Distributions per Class B unit	\$ 0.30	72 \$	0.3604	\$ 0.353	6 \$	0.3468
Distributions per Class D unit	0.3	72	0.3604	0.353	6	0.3468

In addition to the quarterly distributions paid to CEG, Clearway Energy LLC distributed an additional \$8 million to CEG during the third quarter of 2022, which represented CEG's pro-rata share of a distribution that was paid in order for the Company to make certain tax payments associated with the sale of the Thermal Business. The Company's share of the distribution was \$11 million.

The portion of the distributions paid by Clearway Energy LLC to CEG is recorded as a reduction to the Company's noncontrolling interest balance. The portion of the distributions paid by Clearway Energy LLC to the Company was utilized to fund the dividends to the Class A and Class C common stockholders described above.

On February 15, 2023, Clearway Energy LLC declared a quarterly distribution on its Class B and Class D units of \$0.3745 per unit payable to CEG on March 15, 2023.

Note 13 — Segment Reporting

The Company's segment structure reflects how management currently operates and allocates resources. The Company's businesses are segregated based on conventional power generation, renewable businesses, which consist of solar and wind, and the Thermal Business, which was sold on May 1, 2022, as further described in Note 3, *Acquisitions and Dispositions*. The Corporate segment reflects the Company's corporate costs and includes eliminating entries. The Company's chief operating decision maker, its Chief Executive Officer, evaluates the performance of its segments based on operational measures including adjusted earnings before interest, taxes, depreciation and amortization, or Adjusted EBITDA and CAFD, as well as net income (loss).

The Company generated more than 10% of its revenues from the following customers for the years ended December 31, 2022, 2021 and 2020:

	200	22	202	21	2020		
Customer	Conventional	Renewables	Conventional	Renewables	Conventional	Renewables	
SCE	17%	17%	17%	16%	18%	16%	
PG&E	10%	15%	10%	13%	10%	8%	

Voor ond	led Decem	har 31	2022

(In millions)	onventional Seneration	Renewables	Thermal	Corporate (a)		Total
Operating revenues	\$ 417	\$ 696	\$ 77	<u> </u>	\$	1,190
Cost of operations, exclusive of depreciation, amortization and accretion shown separately below	89	298	50	(2)		435
Depreciation, amortization and accretion	131	381	_	_		512
Impairment losses	_	16	_	_		16
General and administrative	_	_	2	38		40
Transaction and integration costs	_	_	_	7		7
Development costs	 		2			2
Total operating costs and expenses	220	695	54	43		1,012
Gain on sale of business	 _	_	_	1,292		1,292
Operating income	197	1	23	1,249		1,470
Equity in earnings of unconsolidated affiliates	3	26	_	_		29
Other income, net	1	6	_	10		17
Loss on debt extinguishment	_	(2)	_	_		(2)
Interest expense	(40)	(87)	(6)	(99)	1	(232)
Income (loss) before income taxes	 161	(56)	17	1,160		1,282
Income tax expense	_	2	_	220		222
Net Income (Loss)	 161	(58)	17	940		1,060
Net Income Attributable to Clearway Energy, Inc.	\$ 161	\$ 49	\$ 17	\$ 355	\$	582
Balance Sheet	 			-		
Equity investments in affiliates	\$ 82	\$ 282	\$ _	s —	\$	364
Capital expenditures (b) (c)	11	33	11	1		56
Total Assets	\$ 2,251	\$ 9,515	\$ _	\$ 546	\$	12,312

⁽a) Includes eliminations
(b) Includes accruals
(c) Thermal capital expenditures, including accruals, prior to the sale of the Thermal Business on May 1, 2022.

Voor	andad	December	31	2021	

(In millions)	Conventional Generation	Renewables	Thermal	Corporate (a)	Total
Operating revenues	\$ 441	\$ 641	\$ 204	\$	\$ 1,286
Cost of operations, exclusive of depreciation, amortization and accretion shown separately below	90	229	134	(2)	451
Depreciation, amortization and accretion	132	354	23	_	509
Impairment losses	_	6	_	_	6
General and administrative	_	_	4	36	40
Transaction and integration costs	_	_	_	7	7
Development costs			4	2	6
Operating income (loss)	219	52	39	(43)	267
Equity in earnings of unconsolidated affiliates	6	26	_	_	32
Other income, net	_	2	1	_	3
Loss on debt extinguishment	_	(1)	_	(52)	(53)
Interest expense	(53)	(142)	(18)	(99)	(312)
Income (loss) before income taxes	172	(63)	22	(194)	(63)
Income tax expense		2	_	10	12
Net Income (Loss)	172	(65)	22	(204)	(75)
Net Income (Loss) Attributable to Clearway Energy, Inc.	\$ 172	\$ 109	\$ 22	\$ (252)	\$ 51
Balance Sheet					
Equity investments in affiliates	\$ 86	\$ 295	\$	\$	\$ 381
Capital expenditures (b)	12	77	29	1	119
Total Assets	\$ 2,442	\$ 9,603	\$ 631	\$ 137	\$ 12,813

⁽a) Includes eliminations (b) Includes accruals

	Year ended December 31, 2020								
(In millions)	•	Conventional Generation		Renewables	Thermal	C	Corporate ^(a)		Total
Operating revenues	\$	437	\$	569	\$ 193	\$	_	\$	1,199
Cost of operations, exclusive of depreciation, amortization and accretion shown separately below		90		147	131		(2)		366
Depreciation, amortization and accretion		132		264	32		_		428
Impairment losses		_		24	_		_		24
General and administrative		_		_	3		31		34
Transaction and integration costs		_		_	_		9		9
Development costs		_		_	5		_		5
Operating income (loss)		215		134	22		(38)		333
Equity in earnings (losses) of unconsolidated affiliates		8		(1)	_		_		7
Impairment loss on investment		_		(8)	_		_		(8)
Gain on sale of unconsolidated affiliates		_		_	_		49		49
Other income, net		1		3	_		_		4
Loss on debt extinguishment		_		(21)	_		(3)		(24)
Interest expense		(84)		(216)	(19)		(96)		(415)
Income (loss) before income taxes		140		(109)	3		(88)		(54)
Income tax expense		_		_	_		8		8
Net Income (Loss)		140		(109)	3		(96)		(62)
Net Income (Loss) Attributable to Clearway Energy, Inc.	\$	140	\$	3	\$ 3	\$	(121)	\$	25

⁽a) Includes eliminations

Note 14 — Income Taxes

Effective Tax Rate

The income tax provision consisted of the following amounts:

	Year Ended December 31,						
	 2022	2021	2020				
		(In millions)					
Current							
State	\$ 28	s —	s —				
Total — current	28		_				
Deferred							
U.S. Federal	\$ 150	\$ (2)	\$ 7				
State	 44	14	1				
Total — deferred	194	12	8				
Total income tax expense	\$ 222	\$ 12	\$ 8				

A reconciliation of the U.S. federal statutory rate of 21% to the Company's effective rate is as follows:

		Year Ended December 31,						
	202	2	2021	2020				
		(In millions, except percentages)					
Income (Loss) Before Income Taxes	\$	1,282 \$	63)	\$	(54)			
Tax at 21%		269	(13)		(11)			
State taxes, net of federal benefit		58	(4)		(4)			
Impact of non-taxable partnership (losses) earnings		(101)	34		24			
Valuation allowance		_	(14)		_			
Production tax credits, including prior year true-up		(2)	(1)		(1)			
Rate change		(2)	(2)		2			
Partnership state basis		_	8		_			
State taxes assessed at subsidiaries		2	2		_			
Other		(2)	2		(2)			
Income tax expense	\$	222 \$	3 12	\$	8			
Effective income tax rate		17.3 %	(19.0)%		(14.8)%			

For the year ended December 31, 2022, the overall effective tax rate was different than the statutory rate of 21% primarily due to the allocation of taxable earnings and losses, including the gain on the sale of the Thermal Business, based on the partners' interest in Clearway Energy LLC, which includes the effects of applying the HLBV method of accounting for book purposes for certain partnerships.

For the years ended December 31, 2021 and 2020, the overall effective tax rate was different than the statutory rate of 21% primarily due to the taxable earnings and losses allocated to partners' interest in Clearway Energy LLC, which includes the effects of applying the HLBV method of accounting for book purposes of certain partnerships.

For tax purposes, Clearway Energy LLC is treated as a partnership; therefore, the Company and CEG each record their respective share of taxable income or loss.

The temporary differences, which gave rise to the Company's deferred tax balances consisted of the following:

	As o	of December 31,
	2022	2021
		(In millions)
Deferred tax liabilities:		
Investment in projects	\$	240 \$ 267
Total deferred tax liabilities		240 267
Deferred tax assets:		
Interest expense disallowance carryforward - Investment in Projects		_ 7
Production tax credits		13 10
Investment tax credits		5 5
U.S. Federal net operating loss carryforwards		100 277
State net operating loss carryforwards		4 51
Total deferred tax assets		122 350
Valuation allowance		(1)
Total deferred tax assets, net of valuation allowance		121 349
Net deferred noncurrent tax (liability) asset	\$ (119) \$ 82

Tax Receivable and Payable

As of December 31, 2022, the Company has no current or long-term tax receivable or payable to be recorded.

Deferred Tax Assets and Valuation Allowance

Net deferred tax balance — As of December 31, 2022 and 2021, the Company recorded a net deferred tax liability of \$119 million and a deferred tax asset of \$82 million, respectively. The Company believes it is more likely than not that the results of future operations will generate sufficient taxable income, which includes the future reversal of existing taxable temporary differences to realize deferred tax assets. The Company considered the profit before tax generated in recent years as well as projections of future earnings and estimates of taxable income in arriving at this conclusion. The Company believes that \$1 million of existing state NOLs, based on forecasted future earnings and estimated taxable income, will expire unutilized, resulting in the recording of a valuation allowance

NOL and Tax Credit carryforwards — As of December 31, 2022, the Company had tax-effected domestic NOL carryforwards for federal income tax purposes of \$100 million with \$18 million scheduled to expire in 2037 if unutilized. Additionally, the Company has a cumulative tax-effected state NOL carryforward of \$4 million, which will expire between 2023 and 2040 if unutilized. In addition, the Company has PTC and ITC carryforward balances totaling \$18 million, which will expire between 2034 and 2042 if unutilized.

Uncertain Tax Positions

The Company has not identified any material uncertain tax positions to be reported as of December 31, 2022.

Note 15 - Related Party Transactions

In addition to the transactions and relationships described elsewhere in the notes to the consolidated financial statements, certain subsidiaries of CEG provide services to the Company and its project entities. Amounts due to CEG subsidiaries are recorded as accounts payable — affiliates and amounts due to the Company from CEG subsidiaries are recorded as accounts receivable — affiliates in the Company's consolidated balance sheets. The disclosures below summarize the Company's material related party transactions with CEG and its subsidiaries that are included in the Company's operating costs.

O&M Services Agreements by and between the Company and Clearway Renewable Operation & Maintenance LLC

Various wholly-owned subsidiaries of the Company in the Renewables segment are party to services agreements with Clearway Renewable Operation & Maintenance LLC, or RENOM, a wholly-owned subsidiary of CEG, which provides operation and maintenance, or O&M, services to these subsidiaries. The Company incurred total expenses for these services of \$71 million, \$56 million and \$37 million for the years ended December 31, 2022, 2021 and 2020, respectively. There was a balance of \$14 million and \$9 million due to RENOM as of December 31, 2022 and 2021, respectively.

Administrative Services Agreements by and between the Company and CEG

Various wholly-owned subsidiaries of the Company are parties to services agreements with Clearway Asset Services LLC and Clearway Solar Asset Management LLC, two wholly-owned subsidiaries of CEG, which provide various administrative services to the Company's subsidiaries. The Company incurred expenses under these agreements of \$16 million, \$14 million and \$10 million for the years ended December 31, 2022, 2021 and 2020, respectively. There was a balance of \$3 million and \$2 million due to CEG as of December 31, 2022 and 2021, respectively.

CEG Master Services Agreements

The Company is a party to Master Services Agreements with CEG, or MSAs, pursuant to which CEG and certain of its affiliates or third-party service providers provide certain services to the Company, including operational and administrative services, which include human resources, information systems, external affairs, accounting, procurement and risk management services, and the Company provides certain services to CEG, including accounting, internal audit, tax and treasury services, in exchange for the payment of fees in respect of such services. The Company incurred net expenses of \$5 million, \$4 million and \$2 million under these agreements for the years ended December 31, 2022, 2021 and 2020, respectively.

Note 16 — Commitments and Contingencies

Gas and Transportation Commitments

The Company has entered into contractual arrangements to procure power, fuel and associated transportation services for the Thermal Business. For the years ended December 31, 2022, 2021 and 2020, the Company purchased \$20 million, \$40 million, and \$32 million, respectively, under such arrangements.

On May 1, 2022, the Company completed the sale of 100% of its interests in the Thermal Business to KKR. For further details of the Thermal Disposition, refer to Note 3, Acquisitions and Dispositions.

Contingencies

The Company's material legal proceeding is described below. The Company believes that it has a valid defense to this legal proceeding and intends to defend it vigorously. The Company records reserves for estimated losses from contingencies when information available indicates that a loss is probable and the amount of the loss, or range of loss, can be reasonably estimated. As applicable, the Company has established an adequate reserve for the matter discussed below. In addition, legal costs are expensed as incurred. Management assesses such matters based on current information and makes a judgment concerning its potential outcome, considering the nature of the claim, the amount and nature of damages sought and the probability of success. The Company is unable to predict the outcome of the legal proceeding below or reasonably estimate the scope or amount of any associated costs and potential liabilities. As additional information becomes available, management adjusts its assessment and estimate of the contingency accordingly. Because litigation is subject to inherent uncertainties and unfavorable rulings or developments, it is possible that the ultimate resolution of the Company's liabilities and contingencies could be at amounts that are different from its currently recorded reserves and that such difference could be material.

In addition to the legal proceeding noted below, the Company and its subsidiaries are party to other litigation or legal proceedings arising in the ordinary course of business. In management's opinion, the disposition of these ordinary course matters will not materially adversely affect the Company's consolidated financial position, results of operations, or cash flows.

Buckthorn Solar Litigation

On October 8, 2019, the City of Georgetown, Texas, or Georgetown, filed a petition in the District Court of Williamson County, Texas naming Buckthorn Westex, LLC, the Company's subsidiary that owns the Buckthorn Westex solar project, as the defendant, alleging fraud by nondisclosure and breach of contract in connection with the project and the PPA, and seeking (i) rescission and/or cancellation of the PPA, (ii) declaratory judgment that the alleged breaches constitute an event of default under the PPA entitling Georgetown to terminate, and (iii) recovery of all damages, costs of court, and attorneys' fees. On November 15, 2019, Buckthorn Westex filed an original answer and counterclaims (i) denying Georgetown's claims, (ii) alleging Georgetown has breached its contracts with Buckthorn Westex by failing to pay amounts due, and (iii) seeking relief in the form of (x) declaratory judgment that Georgetown's alleged failure to pay amounts due constitute breaches of and an event of default under the PPA and that Buckthorn did not commit any events of default under the PPA, (y) recovery of costs, expenses, interest, and attorneys' fees, and (z) such other relief to which it is entitled at law or in equity. The case is currently in discovery and is expected to proceed to trial in June 2023. Buckthorn Westex believes the allegations of Georgetown are meritless, and Buckthorn Westex is vigorously defending its rights under the PPA.

Note 17 — Leases

Accounting for Leases

The Company evaluates each arrangement at inception to determine if it contains a lease. Substantially all of the Company's leases are operating leases.

Lessee

The Company records its operating lease liabilities at the present value of the lease payments over the lease term at lease commencement date. Lease payments include fixed payment amounts as well as variable rate payments based on an index initially measured at lease commencement date. Variable payments, including payments based on future performance and based on index changes, are recorded when the expense is probable. The Company determines the relevant lease term by evaluating whether renewal and termination options are reasonably certain to be exercised. The Company uses its incremental borrowing rate to calculate the present value of the lease payments, based on information available at the lease commencement date.

The Company's leases consist of land leases for numerous operating asset locations, real estate leases and equipment leases. The terms and conditions for these leases vary by the type of underlying asset.

Lease expense for the years ended December 31, 2022, 2021 and 2020 was comprised of the following:

(In millions)	D	ecember 31, 2022	December 31, 2021	December 31, 2020
Operating lease cost - Fixed	\$	36	\$ 27	\$ 19
Operating lease cost - Variable		11	15	9
Total lease cost	\$	47	\$ 42	\$ 28

Operating lease information as of December 31, 2022 and 2021 was as follows:

(In millions, except term and rate)	Dece	ember 31, 2022	December 31, 2021
Right-of-use assets - operating leases, net	\$	527 \$	550
Short-term lease liability - operating leases (a)	\$	6 \$	8
Long-term lease liability - operating leases		548	561
Total lease liabilities	\$	554 \$	569
Weighted average remaining lease term (in years)		27	28
Weighted average discount rate		4.1 %	3.5 %
Cash paid for operating leases	\$	28 \$	26

⁽a) Short-term lease liability balances are included within the accrued expenses and other current liabilities line item of the consolidated balance sheets as of December 31, 2022 and 2021.

Minimum future rental payments of operating lease liabilities as of December 31, 2022 are as follows:

	(In mi	llions)
2023	\$	28
2024		30
2025		30
2026		31
2027		32
Thereafter		831
Total lease payments		982
Less imputed interest		(428)
Less imputed interest Total lease liability - operating leases	\$	554

Mililani I Lease Agreement

The Mililani I project is party to a land lease agreement with a wholly-owned subsidiary of CEG. The project is leasing the land for a period of 36 years. The Company has a lease liability of \$20 million as of December 31, 2022 and a corresponding right-of-use asset of \$19 million related to the lease as of December 31, 2022.

Oahu Solar Lease Agreements

The Oahu Solar projects are party to various land lease agreements with a wholly-owned subsidiary of CEG. The projects are leasing the land for a period of 35 years, with the ability to renew the lease for two additional five-year periods. The Company has a lease liability of \$20 million as of both December 31, 2022 and 2021 and a corresponding right-of-use asset related to the lease of \$17 million and \$18 million as of December 31, 2022 and 2021, respectively.

Rosamond Central Lease Agreement

The Rosamond Central project is party to a land lease agreement with a wholly-owned subsidiary of CEG. The project is leasing the land for a period of 35 years, with the ability to renew the lease for two additional five-year periods. The Company has a lease liability of \$12 million as of both December 31, 2022 and 2021 and a corresponding right-of-use asset of \$11 million related to the lease as of both December 31, 2022 and 2021.

Laccar

The majority of the Company's revenue is obtained through PPAs or other contractual agreements that are accounted for as leases. These leases are comprised of both fixed payments and variable payments contingent upon volumes or performance metrics. The terms of the leases are further described in Item 2 — *Properties* of this Form 10-K. Many of the leases have renewal options at the end of the lease term. Termination may be allowed under specific circumstances in the lease arrangements, such as under an event of default. All of the Company's active leases are operating leases. Certain of these leases have both lease and non-lease components, and the Company allocates the transaction price to the components based on standalone selling prices.

The following amounts of energy and capacity revenue are related to the Company's operating leases:

· ·	 						
	Conve	Conventional Generation Renewables			Thermal	Total	
December 31, 2022				(In millions)		
Energy revenue	\$	6	\$	809	\$	1	\$ 816
Capacity revenue		435		_		_	435
Operating revenue	\$	441	\$	809	\$	1	\$ 1,251
	Conve	ntional Generation		Renewables		Thermal	 Total
December 31, 2021				(In millions)		
Energy revenue	\$	9	\$	716	\$	2	\$ 727
Capacity revenue		455				_	455
Operating revenue	\$	464	\$	716	\$	2	\$ 1,182
	Conve	ntional Generation		Renewables	-	Thermal	 Total
December 31, 2020				(In millions)		
Energy revenue	\$	10	\$	554	\$	2	\$ 566
Capacity revenue		451		_		_	451
Operating revenue	\$	461	\$	554	\$	2	\$ 1,017

Minimum future rent payments for the remaining periods related to the Conventional segment operating leases as of December 31, 2022 were as follows:

	 (In millions)
2023	\$ 261
2024	106
2025	107
2026	108
2027	109
Thereafter	1,281
Total lease payments	\$ 1,972

Property, plant and equipment, net related to the Company's operating leases were as follows:

(In millions)	December 31, 2022			December 31, 2021		
Property, plant and equipment	\$	8,630	\$	8,981		
Accumulated depreciation		(2,855)		(2,827)		
Net property, plant and equipment	\$	5,775	\$	6,154		

Clearway Energy, Inc. (Parent)

Condensed Financial Information of Registrant

Condensed Statements of Income

	Year ended December 31,							
(In millions)		2022	20)21	20	20		
Total operating costs and expenses	\$	2	\$	2	\$	2		
Equity in earnings (losses) of consolidated subsidiaries		1,282		(63)		(52)		
Total other income (expense), net		1,282		(63)		(52)		
Income (Loss) Before Income Taxes		1,280		(65)		(54)		
Income tax expense		220		10		8		
Net Income (Loss)		1,060		(75)		(62)		
Less: Net income (loss) attributable to noncontrolling interests and redeemable interests		478		(126)		(87)		
Net Income Attributable to Clearway Energy, Inc.	\$	582	\$	51	\$	25		

See accompanying notes to condensed financial statements.

Clearway Energy, Inc. (Parent) Condensed Balance Sheets

	December 31, 2022		December 31, 2021
ASSETS	(In m	illions))
Current Assets			
Accounts receivable — affiliates	\$ 2	\$	3
Note receivable — Clearway Energy Operating LLC	2		1
Other Assets			
Investment in consolidated subsidiaries	4,161		3,217
Deferred income taxes	_		95
Total Assets	\$ 4,165	\$	3,316
LIABILITIES AND STOCKHOLDERS' EQUITY			
Current Liabilities			
Other current liabilities	\$ 19	\$	_
Other Liabilities			
Deferred income taxes	115		11
Other non-current liabilities	5		5
Total Liabilities	139		16
Stockholders' Equity			
Preferred stock, \$0.01 par value; 10,000,000 shares authorized; none issued	_		_
Class A, Class B, Class C and Class D common stock, \$0.01 par value; 3,000,000,000 shares authorized (Class A 500,000,000, Class B 500,000,000, Class C 1,000,000,000, Class D 1,000,000,000); 201,972,813 shares issued and outstanding (Class A 34,613,853, Class B 42,738,750, Class C 82,283,460 Class D 42,336,750) at December 31, 2022 and 201,856,166 shares issued and outstanding (Class A 34,599,645, Class B 42,738,750, Class C 81,779,021, Class D 42,738,750) at December 31, 2021	1		1
Additional paid-in capital	1,761		1,872
Retained earnings (accumulated deficit)	463		(33)
Accumulated other comprehensive income (loss)	9		(6)
Noncontrolling interest	1,792		1,466
Total Stockholders' Equity	4,026		3,300
Total Liabilities and Stockholders' Equity	\$ 4,165	\$	3,316

See accompanying notes to condensed financial statements.

Clearway Energy, Inc. (Parent) Condensed Statements of Cash Flows

	Year ended December 31,			
	2022		2021	2020
			(In millions)	
Net Cash (Used in) Provided by Operating Activities	\$	(10) \$	(2) \$	3
Cash Flows from Investing Activities				
Investments in consolidated affiliates		_	2	(59)
Cash advances for notes receivable — affiliate		(4)	(2)	(3)
Cash received from notes receivable — affiliate		3	2	45
Net Cash (Used in) Provided by Investing Activities		(1)	2	(17)
Cash Flows from Financing Activities				
Payments for long-term debt		_	_	(45)
Proceeds from the issuance of common stock		_	_	62
Cash received from Clearway Energy LLC for tax-related distributions		11	_	_
Cash received from Clearway Energy LLC for the payment of dividends		167	155	121
Payment of dividends		(167)	(155)	(121)
Net Cash Provided by Financing Activities		11		17
Net Decrease in Cash and Cash Equivalents		_	_	(3)
Cash and Cash Equivalents at Beginning of Period			<u> </u>	3
Cash and Cash Equivalents at End of Period	\$	- \$	— \$	

See accompanying notes to condensed financial statements.

Clearway Energy, Inc. (Parent)

Notes to Condensed Financial Statements

Note 1 - Background and Basis of Presentation

Background

Clearway Energy, Inc., together with its consolidated subsidiaries, or the Company, is a publicly-traded energy infrastructure investor with a focus on investments in clean energy and owner of modern, sustainable and long-term contracted assets across North America. The Company is sponsored by GIP and TotalEnergies through the portfolio company, Clearway Energy Group LLC, or CEG, which became equally owned by GIP and TotalEnergies as of September 12, 2022, when TotalEnergies acquired, through its investment in an intermediate holding company, 50% of GIP's interest in CEG. GIP is an independent infrastructure fund manager that makes equity and debt investments in infrastructure assets and businesses. TotalEnergies is a global multi-energy company.

The Company is one of the largest renewable energy owners in the U.S. with over 5,500 net MW of installed wind and solar generation projects. The Company's over 8,000 net MW of assets includes approximately 2,500 net MW of environmentally-sound, highly efficient natural gas-fired generation facilities. Through this environmentally-sound, diversified and primarily contracted portfolio, the Company endeavors to provide its investors with stable and growing dividend income. The majority of the Company's revenues are derived under long-term contractual arrangements for the output or capacity from these assets.

On May 1, 2022, the Company completed the sale of 100% of its interests in the Thermal Business to KKR. For further details of the Thermal Disposition, refer to Note 3, Acquisitions and Dispositions.

The Company consolidates the results of Clearway Energy LLC through its controlling interest, with CEG's interest shown as non-controlling interest in the financial statements. The holders of the Company's outstanding shares of Class A and Class C common stock are entitled to dividends as declared. CEG receives its distributions from Clearway Energy LLC through its ownership of Clearway Energy LLC Class B and Class D units. From time to time, CEG may also hold shares of the Company's Class A and/or Class C common stock.

As of December 31, 2022, the Company owned 57.88% of the economic interests of Clearway Energy LLC, with CEG owning 42.12% of the economic interests of Clearway Energy LLC.

Basis of Presentation

The condensed parent-only company financial statements have been prepared in accordance with Rule 12-04 of Regulation S-X, as the restricted net assets of Clearway Energy, Inc.'s subsidiaries exceed 25% of the consolidated net assets of Clearway Energy, Inc. The parent's 100% investment in its subsidiaries has been recorded using the equity basis of accounting in the accompanying condensed parent-only financial statements. These statements should be read in conjunction with the consolidated financial statements and notes thereto of Clearway Energy, Inc.

Note 2 — Long-Term Debt

For a discussion of Clearway Energy, Inc.'s financing arrangements, see Note 10, Long-term Debt, to the Company's consolidated financial statements.

Note 3 — Commitments, Contingencies and Guarantees

See Note 14, Income Taxes, and Note 16, Commitments and Contingencies, to the Company's consolidated financial statements for a detailed discussion of Clearway Energy, Inc.'s commitments and contingencies.

Note 4 — Dividends

Cash distributions paid to Clearway Energy, Inc. by its subsidiary, Clearway Energy LLC, were \$167 million, \$155 million and \$121 million for the years ended December 31, 2022, 2021, and 2020, respectively.

SCHEDULE II. VALUATION AND QUALIFYING ACCOUNTS

For the Years Ended December 31, 2022, 2021, and 2020

(In millions)	Balance at Beginning of Period		Charged to Costs and Expenses	Charged to Other Accounts	Balance at End of Period
Income tax valuation allowance, deducted from deferred tax assets					
Year Ended December 31, 2022	\$	1	\$	s —	\$ 1
Year Ended December 31, 2021		15	(14)	_	1
Year Ended December 31, 2020		15	_	_	15

EXHIBIT INDEX

EXHIBIT INDEX			
Number	Description	Method of Filing	
2.3	Purchase and Sale Agreement, dated as of November 19, 2020, by and between NRG Solar Sunrise LLC and Clearway AC Solar Holdings LLC.	Incorporated herein by reference to Exhibit 2.1 to the Company's Current Report on Form 8-K, filed on November 20, 2020.	
3.1	Amended and Restated Certificate of Incorporation of Clearway Energy, Inc.	Incorporated herein by reference to Exhibit 3.1 to the Company's Current Report on Form 10-Q filed on May 4, 2020.	
3.2	Fourth Amended and Restated Bylaws of Clearway Energy, Inc., dated August 31, 2018.	Incorporated herein by reference to Exhibit 3.2 to the Company's Current Report on Form 8-K filed on September 5, 2018.	
4.1	Fourth Amended and Restated Limited Liability Company Agreement of NRG Yield LLC, dated as of August 31, 2018, by and between NRG Yield, Inc. and Zephyr Renewables LLC.	Incorporated herein by reference to Exhibit 10.6 to the Company's Current Report on Form 8-K filed on September 5, 2018.	
4.2	Specimen Class A Common Stock Certificate.	Incorporated herein by reference to Exhibit 4.13 to the Company's Annual Report on Form 10-K filed on February 28, 2019.	
4.3	Specimen Class C Common Stock Certificate.	Incorporated herein by reference to Exhibit 4.14 to the Company's Annual Report on Form 10-K filed on February 28, 2019.	
4.4	Indenture, dated December 11, 2019, among Clearway Energy Operating LLC, the guarantors named therein and Delaware Trust Company, as trustee.	Incorporated herein by reference to Exhibit 4.1 to the Company's Current Report on Form 8-K filed on December 12, 2019.	
4.5	Form of 4.750% Senior Notes due 2028.	Incorporated herein by reference to Exhibit 4.2 to the Company's Current Report on Form 8-K filed on December 12, 2019.	
4.6	First Supplemental Indenture, dated as of January 6, 2020, among Clearway Energy Operating LLC, the guarantors named therein and Delaware Trust Company,	Incorporated herein by reference to Exhibit 4.3 to the Company's Current Report on Form 8-K filed on January 8, 2020.	
4.7	Second Supplemental Indenture, dated as of February 26, 2020, among Clearway Energy Operating LLC, the guarantors named therein and Delaware Trust Company.	Incorporated herein by reference to Exhibit 4.3 to the Company's Current Report on Form 8-K filed on March 3, 2020.	
4.8	Third Supplemental Indenture, dated as of July 17, 2020, among Clearway Energy Operating LLC, the guarantors named therein and Delaware Trust Company.	Incorporated herein by reference to Exhibit 4.3 to the Company's Current Report on Form 8-K filed on July 21, 2020.	
4.9	Fourth Supplemental Indenture, dated as of August 17, 2020, among Clearway Energy Operating LLC, the guarantors named therein and Delaware Trust Company.	Incorporated herein by reference to Exhibit 4.3 to the Company's Current Report on Form 8-K filed on August 20, 2020.	
4.10	Fifth Supplemental Indenture, dated as of November 18, 2020, among Clearway Energy Operating LLC, the guarantors named therein and Delaware Trust Company.	Incorporated herein by reference to Exhibit 4.3 to the Company's Current Report on Form 8-K filed on November 19, 2020.	
4.11	Sixth Supplemental Indenture, dated as of December 1, 2020, among Clearway Energy Operating LLC, the guarantors named therein and Delaware Trust Company.	Incorporated herein by reference to Exhibit 4.3 to the Company's Current Report on Form 8-K filed on December 4, 2020.	
4.12	Seventh Supplemental Indenture, dated as of December 23, 2020, among Clearway Energy Operating LLC, the guarantors named therein and Delaware Trust Company.	Incorporated herein by reference to Exhibit 4.3 to the Company's Current Report on Form 8-K filed on December 29, 2020.	
4.13	Eighth Supplemental Indenture, dated as of February 3, 2021, among Clearway Energy Operating LLC, the guarantors named therein and Delaware Trust Company.	Incorporated herein by reference to Exhibit 4.3 to the Company's Current Report on Form 8-K filed on February 5, 2021.	
4.14	Indenture, dated March 9, 2021, among Clearway Energy Operating LLC, the guarantors named therein and Delaware Trust Company, as trustee.	Incorporated herein by reference to Exhibit 4.1 to the Company's Current Report on Form 8-K filed on March 9, 2021.	
4.15	Form of 3.750% Senior Notes due 2031.	Incorporated herein by reference to Exhibit 4.2 to the Company's Current Report on Form 8-K filed on March 9, 2021.	
4.16	Ninth Supplemental Indenture, dated as of May 14, 2021, among Clearway Energy Operating LLC, the guarantors named therein and Delaware Trust Company.	Incorporated herein by reference to Exhibit 4.2 to the Company's Current Report on Form 8-K filed on May 19, 2021.	
4.17	First Supplemental Indenture, dated as of May 14, 2021, among Clearway Energy Operating LLC, the guarantors named therein and Delaware Trust Company.	Incorporated herein by reference to Exhibit 4.3 to the Company's Current Report on Form 8-K filed on May 19, 2021.	
4.18	Indenture, dated October 1, 2021, among Clearway Energy Operating LLC, the guarantors named therein and Delaware Trust Company, as trustee.	Incorporated herein by reference to Exhibit 4.1 to the Company's Current Report on Form 8-K filed on October 1, 2021.	

4.19	Form of 3.750% Senior Notes due 2032.	Incorporated herein by reference to Exhibit 4.2 to the Company's Current Report on
4.20	Tenth Supplemental Indenture, dated as of October 7, 2021, among Clearway Energy Operating LLC, the guarantors named therein and Delaware Trust Company.	Form 8-K filed on October 1, 2021. Incorporated herein by reference to Exhibit 4.2 to the Company's Current Report on Form 8-K filed on October 8, 2021.
4.21	Second Supplemental Indenture, dated as of October 7, 2021, among Clearway Energy Operating LLC, the guarantors named therein and Delaware Trust Company.	Incorporated herein by reference to Exhibit 4.3 to the Company's Current Report on Form 8-K filed on October 8, 2021.
4.22	First Supplemental Indenture, dated as of October 7, 2021, among Clearway Energy Operating LLC, the guarantors named therein and Delaware Trust Company.	Incorporated herein by reference to Exhibit 4.4 to the Company's Current Report on Form 8-K filed on October 8, 2021.
4.23	Eleventh Supplemental Indenture, dated as of May 25, 2022, among Clearway Energy Operating LLC, the guarantors named therein and Delaware Trust Company.	Incorporated herein by reference to Exhibit 4.1 to the Company's Current Report on Form 8-K filed on June 1, 2022.
4.24	Third Supplemental Indenture, dated as of May 25, 2022, among Clearway Energy Operating LLC, the guarantors named therein and Delaware Trust Company.	Incorporated herein by reference to Exhibit 4.2 to the Company's Current Report on Form 8-K filed on June 1, 2022.
4.25	Second Supplemental Indenture, dated as of May 25, 2022, among Clearway Energy Operating LLC, the guarantors named therein and Delaware Trust Company.	Incorporated herein by reference to Exhibit 4.3 to the Company's Current Report on Form 8-K filed on June 1, 2022.
4.26	Twelfth Supplemental Indenture, dated as of February 14, 2023, among Clearway Energy Operating LLC, the guarantors named therein and Delaware Trust Company.	Incorporated herein by reference to Exhibit 4.1 to the Company's Current Report on Form 8-K filed on February 21, 2023.
4.27	Fourth Supplemental Indenture, dated as of February 14, 2023, among Clearway Energy Operating LLC, the guarantors named therein and Delaware Trust Company.	Incorporated herein by reference to Exhibit 4.2 to the Company's Current Report on Form 8-K filed on February 21, 2023.
4.28 4.29	Third Supplemental Indenture, dated as of February 14, 2023, among Clearway Energy Operating LLC, the guarantors named therein and Delaware Trust Company. Description of Securities.	Incorporated herein by reference to Exhibit 4.3 to the Company's Current Report on Form 8-K filed on February 21, 2023. Filed herewith.
10.1	Master Services Agreement, dated as of August 31, 2018, by and among NRG Yield, Inc., NRG Yield LLC,	Incorporated herein by reference to Exhibit 10.1 to the Company's Current Report
10.2	NRG Yield Operating LLC and Zephyr Renewables LLC.	on Form 8-K filed on September 5, 2018.
10.2	Master Services Agreement, dated as of August 31, 2018, by and among Zephyr Renewables LLC, NRG Yield, Inc., NRG Yield LLC, and NRG Yield Operating LLC.	Incorporated herein by reference to Exhibit 10.2 to the Company's Current Report on Form 8-K filed on September 5, 2018.
10.3.1	Right of First Offer Agreement, dated as of August 31, 2018, by and among NRG Yield, Inc., Zephyr Renewables LLC and solely for purposes of Section 2.4, GIP III Zephyr Acquisition Partners, L.P.	Incorporated herein by reference to Exhibit 10.3 to the Company's Current Report on Form 8-K filed on September 5, 2018.
10.3.2	First Amendment to Right of First Offer Agreement, dated February 14, 2019, by and between Clearway Energy Group LLC and Clearway Energy, Inc.	Incorporated herein by reference to Exhibit 10.1 to the Company's Current Report on Form 8-K filed on February 14, 2019.
10.3.3	Second Amendment to Right of First Offer Agreement, dated August 1, 2019, by and between Clearway Energy, Group LLC and Clearway Energy, Inc.	Incorporated herein by reference to Exhibit 10.1 to the Company's Quarterly Report on Form 10-Q filed on August 6, 2019.
10.3.4	Third Amendment to Right of First Offer Agreement, dated as of December 6, 2019, by and between Clearway Energy Group LLC, Clearway Energy, Inc. and GIP III Zephyr Acquisition Partners, L.P.	Incorporated herein by reference to Exhibit 10.1 to the Company's Current Report on Form 8-K filed on December 9, 2019.
10.3.5	Fourth Amendment to Right of First Offer Agreement, dated as of November 2, 2020, by and between Clearway Energy Group LLC and Clearway Energy, Inc.	Incorporated herein by reference to Exhibit 10.1 to the Company's Quarterly Report on Form 10-0 filed on November 5, 2020.
10.4	Zephyr Voting and Governance Agreement, dated as of August 31, 2018, by and between NRG Yield, Inc. and Zephyr Renewables LLC.	Incorporated herein by reference to Exhibit 10.4 to the Company's Current Report on Form 8-K filed on September 5, 2018.
10.5	Third Amended and Restated Right of First Offer Agreement, dated as of August 31, 2018, by and between NRG Yield, Inc. and NRG Energy, Inc.	Incorporated herein by reference to Exhibit 10.5 to the Company's Current Report on Form 8-K filed on September 5, 2018.
10.6	Transition Services Agreement, dated August 31, 2018, by and between NRG Yield, Inc. and NRG Energy, Inc.	Incorporated herein by reference to Exhibit 10.7 to the Company's Current Report on Form 8-K filed on September 5, 2018.
10.7	Termination Agreement, dated as of August 31, 2018, by and among NRG Yield, Inc., NRG Yield LLC, NRG Yield Operating LLC and NRG Energy, Inc.	Incorporated herein by reference to Exhibit 10.9 to the Company's Current Report on Form 8-K filed on September 5, 2018.
	126	

10.8†	<u>Clearway Energy, Inc. Amended and Restated 2013 Equity Incentive Plan, as amended and restated effective</u> February 19, 2021.	Incorporated herein by reference to Exhibit 10.1 to the Company's Current Report on Form 8-K filed on May 3, 2021.
10.9	Form of Indemnification Agreement.	Incorporated herein by reference to Exhibit 10.10 to the Company's Annual Report on Form 10-K filed on February 28, 2019.
10.10.1	Amended and Restated Credit Agreement, dated April 25, 2014, by and among NRG Yield Operating LLC, NRG Yield LLC, Royal Bank of Canada, as Administrative Agent, the lenders party thereto. Royal Bank of Ganada, Goldman Sachs Bank USA and Bank of America, N.A., as L/C Issuers and RBC Capital Markets as Sole Left Lead Arranger and Sole Left Lead Book Runner.	Incorporated herein by reference to Exhibit 10.1 to the Company's Current Report on Form 8-K filed on April 28, 2014.
10.10.2	First Amendment to Amended & Restated Credit Agreement, dated June 26, 2015, by and among NRG Yield Operating LLC, NRG Yield LLC, Royal Bank of Canada and the Lenders party thereto.	Incorporated herein by reference to Exhibit 10.9 to the Company's Quarterly Report on Form 10-Q filed on August 4, 2015.
10.10.3	Second Amendment to Amended & Restated Credit Agreement, dated February 6, 2018, by and among NRG Yield Operating LLC, NRG Yield LLC, the guarantors party thereto, Royal Bank of Canada, as Administrative Agent, and the lenders party thereto.	Incorporated herein by reference to Exhibit 10.1 to the Company's Current Report on Form 8-K filed on February 12, 2018.
10.10.4	Third Amendment to Amended and Restated Credit Agreement and Administrative Agent Resignation and Appointment Agreement, dated as of April 30, 2018, by and among NRG Yield Operating LLC, NRG Yield LLC, the guarantors party thereto, Royal Bank of Canada, as Resigning Administrative Agent, JPMorgan Chase Bank, N.A., as Successor Administrative Agent, and the lenders party thereto.	Incorporated herein by reference to Exhibit 10.1 to the Company's Quarterly Report on Form 10-Q filed on May 3, 2018.
10.10.5	Fourth Amendment to Amended and Restated Credit Agreement, dated as of November 30, 2018, by and among Clearway Energy Operating LLC, Clearway Energy LLC, the guarantors party thereto, JPMorgan Chase Bank, N.A., as administrative agent, and the lenders party thereto.	Incorporated herein by reference to Exhibit 10.1 to the Company's Current Report on Form 8-K filed on December 6, 2018.
10.10.6	Fifth Amendment to Amended and Restated Credit Agreement, dated as of December 20, 2019, by and among Clearway Energy Operating LLC, Clearway Energy LLC, the guarantors party thereto, JPMorgan Chase Bank, N.A., as administrative agent, and the lenders party thereto.	Incorporated herein by reference to Exhibit 10.1 to the Company's Current Report on Form 8-K filed on December 23, 2019.
10.10.7	Sixth Amendment to Amended and Restated Credit Agreement, effective as of November 30, 2021, by and among Clearway Energy Operating LLC, Clearway Energy LLC, the guarantors party thereto, JPMorgan Chase Bank, N.A., as administrative agent, and the lenders party thereto.	Incorporated herein by reference to Exhibit 10.1 to the Company's Current Report on Form 8-K filed on December 1, 2021.
10.10.8	Seventh Amendment to Amended and Restated Credit Agreement, entered into as of August 15, 2022, by and among Clearway Energy Operating LLC, Clearway Energy LLC, the guarantors party thereto, JPMorgan Chase Bank, N.A., as administrative agent, and the lenders party thereto.	Incorporated herein by reference to Exhibit 10.1 to the Company's Current Report on Form 8-K filed on August 19, 2022.
10.11†	Form of Clearway Energy, Inc. 2013 Equity Incentive Plan Restricted Stock Unit Agreement for Officers.	Incorporated herein by reference to Exhibit 10.22 to the Company's Annual Report on Form 10-K filed on February 28, 2019.
10.12†	Form of Clearway Energy, Inc. 2013 Equity Incentive Plan Restricted Stock Unit Agreement for Non-officers.	Incorporated herein by reference to Exhibit 10.23 to the Company's Annual Report on Form 10-K filed on February 28, 2019.
10.13†	Form of Clearway Energy, Inc. 2013 Equity Incentive Plan Relative Performance Stock Unit Agreement.	Incorporated herein by reference to Exhibit 10.24 to the Company's Annual Report on Form 10-K filed on February 28, 2019.
10.14†	Clearway Energy, Inc. Annual Incentive Plan.	Incorporated herein by reference to Exhibit 10.25 to the Company's Annual Report on Form 10-K filed on February 28, 2019.
10.15†	Clearway Energy, Inc. Involuntary Severance Plan.	Incorporated herein by reference to Exhibit 10.26 to the Company's Annual Report on Form 10-K filed on March 2, 2020.
10.16†	Clearway Energy, Inc. Executive Change-in-Control and General Severance Plan.	Incorporated by reference to Exhibit 10.19 to the Company's Annual Report on Form 10-K, filed on March 1, 2021.
10.17†	Clearway Energy, Inc. Key Management Change-in-Control and General Severance Plan.	Incorporated by reference to Exhibit 10.20 to the Company's Annual Report on Form 10-K, filed on March 1, 2021.

10.18^	Consent and Indemnity Agreement, dated as of February 6, 2018, by and among NRG Energy, Inc., NRG Repowering Holdings LLC, NRG Yield, Inc., and GIP III Zephyr Acquisition Partners, L.P., and NRG Yield Operating LLC (solely with respect to Sections E.S., E.6 and G.12).
10.19	Assignment and Assumption Agreement, effective as of February 26, 2019, among Clearway Energy Operating LLC and GIP III Zephyr Carlsbad Holdings, LLC.
10.20	Amended and Restated Exchange Agreement, dated as of May 14, 2015, by and among NRG Energy, Inc., NRC Yield, Inc., and NRG Yield LLC and pursuant to a joinder thereto, dated as of August 31, 2018, Zephyr Renewables LLC.
10.21	Amended and Restated Registration Rights Agreement, dated as of May 14, 2015, by and between NRG Energy Inc. and NRG Yield, Inc. and pursuant to a joinder thereto, dated as of August 31, 2018, Zephyr Renewables LLC.
10.22*^	Purchase and Sale Agreement, dated as of April 17, 2020, by and between Clearway Energy Operating LLC and Clearway Renew LLC.
10.23*^	Membership Interest Purchase Agreement, dated as of April 17, 2020, by and between Clearway Energy Operating LLC and SP Wind Holdings, LLC.
10.24*^	Membership Interest Purchase Agreement, dated as of April 17, 2020, by and between CWSP Wildorado Elbow Holding LLC and Wind TE Holdeo LLC.
10.25†*	Membership Interest Purchase Agreement, dated as of December 21, 2020, by and between Renew Developmen HoldCo LLC and Rosamond Solar Investment LLC.
10.26†*	Membership Interest Purchase Agreement, dated as of December 21, 2020, by and between Clearway Renew LLC and Lighthouse Renewable Class A LLC.
10.27†*	Membership Interest Purchase Agreement, dated as of December 21, 2020, by and between Clearway Renew LLC and Lighthouse Renewable Class A LLC.
10.28*^	Second Amended and Restated Limited Liability Company Agreement of Pinnacle Repowering Partnership LLC, dated as of February 26, 2021.
10.29	Fifth Amendment to Right of First Offer Agreement, dated as of August 2, 2021, by and between Clearway Energy Group LLC and Clearway Energy, Inc.
10.30	Purchase and Sale Agreement, dated as of August 20, 2021, by and between Dominion Solar Projects III, Inc. and Utah Solar Holdings II LLC.
10.31	Amended and Restated Employment Agreement, dated September 23, 2021, by and between Clearway Energy, Inc. and Christopher Sotos.
10.32	Membership Interest Purchase Agreement, dated as of October 22, 2021, by and between Clearway Energy Operating LLC and KKR Thor Bidco, LLC.
10.33	Senior Secured Bridge Credit Agreement, dated as of November 30, 2021, by and among Clearway Energy Operating LLC. Clearway Energy LLC, the guarantors party thereto, Bank of America, N.A., as administrative agent, and the lenders party thereto.
10.34	First Amendment to Membership Interest Purchase Agreement, dated as of December 17, 2021, by and among Lighthouse Renewable Class A LLC, Clearway Renew LLC and Clearway Energy Operating LLC.
10.35	First Amendment to Membership Interest Purchase Agreement, dated as of December 29, 2021, by and among Lighthouse Renewable Class A LLC and Clearway Renew LLC.
10.36†	Clearway Energy, Inc. Amended and Restated 2013 Equity Incentive Plan, effective as of January 1, 2022.
10.37†	Clearway Energy, Inc. Annual Incentive Plan, effective as of January 1, 2022.

Incorporated by reference to Exhibit 10.34 to the Company's Annual Report on Form 10-K, filed on March 1, 2018.

Incorporated herein by reference to Exhibit 10.30 to the Company's Annual Report on Form 10-K filed on February 28, 2019.

Incorporated herein by reference to Exhibit 10.1 to the Company's Current Report on Form 8-K filed on May 15, 2015.

Incorporated herein by reference to Exhibit 10.2 to the Company's Current Report on Form 8-K filed on May 15, 2015.

Incorporated herein by reference to Exhibit 10.1 to the Company's Current Report on Form 8-K filed on April 20, 2020.

Incorporated herein by reference to Exhibit 10.2 to the Company's Current Report on Form 8-K filed on April 20, 2020.

Incorporated herein by reference to Exhibit 10.3 to the Company's Current Report on Form 8-K filed on April 20, 2020.

Incorporated herein by reference to Exhibit 10.1 to the Company's Current Report on Form 8-K filed on December 22, 2020.

Incorporated herein by reference to Exhibit 10.2 to the Company's Current Report on Form 8-K filed on December 22, 2020.

Incorporated herein by reference to Exhibit 10.3 to the Company's Current Report on Form 8-K filed on December 22, 2020.

Incorporated by reference to Exhibit 10.31 to the Company's Annual Report on Form 10-K, filed on March 1, 2021.

Incorporated by reference to Exhibit 10.2 to the Company's Quarterly Report on Form 10-Q, filed on August 3, 2021.

Incorporated by reference to Exhibit 10.1 to the Company's Current Report on Form 8-K, filed on August 23, 2021.

Incorporated by reference to Exhibit 10.1 to the Company's Current Report on Form 8-K, filed on September 23, 2021.

Incorporated by reference to Exhibit 10.1 to the Company's Current Report on Form 8-K, filed on October $26,\,2021$.

Incorporated by reference to Exhibit 10.2 to the Company's Current Report on Form 8-K, filed on December 1, 2021.

Incorporated herein by reference to Exhibit 10.1 to the Company's Current Report on Form 8-K filed on January 18, 2022.

Incorporated herein by reference to Exhibit 10.2 to the Company's Current Report on Form 8-K filed on January 18, 2022.

Incorporated herein by reference to Exhibit 10.3 to the Company's Quarterly Report on Form 10-Q filed on May $5,\,2022.$

Incorporated herein by reference to Exhibit 10.4 to the Company's Quarterly Report on Form 10-Q filed on May 5,2022.

10.38†	Clearway Energy, Inc. Involuntary Severance Plan, effective as of January 1, 2022.	Incorporated herein by reference to Exhibit 10.5 to the Company's Quarterly Report on Form 10-Q filed on May 5, 2022.
10.39†	<u>Clearway Energy, Inc. Key Management Change-in-Control and General Severance Plan, effective as of January 1, 2022.</u>	Incorporated herein by reference to Exhibit 10.6 to the Company's Quarterly Report on Form 10-Q filed on May 5, 2022.
10.40†	Clearway Energy, Inc. Executive Change-in-Control and General Severance Plan, effective as of January 1, 2022.	Incorporated herein by reference to Exhibit 10.7 to the Company's Quarterly Report on Form 10-Q filed on May 5, 2022.
10.41*^	Membership Interest Purchase Agreement, dated as of December 23, 2022, by and between VP-Arica CE Seller LLC and VP-Arica Parent Holdco LLC.	Incorporated herein by reference to Exhibit 10.1 to the Company's Current Report on Form 8-K filed on December 29, 2022.
10.42	Amended and Restated Master Services Agreement, dated as of February 2, 2023, by and among Clearway Energy Group LLC, Clearway Energy Inc., Clearway Energy LLC and Clearway Energy Operating LLC.	Filed herewith.
10.43	Amended and Restated Master Services Agreement, dated as of February 2, 2023, by and among Clearway Energy, Inc., Clearway Energy LLC, Clearway Energy Operating LLC and Clearway Energy Group LLC.	Filed herewith.
16.1	Letter from KPMG LLP, dated March 15, 2021.	Incorporated herein by reference to Exhibit 16.1 to the Company's Current Report on Form 8-K filed on March 15, 2021.
21.1	Subsidiaries of Clearway Energy, Inc.	Filed herewith.
23.1	Consent of Ernst & Young LLP.	Filed herewith.
23.2	Consent of KPMG LLP.	Filed herewith.
24.1	Power of Attorney	Included on the signature page of this Annual Report on Form 10-K.
31.1	Rule 13a-14(a)/15d-14(a) certification of Christopher S. Sotos.	Filed herewith.
31.2	Rule 13a-14(a)/15d-14(a) certification of Sarah Rubenstein.	Filed herewith.
32	Section 1350 Certification.	Furnished herewith.
101 INS	Inline XBRL Instance Document.	Filed herewith.
101 SCH	Inline XBRL Taxonomy Extension Schema.	Filed herewith.
101 CAL	Inline XBRL Taxonomy Extension Calculation Linkbase.	Filed herewith.
101 DEF	Inline XBRL Taxonomy Extension Definition Linkbase.	Filed herewith.
101 LAB	Inline XBRL Taxonomy Extension Label Linkbase.	Filed herewith.
101 PRE	Inline XBRL Taxonomy Extension Presentation Linkbase.	Filed herewith.
104	Cover Page Interactive Data File (the cover page interactive date file does not appear in Exhibit 104 because its Inline XBRL tags are embedded within the Inline XBRL document)	

Indicates exhibits that constitute compensatory plans or arrangements.

This filing excludes schedules pursuant to Item 601(a)(5) of Regulation S-K, which the registrant agrees to furnish supplementary to the Securities and Exchange Commission upon request by the Commission.

Information in this exhibit identified by the mark "[***]" is confidential and has been excluded pursuant to Item 601(b)(10)(iv) of Regulation S-K because it (i) is not material and (ii) would likely cause competitive harm to the Registrant if disclosed.

Item 16 — Form 10-K Summary

None.

SIGNATURES

Pursuant to the requirements of Section 13 or 15(d) of the Securities Exchange Act of 1934, the registrant has duly caused this report to be signed on its behalf by the undersigned thereunto duly authorized.

CLEARWAY ENERGY, INC. (Registrant)

/s/ CHRISTOPHER S. SOTOS Christopher S. Sotos Chief Executive Officer (Principal Executive Officer)

Date: February 23, 2023

POWER OF ATTORNEY

Each person whose signature appears below constitutes and appoints Christopher S. Sotos, Kevin P. Malcarney and Amelia McKeithen, each or any of them, such person's true and lawful attorney-in-fact and agent with full power of substitution and resubstitution for such person and in such person's name, place and stead, in any and all capacities, to sign any and all amendments to this report on Form 10-K, and to file the same with all exhibits thereto, and other documents in connection therewith, with the Securities and Exchange Commission, granting unto said attorneys-in-fact and agents, and each of them, full power and authority to do and perform each and every act and thing necessary or desirable to be done in and about the premises, as fully to all intents and purposes as such person, hereby ratifying and confirming all that said attorneys-in-fact and agents, or any of them or his or their substitutes, may lawfully do or cause to be done by virtue hereof

Pursuant to the requirements of the Securities Exchange Act of 1934, this report has been signed below by the following persons on behalf of the registrant and in the capacities and on the dates indicated.

Signature	Title	Date
/s/ CHRISTOPHER S. SOTOS	President, Chief Executive Officer and Director	February 23, 2023
Christopher S. Sotos	(Principal Executive Officer)	1 Columny 23, 2023
/s/ SARAH RUBENSTEIN	Senior Vice President and Chief Accounting Officer	T
Sarah Rubenstein	(Principal Financial Officer and Principal Accounting Officer)	February 23, 2023
/s/ JONATHAN BRAM	Chairman of the Board	February 23, 2023
Jonathan Bram		
/s/ NATHANIEL ANSCHUETZ	Director	February 23, 2023
Nathaniel Anschuetz		1 cordary 23, 2023
/s/ BRIAN FORD	Director	February 23, 2023
Brian Ford		
/s/ BRUCE MACLENNAN	Director	February 23, 2023
Bruce MacLennan		10014419 23, 2023
/s/ DANIEL B. MORE	Director	February 23, 2023
Daniel B. More	Director	1 cordary 23, 2023
/s/ E. STANLEY O'NEAL	Director	February 23, 2023
E. Stanley O'Neal	2.000	
/s/ JENNIFER LOWRY	Director	February 23, 2023
Jennifer Lowry	_ Director	
/s/ GUILLAUME HÉDIARD	Director	February 23, 2023
Guillaume Hédiard	Director	10014111 23, 2023
/s/ VINCENT STOQUART	Director	February 23, 2023
Vincent Stoquart		
/s/ EMMANUEL BARROIS	Director	February 23, 2023
Emmanuel Barrois	DIECTOI	

DESCRIPTION OF THE REGISTRANT'S SECURITIES REGISTERED PURSUANT TO SECTION 12 OF THE SECURITIES EXCHANGE ACT OF 1934

As of December 31, 2022, Clearway Energy, Inc. (the "Registrant" or "Clearway Inc.") had two classes of securities registered under Section 12 of the Securities Exchange Act of 1934, as amended (the "Exchange Act"): (i) Common Stock, Class A, par value \$0.01 per share, and (ii) Common Stock, Class C, par value \$0.01 per share.

Description of Clearway Inc.'s Capital Stock

The following description of Clearway Inc.'s common stock is a summary and does not purport to be complete. It is subject to and qualified in its entirety by reference to Clearway Inc.'s amended and restated certificate of incorporation, and Clearway Inc.'s fourth amended and restated bylaws, which are exhibits to this Annual Report on Form 10-K and are incorporated by reference herein. The following description may not contain all of the information that is important to you. To understand them fully, you should read Clearway Inc.'s amended and restated certificate of incorporation, Clearway Inc.'s fourth amended and restated bylaws and the applicable provisions of the Delaware General Corporation Law (the "DGCL").

Authorized Capitalization

Our authorized capital stock consists, as of December 31, 2022, of:

- (i) 500,000,000 shares of Class A common stock, par value \$0.01 per share ("Class A common stock"), of which 34,613,853 shares are issued and outstanding;
- (ii) 500,000,000 shares of Class B common stock, par value \$0.01 per share ("Class B common stock"), of which 42,738,750 shares are issued and outstanding;
- (iii) 1,000,000,000 shares of Class C common stock, par value \$0.01 per share ("Class C common stock"), of which \$2,283,460 shares are issued and outstanding;
- (iv) 1,000,000,000 shares of Class D common stock, par value \$0.01 per share ("Class D common stock"), of which 42,336,750 shares are issued and outstanding; and
- (v) 10,000,000 shares of preferred stock, par value \$0.01 per share, none of which are issued and outstanding.

In addition, as of December 31, 2022, (i) an aggregate of 3,110,282 shares of Class A common stock and Class C common stock are reserved for issuance under Clearway Inc.'s equity-based compensation plans, (ii) an aggregate of 42,738,750 shares of Class A common stock are reserved for issuance upon the exchange of Class B units of Clearway LLC and (iii) an aggregate of 42,336,750 shares of Class C common stock are reserved for issuance upon the exchange of Class D units of Clearway LLC. Unless Clearway Inc.'s Board of Directors (the "Board of Directors") determines otherwise, Clearway Inc. will issue all shares of its capital stock in uncertificated form.

Class A Common Stock

Voting Rights

Each share of Class A common stock entitles the holder to one vote with respect to each matter presented to Clearway Inc.'s stockholders on which the holders of Class A common stock are entitled to vote. Holders of shares of Class A common stock, Class B common stock, Class C common stock and Class D common stock vote together as a single class on all matters presented to stockholders for their vote or approval, except as otherwise required by applicable law or the listing requirements of any exchange on which shares of Clearway Inc.'s common stock are listed. Holders of Class A common stock do not have cumulative voting rights. Except in respect of matters relating to the election and removal of directors on the Board of Directors and as otherwise provided in Clearway Inc.'s amended and restated certificate of incorporation or required by law, all matters to be voted on by holders of the Class A common stock, Class B common stock, and Class D common stock must be approved by a majority, on a combined basis, of such shares present in person or by proxy at the meeting and entitled to vote on the subject matter. In the case of election of directors, all matters to be voted on by stockholders must be approved by a plurality of the votes entitled to be cast by all shares of common stock on a combined basis.

Dividend Rights

Subject to preferences that may be applicable to any then outstanding preferred stock, the holders of Clearway Inc.'s outstanding shares of Class A common stock are entitled to receive dividends, if any, as may be declared from time to time by the Board of Directors out of legally available funds. Dividends upon shares of the Class A common stock may be declared by the Board of Directors at any regular or special meeting, and may be paid in cash, in property or in shares of capital stock. The holders of shares of Class A common stock and Class C common stock will share ratably in all dividends as may be declared by the Board of Directors in respect of the outstanding common stock. Before payment of any dividend, there may be set aside out of any of Clearway Inc.'s funds available for dividends, such sums as the Board of Directors deems proper as reserves to meet contingencies, or for equalizing dividends, or for repairing or maintaining any of Clearway Inc.'s property or for any proper purpose, and the Board of Directors may modify or abolish any such reserve. Furthermore, because Clearway Inc. is a holding company, its ability to pay dividends on the Class A common stock is limited by restrictions on the ability of its subsidiaries to pay dividends or make other distributions to Clearway Inc., including restrictions under the terms of the agreements governing its indebtedness.

Liquidation Rights

In the event of any voluntary or involuntary liquidation, dissolution or winding up of Clearway Inc.'s affairs, holders of shares of Class A common stock would be entitled to share ratably in Clearway Inc.'s assets that are legally available for distribution to stockholders after payment of its debts and other liabilities and the liquidation preference of any of the outstanding shares of preferred stock, subject only to the right of the holders of shares of Class B common stock and Class D common stock to receive payment for the par value of their shares in connection with Clearway Inc.'s liquidation.

Other Rights

Holders of shares of Clearway Inc.'s Class A common stock have no preemptive, conversion or other rights to subscribe for additional shares. All outstanding shares are, when sold, validly issued, fully paid and nonassessable. The rights, preferences and privileges of the holders of shares of Class A common stock are subject to, and may be adversely affected by, the rights of the holders of shares of any series of preferred stock that Clearway Inc. may designate and issue in the future.

Listing

The Class A common stock is listed on the NYSE under the symbol "CWEN.A."

Transfer Agent and Registrar

The transfer agent and registrar for the Class A common stock is Computershare Shareowner Services, LLC.

Class B Common Stock

Voting Rights

Each share of Class B common stock entitles the holder to one vote with respect to each matter presented to Clearway Inc.'s stockholders on which the holders of Class B common stock are entitled to vote. Holders of shares of Class A common stock, Class B common stock, Class C common stock and Class D common stock vote together as a single class on all matters presented to Clearway Inc.'s stockholders for their vote or approval, except as otherwise required by applicable law or the listing requirements of any exchange on which shares of Clearway Inc.'s common stock are listed. Holders of shares of Class B common stock do not have cumulative voting rights. Except in respect of matters relating to the election and removal of directors on the Board of Directors and as otherwise provided in Clearway Inc.'s amended and restated certificate of incorporation or required by law, all matters to be voted on by holders of shares of Class A common stock, Class B common stock, Class C common stock and Class D common stock must be approved by a majority, on a combined basis, of such shares present in person or by proxy at the meeting and entitled to vote on the subject matter. In the case of election of directors, all matters to be voted on by Clearway Inc.'s stockholders must be approved by a plurality of the votes entitled to be cast by all shares of common stock on a combined basis.

Dividend and Liquidation Rights

Holders of shares of Class B common stock do not have any right to receive dividends, other than dividends payable solely in shares of Class B common stock in the event of payment of a dividend in shares of common stock payable to holders of Class A common stock and Class C common stock, or to receive a distribution upon liquidation or winding up except for their right to receive payment for the par value of their shares of Class B common stock in connection with Clearway Inc.'s liquidation.

Mandatory Redemption

Shares of Class B common stock are subject to redemption at a price per share equal to par value upon the conversion of Class B units of Clearway LLC to Class A units of Clearway LLC. Shares of Class B common stock so redeemed are automatically cancelled and are not available to be reissued.

Class C Common Stock

Voting Rights

Each share of Class C common stock entitles the holder to 1/100th of one vote with respect to each matter presented to Clearway Inc.'s stockholders on which the holders of Class C common stock are entitled to vote. Holders of shares of Class A common stock, Class B common stock, Class C common stock and Class D common stock vote together as a single class on all matters presented to stockholders for their vote or approval, except as otherwise required by applicable law or the listing requirements of any exchange on which shares of Clearway Inc.'s common stock are listed. Holders of shares of Class C common stock do not have cumulative voting rights. Except in respect of matters relating to the election and removal of directors on the Board of Directors and as otherwise provided in Clearway Inc.'s amended and restated certificate of incorporation or required by law, all matters to be voted on by holders of shares of the Class A common stock, Class B common stock, Class C common stock and Class D common stock must be approved by a majority, on a combined basis, of such shares present in person or by proxy at the meeting and entitled to vote on the subject matter. In the case of election of directors, all matters to be voted on by stockholders must be approved by a plurality of the votes entitled to be cast by all shares of common stock on a combined basis.

Dividend Rights

Subject to preferences that may be applicable to any then outstanding preferred stock, the holders of Clearway Inc.'s outstanding shares of Class C common stock are entitled to receive dividends, if any, as may be declared from time to time by the Board of Directors out of legally available funds. Dividends upon shares of Class C common stock may be declared by the Board of Directors at any regular or special meeting, and may be paid in cash, in property or in shares of capital stock. The holders of shares of Class C common stock and Class A common stock will share ratably in all dividends as may be declared by the Board of Directors in respect of the outstanding common stock. Before payment of any dividend, there may be set aside out of any of Clearway Inc.'s funds available for dividends, such sums as the Board of Directors deems proper as reserves to meet contingencies, or for equalizing dividends, or for repairing or maintaining any of Clearway Inc.'s property or for any proper purpose, and the Board of Directors may modify or abolish any such reserve. Furthermore, because Clearway Inc. is a holding company, its ability to pay dividends on shares of Class C common stock is limited by restrictions on the ability of its subsidiaries to pay dividends or make other distributions to Clearway Inc., including restrictions under the terms of the agreements governing its indebtedness.

Liquidation Rights

In the event of any voluntary or involuntary liquidation, dissolution or winding up of Clearway Inc.'s affairs, holders of shares of Class C common stock would be entitled to share ratably in Clearway Inc.'s assets that are legally available for distribution to stockholders after payment of its debts and other liabilities and the liquidation preference of any of the outstanding shares of preferred stock, subject only to the right of the holders of shares of Class B common stock and Class D common stock to receive payment for the par value of their shares in connection with Clearway Inc.'s liquidation.

Other Rights

Holders of shares of Clearway Inc.'s Class C common stock have no preemptive, conversion or other rights to subscribe for additional shares. All outstanding shares are, when issued, validly issued, fully paid and nonassessable. The rights, preferences and privileges of the holders of shares of Class C common stock are subject to, and may be adversely affected by, the rights of the holders of shares of any series of preferred stock that Clearway Inc. may designate and issue in the future.

Equal Status

Except as expressly provided in Clearway Inc.'s amended and restated certificate of incorporation, including with respect to voting rights, shares of Class C common stock have the same rights and privileges and rank equally, share ratably and are identical in all respects to the shares of Class A common stock as to all matters, including in the event of a liquidation or in connection with a change of control. In the event of any merger, consolidation, or other business combination requiring the approval of Clearway Inc.'s stockholders entitled to vote thereon (whether or not Clearway Inc. is the surviving entity), the holders of shares of Class C common stock will receive the same amount and form of consideration on a per share basis as the consideration, if any, received by holders of shares of Class A common stock in connection with such merger, consolidation or combination (and if holders of shares of Class A common stock are entitled to make an election as to the amount or form of consideration that such holders will receive in any such merger, consolidation or combination with respect to their shares of Class A common stock, then the holders of shares of Class C common stock will be entitled to make the same election as to their shares of Class C common stock or Class B common stock by any third party pursuant to an agreement to which Clearway Inc. is a party; or (ii) any tender or exchange offer or any other redemption or repurchase by Clearway Inc. to acquire any shares of Class A common stock or Class B common stock or Class B common stock, the holders of shares of Class C common stock will receive the same amount and form of consideration on a per share basis as the consideration received by holders of shares of Class A common stock will receive the same amount and form of consideration as to the amount or percentage offer or other repurchase with respect to their shares of Class A common stock, then the holders of shares of Class C common stock will be entitled to make the same election as to the amou

Listing

The Class C common stock is listed on the NYSE under the symbol "CWEN."

Transfer Agent and Registrar

The transfer agent and registrar for the Class C common stock is Computershare Shareowner Services, LLC.

Class D Common Stock

Voting Rights

Each share of Class D common stock entitles the holder to 1/100th of one vote with respect to each matter presented to Clearway Inc.'s stockholders on which the holders of Class D common stock are entitled to vote. Holders of shares of Class A common stock, Class B common stock, Class C common stock and Class D common stock vote together as a single class on all matters presented to Clearway Inc.'s stockholders for their vote or approval, except as otherwise required by applicable law or the listing requirements of any exchange on which shares of Clearway Inc.'s amended and common stock are listed. Holders of shares of Class D common stock do not have cumulative voting rights. Except in respect of matters relating to the election and removal of directors on the Board of Directors and as otherwise provided in Clearway Inc.'s amended and restated certificate of incorporation or required by law, all matters to be voted on by holders of shares of class A common stock, Class B common stock, Class C common stock, and Class D common stock must be approved by a majority, on a combined basis, of such shares present in person or by proxy at the meeting and entitled to vote on the subject matter. In the case of election of directors, all matters to be voted on by Clearway Inc.'s stockholders must be approved by a plurality of the votes entitled to be cast by all shares of common stock on a combined basis.

Dividend and Liquidation Rights

Holders of shares of Class D common stock do not have any right to receive dividends, other than dividends payable solely in shares of Class D common stock in the event of payment of a dividend in shares of common stock payable to holders of Class A common stock and Class C common stock, or to receive a distribution upon liquidation or winding up except for their right to receive payment for the par value of their shares of Class D common stock in connection with Clearway Inc.'s liquidation.

Mandatory Redemption

Shares of Class D common stock are subject to redemption at a price per share equal to par value upon the conversion of Class D units of Clearway LLC. Shares of Class D common stock so redeemed are automatically cancelled and are not available to be reissued.

Authorized but Unissued Capital Stock

Delaware law does not require stockholder approval for any issuance of authorized shares. However, the listing requirements of the NYSE, which would apply so long as the shares of Class A common stock and Class C common stock remain listed on the NYSE, require stockholder approval of certain issuances equal to or exceeding 20% of the then outstanding voting power or the then outstanding number of shares of Class A common stock and Class C common stock. These additional shares may be used for a variety of corporate purposes, including future public offerings, to raise additional capital or to facilitate acquisitions.

One of the effects of the existence of unissued and unreserved common stock or preferred stock may be to enable the Board of Directors to issue shares to persons friendly to current management, which issuance could render more difficult or discourage an attempt to obtain control of Clearway Inc. by means of a merger, tender offer, proxy contest or otherwise, and thereby protect the continuity of Clearway Inc.'s management and possibly deprive the stockholders of opportunities to sell their shares at prices higher than prevailing market prices.

Preferred Stock

Under Clearway Inc.'s amended and restated certificate of incorporation, Clearway Inc. will continue to be authorized to issue up to 10,000,000 shares of preferred stock, par value \$0.01 per share, none of which is issued and outstanding.

The Board of Directors is authorized to provide for the issuance of shares of preferred stock in one or more series and to fix the preferences, powers and relative, participating, optional or other special rights, and qualifications, limitations or restrictions thereof, including the dividend rate, conversion rights, voting rights, redemption rights and liquidation preference and to fix the number of shares to be included in any such series without any further vote or action by Clearway Inc.'s stockholders. Any preferred stock so issued may rank senior to Clearway Inc.'s common stock with respect to the payment of dividends or amounts upon liquidation, dissolution or winding up, or both. The issuance of preferred stock may have the effect of delaying, deferring or preventing a change in control of Clearway Inc. without further action by the stockholders and may adversely affect the voting and other rights of the holders of common stock. The issuance of preferred stock with voting and conversion rights may adversely affect the voting power of the holders of common stock, including the loss of voting control to others. At present, Clearway Inc. has no plans to issue any preferred stock.

Antitakeover Effects of Delaware Law and Clearway Inc.'s Certificate of Incorporation and Bylaws

In addition to the disproportionate voting rights that Global Infrastructure Investors III, LLC ("GIP") and TotalEnergies SE ("TotalEnergies") have a result of their indirect ownership of Class B common stock and Class D common stock through their joint ownership of Clearway Energy Group LLC ("CEG"), some provisions of Delaware law contain, and Clearway Inc.'s amended and restated certificate of incorporation and Clearway Inc.'s fourth amended and restated bylaws described below contain, a number of provisions which may have the effect of encouraging persons considering unsolicited tender offers or other unilateral takeover proposals to negotiate with the Board of Directors rather than pursue non-negotiated takeover attempts, which Clearway Inc. believes may result in an improvement of the terms of any such acquisition in favor of Clearway Inc.'s stockholders. However, they also give the Board of Directors the power to discourage acquisitions that some stockholders may favor.

Undesignated Preferred Stock

The ability to authorize undesignated preferred stock will make it possible for the Board of Directors to issue preferred stock with superior voting, special approval, dividend or other rights or preferences on a discriminatory basis that could impede the success of any attempt to acquire Clearway Inc.. These and other provisions may have the effect of deferring, delaying or discouraging hostile takeovers, or changes in control or management of the company.

Meetings and Elections of Directors

Special Meetings of Stockholders. Clearway Inc.'s amended and restated certificate of incorporation provides that a special meeting of stockholders may be called only by the Board of Directors by a resolution adopted by the affirmative vote of a majority of the total number of directors then in office.

Elimination of Stockholder Action by Written Consent. Clearway Inc.'s amended and restated certificate of incorporation and its fourth amended and restated bylaws provide that holders of Clearway Inc.'s common stock cannot act by written consent in lieu of a meeting.

Vacancies. Any vacancy occurring on the Board of Directors and any newly created directorship may be filled only by a majority of the directors remaining in office (even if less than a quorum), subject to the rights of holders of any series of preferred stock.

Amendments

Amendments of Certificate of Incorporation. The provisions described above under "—Special Meetings of Stockholders," "—Elimination of Stockholder Action by Written Consent" and "—Vacancies" may be amended only by the affirmative vote of holders of at least two-thirds of the combined voting power of outstanding shares of Clearway Inc.'s capital stock entitled to vote in the election of directors, voting together as a single class.

Amendment of Bylaws. The Board of Directors has the power to make, alter, amend, change or repeal Clearway Inc.'s bylaws or adopt new bylaws by the affirmative vote of a majority of the total number of directors then in office.

Notice Provisions Relating to Stockholder Proposals and Nominees

Clearway Inc.'s fourth amended and restated bylaws also impose some procedural requirements on stockholders who wish to make nominations in the election of directors or propose any other business to be brought before an annual or special meeting of stockholders.

Specifically, a stockholder may (i) bring a proposal before an annual meeting of stockholders, (ii) nominate a candidate for election to the Board of Directors at an annual meeting of stockholders, or (iii) nominate a candidate for election to the Board of Directors at a special meeting of stockholders that has been called for the purpose of electing directors, only if such stockholder delivers timely notice to Clearway Inc.'s corporate secretary. The notice must be in writing and must include certain information and comply with the delivery requirements as set forth in the bylaws.

To be timely, a stockholder's notice must be received at Clearway Inc.'s principal executive offices:

- in the case of a nomination or other business in connection with an annual meeting of stockholders, not later than the close of business on the 90th day nor earlier than the close of business on the 120th day prior to the first anniversary of the previous year's annual meeting of stockholders; provided, however, that if the date of the annual meeting is advanced more than 30 days before or delayed more than 70 days after the first anniversary of the preceding year's annual meeting, notice by the stockholder must be delivered not earlier than the close of business on the 120th day prior to such annual meeting and not later than the close of business on the later of the 90th day prior to such annual meeting or the 10th day following the day on which public announcement of the date of such meeting is first made by Clearway Inc.;
- in the case of a nomination in connection with a special meeting of stockholders, not earlier than the 120th day prior to such special meeting and not later than the close of business on the later of the 90th day before such special meeting or the 10th day following the day on which public announcement of the date of such meeting is first made by Clearway Inc..

With respect to special meetings of stockholders, Clearway Inc.'s fourth amended and restated bylaws provide that only such business shall be conducted as shall have been stated in the notice of the meeting.

Delaware Antitakeover Law

Clearway Inc. is presently subject to Section 203 of the DGCL. Section 203 provides that, subject to certain exceptions specified in the law, a Delaware corporation shall not engage in certain "business combinations" with any "interested stockholder" for a three-year period following the time that the stockholder became an interested stockholder unless:

- · prior to such time, the Board of Directors approved either the business combination or the transaction that resulted in the stockholder becoming an interested stockholder;
- upon consummation of the transaction that resulted in the stockholder becoming an interested stockholder, the interested stockholder owned at least 85% of the voting stock outstanding at the time the transaction commenced, excluding certain shares; or

• at or subsequent to that time, the business combination is approved by the Board of Directors and by the affirmative vote of holders of at least 66 2/3% of the outstanding voting stock that is not owned by the interested stockholder.

Generally, a "business combination" includes a merger, asset or stock sale or other transaction resulting in a financial benefit to the interested stockholder. Subject to certain exceptions, an "interested stockholder" is a person who, together with that person's affiliates and associates, owns, or within the previous three years did own, 15% or more of Clearway Inc.'s voting stock.

Under certain circumstances, Section 203 makes it more difficult for a person who would be an "interested stockholder" to effect various business combinations with a corporation for a three-year period. The provisions of Section 203 may encourage companies interested in acquiring Clearway Inc. to negotiate in advance with the Board of Directors because the stockholder approval requirement would be avoided if the Board of Directors approves either the business combination or the transaction that results in the stockholder becoming an interested stockholder. These provisions also may make it more difficult to accomplish transactions that stockholders may otherwise deem to be in their best interests.

Amendments

Any amendments to Clearway Inc.'s amended and restated certificate of incorporation, subject to the rights of holders of Clearway Inc.'s preferred stock, regarding the provisions thereof summarized under "—Antitakeover Effects of Delaware Law and Clearway Inc.'s Certificate of Incorporation and Bylaws" will require the affirmative vote of at least 66 2/3% of the voting power of all shares of common stock then outstanding.

Fourth Amended and Restated Limited Liability Company Agreement of Clearway Energy LLC

The following is a description of the material terms of the fourth amended and restated limited liability company agreement of Clearway LLC.

Governance

Clearway Inc. serves as the sole managing member of Clearway LLC. As such, Clearway Inc., and effectively the Board of Directors, controls the business and affairs of Clearway LLC and is responsible for the management of its business. No other member of Clearway LLC, in its capacity as such, has any authority or right to control the management of Clearway LLC or to bind it in connection with any matter. Any amendment, supplement or waiver of the Clearway LLC operating agreement must be approved by a majority of Clearway Inc.'s independent directors.

Voting and Economic Rights of Members

Clearway LLC has issued four classes of units: Class A units and Class C units, which may only be issued to Clearway Inc., as the sole managing member, and Class B units and Class D units, which may only be issued to CEG and held by CEG or its permitted transferees. Units of each of the four classes have equivalent economic and other rights, except that upon issuance, each holder of a Class B unit will also be issued a share of Clearway Inc.'s Class B common stock and each holder of a Class D unit will also be issued a share of Clearway Inc.'s Class D common stock. Each Class B unit is exchangeable for a share of Clearway Inc.'s Class A common stock, subject to equitable adjustments for stock splits, dividends and reclassifications in accordance with the terms of the Amended and Restated Exchange Agreement (as described below), and each Class D unit is exchangeable for a share of Clearway Inc.'s Class C common stock, subject to equitable adjustments for stock splits, dividends and reclassifications in accordance with the terms of the Amended and Restated Exchange Agreement. When CEG or its permitted transferee exchanges a Class B unit of Clearway Inc.'s Class A common stock, Clearway Inc. will automatically redeem and cancel a corresponding share of Class B common stock, and the Class B unit will automatically redeem and cancel a corresponding share of Clearway Inc. When CEG or its permitted transferee exchanges a Class D unit of Clearway LLC for a share of Clearway Inc. When CEG or its permitted transferee exchanges a Class D unit of Clearway LLC for a share of Clearway Inc. will automatically redeem and cancel a corresponding share of Clearway Inc.'s Class C common stock, Clearway Inc. will automatically redeem and cancel a corresponding share of Clearway Inc. will automatically convert into a Class C unit of Clearway Inc. will automatically convert into a Class C unit of Clearway Inc. will automatically convert into a Class C unit of Clearway Inc. will automatically convert into a Class C unit of Clearway In

Net profits and net losses and distributions by Clearway LLC are allocated and made to holders of units in accordance with the respective number of membership units of Clearway LLC held. Clearway LLC will make distributions to Clearway Inc. and CEG for the purpose of funding tax obligations in respect of income of Clearway LLC that is allocated to the members of Clearway LLC. However, Clearway LLC may not make any distributions to its members if doing so would violate any agreement to which it is then a party or any law then applicable to it, have the effect of rendering it insolvent or result in it having net capital lower than that required by applicable law. Additionally, because all of Clearway Inc.'s operations are conducted through Clearway Energy Operating LLC ("Clearway Operating LLC"), a wholly owned subsidiary of Clearway LLC, and Clearway Operating LLC's Amended and Restated Credit Agreement restricts the ability of Clearway Operating LLC to make distributions to Clearway LLC, Clearway LLC may not have any funds available to make distributions to Clearway Inc. and CEG (including with respect to tax obligations).

Coordination of Clearway Inc. and Clearway LLC

At any time Clearway Inc. issues a share of its Class A common stock or Class C common stock for cash, the net proceeds therefrom will promptly be transferred to Clearway LLC and Clearway LLC will either:

- transfer a newly issued Class A unit of Clearway LLC to Clearway Inc. in the case of the issuance of a share of Class A common stock, or transfer a newly issued Class C unit of Clearway LLC to Clearway Inc. in the case of the issuance of a share of Class C common stock; or
- use the net proceeds to purchase a Class B unit of Clearway LLC from CEG in the case of the issuance of a share of Class A common stock, which Class B unit will automatically convert into a Class A unit of Clearway LLC when transferred to Clearway Inc. or use the net proceeds to purchase a Class D unit of Clearway LLC from CEG in the case of the issuance of a share of Class C common stock, which Class D unit will automatically convert into a Class C unit of Clearway LLC when transferred to Clearway Inc.

In the event Clearway LLC purchases a Class B unit or a Class D unit of Clearway LLC from CEG, Clearway Inc. will concurrently redeem and cancel the corresponding share of its Class B common stock or Class D common stock, as applicable.

If Clearway Inc. issues other classes or series of equity securities, Clearway LLC will issue, and Clearway Inc. will use the net proceeds therefrom to purchase, an equal amount of units with designations, preferences and other rights and terms that are substantially the same as Clearway Inc.'s newly-issued equity securities. Conversely, if Clearway Inc. elects to redeem any shares of its Class A common stock or Class C common stock (or its equity securities of other classes or series) for cash, Clearway LLC will, immediately prior to such redemption, redeem an equal number of Class A units or Class C units (or its units of the corresponding classes or series) held by Clearway Inc. upon the same terms and for the same price, as the shares of Class A common stock or Class C common stock (or equity securities of such other classes or series) so redeemed.

Issuances and Transfer of Units

Class A units and Class C units may only be issued to Clearway Inc., as the sole managing member of Clearway LLC, and are non-transferable except upon redemption by Clearway LLC. Class B units and Class D units may only be issued to CEG. Class B units and Class D units may not be transferred without Clearway Inc.'s consent, which may not be unreasonably withheld, conditioned or delayed, except CEG may transfer Class B units or Class D units to any of its direct or indirect limited partners or other equityholders and to a permitted transferee (including an affiliate) without Clearway Inc.'s consent. CEG may not transfer any Class B units or Class D units to any person unless CEG transfers an equal number of shares of Clearway Inc.'s Class B common stock or Class D common stock, as applicable, to the same transferee.

Amended and Restated Exchange Agreement

Clearway Inc. entered into an amended and restated exchange agreement pursuant to which CEG (as successor-in-interest to NRG Energy, Inc.) (and certain permitted assignees and permitted transferees who acquire Class B units or Class D units of Clearway LLC) may from time to time cause Clearway LLC to exchange its Class B units for shares of Clearway Inc.'s Class A common stock on a one-for-one basis, subject to adjustments for stock splits, stock dividends and reclassifications, or to exchange its Class D units for shares of Clearway Inc.'s Class C common stock on a one-for-one basis, subject to adjustments for stock splits, stock dividends, and reclassifications (the "Amended and Restated Exchange Agreement"). The Amended and Restated Exchange Agreement also provides that, subject to certain exceptions, holders do not have the right to cause Clearway LLC to exchange Class B or Class D units if Clearway LLC determines that such exchange would be prohibited by law or regulation or would violate other agreements to which Clearway Inc. may be subject, and Clearway Inc. may impose additional restrictions on exchange that it determines necessary or advisable so that Clearway LLC is not treated as a "publicly traded partnership" for U.S. federal income tax purposes.

When CEG or its permitted transferee exchanges a Class B unit of Clearway LLC for a share of Clearway Inc.'s Class A common stock, Clearway Inc. will automatically redeem and cancel a corresponding share of Clearway Inc.'s Class B common stock and the Class B unit will automatically convert into a Class A unit when issued to Clearway Inc. Similarly, when CEG or its permitted transferee exchanges a Class D unit of Clearway LLC for a share of Clearway Inc.'s Class C common stock, Clearway Inc. will automatically redeem and cancel a corresponding share of Clearway Inc.'s Class D common stock and the Class D unit will automatically convert into a Class C unit when issued to Clearway Inc. As a result, when a holder exchanges its Class B units for shares of Clearway Inc.'s Class C common stock, Clearway Inc.'s interest in Clearway LLC will be correspondingly increased. Clearway Inc. has reserved for issuance 42,738,750 shares of Clearway Inc.'s Class C common stock, which is the aggregate number of shares of Class A common stock expected to be issued over time upon the exchange of all Class B units of Clearway LLC currently outstanding, and 42,738,750 shares of Clearway Inc.'s Class C common stock, which is the aggregate number of shares of Class C common stock expected to be issued over time upon the exchange of all Class D units of Clearway LLC currently outstanding.

Indemnification and Exculpation

To the extent permitted by applicable law, Clearway LLC will indemnify its managing member, Clearway Inc.'s authorized officers and Clearway Inc.'s other employees and agents from and against any losses, liabilities, damages, costs, expenses, fees or penalties incurred in connection with serving in such capacities, provided that the acts or omissions of these indemnified persons are not the result of fraud, intentional misconduct or a violation of the implied contractual duty of good faith and fair dealing, or any lesser standard of conduct permitted under applicable law.

Such authorized officers and other employees and agents will not be liable to Clearway LLC, its members or their affiliates for damages incurred as a result of any acts or omissions of these persons, provided that the acts or omissions of these exculpated persons are not the result of fraud, intentional misconduct or a violation of the implied contractual duty of good faith and fair dealing, or any lesser standard of conduct permitted under applicable law.

Amended and Restated Registration Rights Agreement

Clearway Inc. entered into an amended and restated registration rights agreement with CEG (as successor-in-interest to NRG) pursuant to which CEG and its affiliates will be entitled to demand registration rights, including the right to demand that a shelf registration statement be filed, and "piggyback" registration rights, for shares of Clearway Inc.'s Class A common stock that are issuable upon exchange of Class B units of Clearway LLC that it owns, and for shares of Clearway Inc.'s Class C common stock that are issuable upon exchange of Class D units of Clearway LLC that it owns.

AMENDED AND RESTATED

MASTER SERVICES AGREEMENT

by and among

CLEARWAY ENERGY GROUP LLC

and

CLEARWAY ENERGY, INC.,

CLEARWAY ENERGY LLC

and

CLEARWAY ENERGY OPERATING LLC

collectively, as Manager

Dated as of Feb 2, 2023

TABLE OF CONTENTS

ARTICLE	1 INTERPRETATION	1
1.1	Definitions	1
1.2	Headings and Table of Contents	6
1.3	Interpretation	6
1.4	Service Recipients Third Party Beneficiaries	
1.5	Actions by the Manager or the Service Recipients	
ARTICLE	2 APPOINTMENT OF THE MANAGER	7
2.1	Appointment and Acceptance	7
2.2	Other Service Recipients	7
2.3	Subcontracting and Other Arrangements	8
ARTICLE	3 SERVICES AND POWERS OF THE MANAGER	
3.1	Services	
3.2	Supervision of Manager's Activities	
3.3	Restrictions on the Manager	
3.4	Errors and Omissions Insurance	9
	4 RELATIONSHIP BETWEEN THE MANAGER AND THE SERVICE	
REC	TIPIENTS	9
4.1	Other Activities	
4.2	Independent Contractor, No Partnership or Joint Venture	9
ARTICLE	5 MANAGEMENT AND EMPLOYEES	
5.1	Management and Employees	9
ARTICLE	6 INFORMATION AND RECORDS	10
6.1	Books and Records	10
6.2	Examination of Records by the Service Recipients	10
6.3	Access to Information by Manager Group	10
6.4	Additional Information	11
6.5	Confidential Information	11
ARTICLE	7 FEES AND EXPENSES	
7.1	Annual Fee	12
7.2	Computation and Payment of Quarterly Annual Fee	
7.3	Governmental Charges	13
7.4	Computation and Payment of Governmental Charges	13
	8 REPRESENTATIONS AND WARRANTIES OF THE MANAGER	
AND	THE SERVICE RECIPIENTS	
8.1	Representations and Warranties of the Manager	
8.2	Representations and Warranties of the Service Recipients	15

ARTICLE 9	LIABILITY AND INDEMNIFICATION	15
9.1	Indemnity	
9.2	Limitation of Liability	17
9.3	Benefit to all Manager Indemnified Parties	17
ARTICLE 10	0 TERM AND TERMINATION	18
10.1	Term	
10.2	Termination by the Service Recipients	
10.3	Termination by the Manager	
10.4	Survival Upon Termination	
10.5	Action Upon Termination	
10.6	Release of Money or other Property Upon Written Request	
ADTICLE 11	1 ARBITRATION	20
11.1	Dispute	
11.1	Arbitration	
11.3	Continued Performance	
11.3	Urgent Relief	
11.4	Orgent Rener.	
ARTICLE 12	2 GENERAL PROVISIONS	22
12.1	Amendment, Waiver	
12.2	Assignment	
12.3	Failure to Pay When Due	
12.4	Invalidity of Provisions.	
12.5	Entire Agreement	
12.6	Mutual Waiver of Jury Trial	
12.7	Consent to Jurisdiction.	
12.8	Governing Law	24
12.9	Enurement	
12.10	Notices	25
12.11	Further Assurances.	26
12.12	Counterparts	26
Appendices		
• •	Comicos	
Appendix A	Services	

AMENDED AND RESTATED MASTER SERVICES AGREEMENT

This **AMENDED AND RESTATED MASTER SERVICES AGREEMENT** is made as of February 2, 2023 (the "**Effective Date**"), by and among Clearway Energy Group LLC, a Delaware limited liability company ("**CEG**"), and Clearway Energy, Inc., a Delaware corporation ("**CWEN**"), Clearway Energy LLC, a Delaware limited liability company ("**CE LLC**"), and Clearway Energy Operating LLC, a Delaware limited liability company ("**CE Op**" and together with CWEN and CE LLC, the "**Manager**"). Each of CEG and Manager is referred to herein as a "**Party**", and together as the "**Parties**".

RECITALS

- A. CEG directly and indirectly, as applicable, holds interests in the Service Recipients (as defined below).
- B. CEG wishes to engage the Manager to provide or arrange for other Service Providers (as defined below) to provide the services set forth in this Agreement to the Service Recipients, subject to the terms and conditions of this Agreement, and the Manager wishes to accept such engagement.
- C. The Parties entered into a Master Services Agreement dated as of August 31, 2018, and wish to amend and restate such Master Services Agreement, as set forth herein.
- D. CEG and Manager have also entered into an Amended and Restated Master Services Agreement, dated as of the date hereof (the "Corresponding MSA"), pursuant to which CEG has agreed to provide, or cause to be provided, services to Manager on the terms and conditions set forth therein.

NOW THEREFORE in consideration of the mutual representations, warranties, covenants and agreements contained in this Agreement and other good and valuable consideration (the receipt and sufficiency of which are hereby acknowledged), the Parties agree as follows:

ARTICLE 1 INTERPRETATION

1.1 Definitions

In this Agreement, except where the context otherwise requires, the following terms will have the following meanings:

- "AAA" has the meaning assigned thereto in Section 11.2.1.
- "Acquired Assets" means any renewable infrastructure asset acquired after the date hereof by any member of the CEG Group.
- "Affiliate" means with respect to any Person, any other Person that, directly or indirectly, through one or more intermediaries, Controls or is Controlled by, or is in common

Control with, such Person.

- "Agreement" means this Amended and Restated Master Services Agreement, and "herein," "hereof," "hereby," "hereunder" and similar expressions refer to this Agreement and include every instrument supplemental or ancillary to this Agreement and, except where the context otherwise requires, not to any particular article or section thereof.
- "Annual Fee" means (1) for calendar year 2023, \$2,225,000, regardless of the amount of MW under construction, and (2) for each calendar year thereafter beginning on January 1st, such amount adjusted as follows:
- a. The percentage increase or decrease in the Consumer Price Index over the immediately preceding twelve (12) months, as calculated using the Consumer Price Index, "All Urban Consumers; U.S. City Average," as published by the Bureau of Labor Statistics on the last publication day of the immediately preceding Quarter (e.g., the 1Q 2024 adjustment will be based on the final CPI calculation for 4Q 2023);
- b. Increased by \$750/MW for every incremental MW under construction ("MWUC") during each of the four quarterly periods during such calendar year. This pricing scaler shall also be increased or decreased by the same Consumer Price Index over the immediately preceding twelve (12) months beginning January 1st, 2024;
- The basis for determining MWUC shall be the public disclosure in CWEN's quarterly/annual filings;
- d. This amount will be renegotiated in good faith between the parties in the event that different assets under construction are initiated outside of utility or distributed solar, onshore wind, or batteries (e.g., hydrogen, offshore wind, long-duration storage, etc.).
 - "Arbitration" has the meaning assigned thereto in Section 11.2.1.
 - "Arbitrators" has the meaning assigned thereto in Section 11.2.4.
 - "Board" means the Board of Managers of Zephyr Holdings GP, LLC.
 - "Business" means the business carried on from time to time by the CEG Group.
 - "Business Day" means every day except a Saturday or Sunday, or a legal holiday in the City of New York on which banking institutions are authorized or required by law, regulation or executive order to close.
 - "CE LLC" has the meaning assigned thereto in the preamble.
 - "CE Op" has the meaning assigned thereto in the preamble "Claims" has the meaning

assigned thereto in Section 9.1.1.

"CEG" has the meaning assigned thereto in the preamble.

"CEG Group" means CEG and its direct and indirect Subsidiaries.

"Control" or "control" (including the terms "controlled by" and "under common control with"), with respect to the relationship between or among two or more Persons, means the possession, directly or indirectly, of the power to direct or cause the direction of the affairs or management of a Person, whether through the ownership of voting securities, by contract or otherwise.

"Corresponding MSA" has the meaning assigned thereto in the recitals.

"Costs" means all costs and expenses incurred by the Manager Group in connection with the provision of the Services. Without limiting the generality of the foregoing, Costs are expected to include, among other things: (a) fees, costs and expenses incurred in connection the calculation and payment of taxes and the preparation and filing of tax returns; (b) fees, costs and expenses in connection with the procurement and allocation of insurance; (c) fees, costs and expenses incurred in connection with acquisition of information technology assets and implementation of information technology systems; and (d) any other fees, costs and expenses incurred by the relevant member of the Manager Group that are reasonably necessary for the performance by the relevant member of the Manager Group of its duties and functions under this Agreement.

"CWEN" has the meaning assigned thereto in the preamble.

"Dispute" has the meaning assigned thereto in Section 11.1.

"Effective Date" has the meaning assigned thereto in the preamble.

"Expense Statement" has the meaning assigned thereto in Section 7.4.

"GAAP" means generally accepted accounting principles in the United States used by CEG in preparing its financial statements from time to time.

"Governing Body" means (i) with respect to a corporation, the board of directors of such corporation, (ii) with respect to a limited liability company, the manager(s) or managing member(s) of such limited liability company, (iii) with respect to a limited partnership, the board, committee or other body of the general partner of such partnership that serves a similar function or the general partner itself (or if any such general partner is itself a limited partnership, the board, committee or other body of such general partner's general partner that serves a similar function or such general partner's partner) and (iv) with respect to any other Person, the body of such Person that serves a similar function, and in the case of each of (i) through (iv) includes any committee or other subdivision of such body and any Person to whom such body has delegated any power or authority, including

any officer and managing director.

- "Governing Instruments" means (i) the certificate of incorporation and bylaws in the case of a corporation, (ii) the articles of formation and operating agreement in the case of a limited liability company (iii) the partnership agreement in the case of a partnership, and (iv) any other similar governing document under which an entity was organized, formed or created and/or operates.
- "Governmental Authority" means any (i) international, national, multinational, federal, state, regional, municipal, local or other government, governmental or public department, central bank, court, tribunal, arbitral body, commission, board, bureau, agency or instrumentality, domestic or foreign, including ISO/RTOs, (ii) self-regulatory organization or stock exchange, (iii) subdivision, agent, commission, board, or authority of any of the foregoing, or (iv) quasi-governmental or private body exercising any regulatory, expropriation or taxing authority under or for the account of any of the foregoing.
- "Governmental Charges" has the meaning assigned thereto in Section 7.3.
- "Indemnifying Party" means a Person against whom a claim for indemnification is asserted pursuant to Article 9.
- "Interest Rate" means, for any day, the rate of interest equal to the (a) overnight U.S. dollar London interbank offered rate on such day, and if such rate is unavailable, (b) the weighted average of the rates on overnight Federal funds transactions with members of the Federal Reserve System arranged by Federal funds brokers, as published for such day by the Federal Reserve Bank of New York.
- "ISO/RTO" means an independent electricity system operator, a regional transmission organization, national system operator or any other similar organization overseeing the transmission of energy in any jurisdiction in which the CEG Group owns assets or operates.
- "Laws" means any and all applicable (i) laws, constitutions, treaties, statutes, codes, ordinances, principles of common law and equity, rules, regulations and municipal bylaws whether domestic, foreign or international, (ii) judicial, arbitral, administrative, ministerial, departmental and regulatory judgments, orders, writs, injunctions, decisions, and awards of any Governmental Authority, and (iii) policies, practices and guidelines of any Governmental Authority which, although not actually having the force of law, are considered by such Governmental Authority as requiring compliance as if having the force of law, and the term "applicable," with respect to such Laws and in the context that refers to one or more Persons, means such Laws that apply to such Person or Persons or its or their business, undertaking, property or securities at the relevant time and that emanate from a Governmental Authority having jurisdiction over the Person or Persons

or its or their business, undertaking, property or securities.

- "Liabilities" has the meaning assigned thereto in Section 9.1.1.
- "Manager Group" means the Manager and its direct and indirect Subsidiaries (other than any member of the CEG Group).
- "Manager Indemnified Parties" has the meaning assigned thereto in Section 9.1.1.
- "Manager" has the meaning assigned thereto in the preamble.
- "Operating and Administrative Agreements" means the operating and administrative agreements in effect as of the Effective Date between certain members of the CEG Group and Affiliates of the Manager for such CEG Group members' operating and administrative needs and, with respect to any Acquired Assets any operating and administrative agreements between any of the Acquired Assets and Affiliates of the Manager for such asset's operating and administrative needs in effect as of the date of acquisition of the Acquired Asset by a member of the CEG Group.
- "Operational and Other Services" means any services provided by any member of the Manager Group to any member of the CEG Group, including financial advisory, operations and maintenance, marketing, agency, development, operating management and other services, including services provided under any Operating and Administrative Agreement.
- "Party" has the meaning assigned thereto in the preamble.
- "Permit" means any consent, license, approval, registration, permit or other authorization granted by any Governmental Authority.
- "Person" means any natural person, partnership, limited partnership, limited liability partnership, joint venture, syndicate, sole proprietorship, company or corporation (with or without share capital), limited liability corporation, unlimited liability company, joint stock company, unincorporated association, trust, trustee, executor, administrator or other legal personal representative, regulatory body or agency, government or Governmental Authority, authority or entity however designated or constituted and pronouns have a similarly extended meaning.
- "Quarter" means a calendar quarter ending on the last day of March, June, September or December.
- "Rules" has the meaning assigned thereto in Section 11.2.1.
- "Service Providers" means the Manager, any member of the Manager Group and any other entity or individual that the Manager has arranged to provide the Services to any Service Recipient.
- "Service Recipient" means CEG and its Subsidiaries as of the Effective Date, as well as

any other direct and indirect Subsidiary of CEG acquired or formed after the date hereof that receives Services from a Service Provider pursuant to this Agreement.

"Services" has the meaning assigned thereto in Section 3.1.

"Subsidiary" means, with respect to any Person, (i) any other Person that is directly or indirectly Controlled by such Person, (ii) any trust in which such Person holds all of the beneficial interests or (iii) any partnership, limited liability company or similar entity in which such Person holds all of the interests other than the interests of any general partner, managing member or similar Person.

"Third Party Claim" has the meaning assigned thereto in Section 9.1.2.

"Transaction Fees" means fees paid or payable by the Service Recipients, which are on market terms, with respect to financial advisory services ordinarily carried out by investment banks in the context of mergers and acquisitions transactions.

1.2 Headings and Table of Contents

The inclusion of headings and a table of contents in this Agreement are for convenience of reference only and will not affect the construction or interpretation hereof.

1.3 Interpretation

In this Agreement, unless the context otherwise requires:

- 1.3.1 words importing the singular shall include the plural and vice versa, words importing gender shall include all genders or the neuter, and words importing the neuter shall include all genders;
- 1.3.2 the words "include", "includes", "including", or any variations thereof, when following any general term or statement, are not to be construed as limiting the general term or statement to the specific items or matters set forth or to similar items or matters, but rather as referring to all other items or matters that could reasonably fall within the broadest possible scope of the general term or statement;
- 1.3.3 references to any Person include such Person's successors and permitted assigns;
- 1.3.4 any reference to a statute, regulation, policy, rule or instrument shall include, and shall be deemed to be a reference also to, all amendments made to such statute, regulation, policy, rule or instrument and to any statute, regulation, policy, rule or instrument that may be passed which has the effect of supplementing or superseding the statute, regulation, policy, rule or instrument so referred to;
- 1.3.5 any reference to this Agreement or any other agreement, document or instrument shall be construed as a reference to this Agreement or, as the case may be, such other agreement, document or instrument as the same may have been, or may from time to time be, amended, varied, replaced, amended and restated, supplemented or otherwise

modified:

- 1.3.6 where a reference in this Agreement is made to a Section or Schedule, such reference shall be to a Section or Schedule to this Agreement unless otherwise indicated;
- 1.3.7 in the event that any day on which any amount is to be determined or any action is required to be taken hereunder is not a Business Day, then such amount shall be determined or such action shall be required to be taken at or before the requisite time on the next succeeding day that is a Business Day; and
- 1.3.8 except where otherwise expressly provided, all amounts in this Agreement are stated and shall be paid in U.S. currency.

1.4 Service Recipients Third Party Beneficiaries

The Manager agrees that each of the Service Recipients, including any Service Recipient formed or acquired after the Effective Date in accordance with Section 2.2, shall be, and is hereby, named as express third-party beneficiaries of this Agreement entitled to all the benefits conferred under this Agreement.

1.5 Actions by the Manager or the Service Recipients

Unless the context requires otherwise, where the consent of or a determination is required by the Manager or Service Recipient hereunder, the Parties shall be entitled to conclusively rely upon it having been given or taken, as applicable, if, the Manager or such Service Recipient, as applicable, has communicated the same in writing.

ARTICLE 2 APPOINTMENT OF THE MANAGER

2.1 Appointment and Acceptance

- 2.1.1 Subject to and in accordance with the terms, conditions and limitations in this Agreement, CEG hereby appoints the Manager to provide or arrange for other Service Providers to provide the Services to the Service Recipients.
- 2.1.2 The Manager hereby accepts the appointment provided for in Section 2.1.1 and agrees to act in such capacity and to provide or arrange for other Service Providers to provide the Services to the Service Recipients upon the terms, conditions and limitations in this Agreement.

2.2 Other Service Recipients

The Parties acknowledge that any Subsidiary of CEG formed or acquired in the future that is not a Service Recipient on the date hereof may become a Service Recipient under this Agreement. In the event that any such addition results in an amendment of the scope of the

Services, such amendment shall be effectuated as provided by Section 12.1.1.

2.3 Subcontracting and Other Arrangements

The Manager may subcontract to any other member of the Manager Group or any of its Affiliates or arrange for the provision of any or all of the Services to be provided by it under this Agreement by any other member of the Manager Group or any of its Affiliates, and CEG hereby consents to any such subcontracting or arrangement; *provided* that the Manager shall remain responsible to the Service Recipients for any Services provided by such Person. Any such subcontracting will be subject to the terms of this Agreement and covered by the fees payable under this Agreement.

ARTICLE 3 SERVICES AND POWERS OF THE MANAGER

3.1 Services

The Manager will provide, or arrange for the provision by other Service Providers of, and will have the exclusive power and authority to provide or arrange for the provision by other Service Providers of, the services set forth on <u>Appendix A</u>, as such <u>Appendix A</u> may be updated from time to time in accordance with this Agreement (the "Services"), to the Service Recipients.

3.2 Supervision of Manager's Activities

The Manager shall, at all times, be subject to the supervision of the relevant Service Recipient's Governing Body and shall only provide or arrange for the provision of such Services as such Governing Body may request from time to time.

3.3 Restrictions on the Manager

- 3.3.1 The Manager shall, and shall cause any other Service Provider to, refrain from taking any action that is not in compliance with or would violate any Laws or that otherwise would not be permitted by the Governing Instruments of the Service Recipients. If the Manager or any Service Provider is instructed to take any action that is not in such compliance by a Service Recipient's Governing Body, such person will promptly notify such Governing Body of its judgment that such action would not comply with or violate any such Laws or otherwise would not be permitted by such Governing Instrument.
- 3.3.2 In performing its duties under this Agreement, each member of the Manager Group shall be entitled to rely in good faith on qualified experts, professionals and other agents (including on accountants, appraisers, consultants, legal counsel and other professional advisors) and shall be permitted to rely in good faith upon the direction of a Service Recipient's Governing Body to evidence any approvals or authorizations that are required under this Agreement. All references in this Agreement to the Service Recipients or Governing Body for the purposes of instructions, approvals and requests to

the Manager will refer to the Governing Body.

3.4 Errors and Omissions Insurance

The Manager shall, and shall cause any other Service Provider to, at all times during the term of this Agreement maintain "errors and omissions" insurance coverage and other insurance coverage which is customarily carried by Persons performing functions that are similar to those performed by the Service Providers under this Agreement with reputable insurance companies and in an amount which is comparable to that which is customarily maintained by such other Persons. In each case, the relevant Service Recipients shall be included as additional insured or loss payees under the relevant policies.

ARTICLE 4 RELATIONSHIP BETWEEN THE MANAGER AND THE SERVICE RECIPIENTS

4.1 Other Activities

No member of the Manager Group (and no Affiliate, director, officer, member, partner, shareholder or employee of any member of the Manager Group) shall be prohibited from engaging in other business activities or sponsoring, or providing services to, third parties that compete directly or indirectly with the Service Recipients.

4.2 Independent Contractor, No Partnership or Joint Venture

The Parties acknowledge that the Manager is providing or arranging for the provision of the Services hereunder as an independent contractor and that the Service Recipients and the Manager are not partners or joint venturers with or agents of each other, and nothing herein will be construed so as to make them partners, joint venturers or agents or impose any liability for that reason on any of them as a result of this Agreement; *provided*, *however*, that nothing herein will be construed so as to prohibit the Service Recipients and the Manager from embarking upon an investment together as partners, joint venturers or in any other manner whatsoever.

ARTICLE 5 MANAGEMENT AND EMPLOYEES

5.1 Management and Employees

- 5.1.1 The Manager shall arrange, or shall cause another member of the Manager Group to arrange, for such qualified personnel and support staff to be available to carry out the Services. Such personnel and support staff shall devote such of their time to the provision of the Services to the Service Recipients as the relevant member of the Manager Group reasonably deems necessary and appropriate in order to fulfill its obligations hereunder. Such personnel and support staff need not have as their primary responsibility the provision of the Services to the Service Recipients or be dedicated exclusively to the provision of the Services to the Service Recipients.
- 5.1.2 CEG shall, and shall cause each of the other Service Recipients to, do all things reasonably necessary on its part as requested by any member of the Manager Group

consistent with the terms of this Agreement to enable such member of the Manager Group to fulfill its obligations, covenants and responsibilities hereunder, including making available to such member of the Manager Group, and granting such member of the Manager Group access to, the employees and contractors of the Service Recipients as any member of the Manager Group may from time to time reasonably request.

5.1.3 The Manager agrees, and agrees to cause the Manager Group, to exercise the power and discharge the duties conferred under this Agreement honestly and in good faith, and to exercise the degree of care, diligence and skill that a reasonably prudent person would exercise in comparable circumstances. Manager shall be responsible for any member of the Manager Group's failure to exercise such power and duties in accordance with the standards set forth in this Section 5.1.3.

ARTICLE 6 INFORMATION AND RECORDS

6.1 Books and Records

The Manager shall, or shall cause any other member of the Manager Group to, as applicable, maintain proper books, records and documents on behalf of each Service Recipient, in which complete, true and correct entries, in conformity in all material respects with GAAP and all requirements of applicable Laws, will be made.

6.2 Examination of Records by the Service Recipients

Upon reasonable prior notice by the Service Recipients to the relevant member of the Manager Group, the relevant member of the Manager Group will make available to the Service Recipients and their authorized representatives, for examination during normal business hours on any Business Day, all books, records and documents required to be maintained under Section 6.1. In addition, the applicable member of the Manager Group will make available to the Service Recipients or their authorized representatives such financial and operating data in respect of the performance of the Services under this Agreement as may be in existence and as the Service Recipients or their authorized representatives will from time to time reasonably request, including for the purposes of conducting any audit in respect of expenses of the Service Recipients or other matters necessary or advisable to be audited in order to conduct an audit of the financial affairs of the Service Recipients. Any examination of records will be conducted in a manner which will not unduly interfere with the conduct of the business of any member of the Manager Group in the ordinary course.

6.3 Access to Information by Manager Group

- 6.3.1 CEG shall, and shall cause the other Service Recipients to:
 - 6.3.1.1 grant, or cause to be granted, to the Manager Group full access to all documentation and information reasonably necessary in order for the Manager Group to perform its obligations, covenants and responsibilities pursuant to the

terms hereof and to enable the Manager Group to provide the Services; and

6.3.1.2 provide, or cause to be provided, all documentation and information as may be reasonably requested by any member of the Manager Group, and promptly notify the appropriate member of the Manager Group of any material facts or information of which the Service Recipients are aware, including any known, pending or threatened suits, actions, claims, proceedings or orders by or against any member of the CEG Group before any Governmental Authority, that may affect the performance of the obligations, covenants or responsibilities of the Manager Group pursuant to this Agreement, including maintenance of proper financial records.

6.4 Additional Information

The Parties acknowledge and agree that conducting the activities and providing the Services contemplated herein may have the incidental effect of providing additional information which may be utilized with respect to, or may augment the value of, business interests and related assets in which any of the Service Providers or any of its Affiliates has an interest and that, subject to compliance with this Agreement, none of the Service Providers or any of their respective Affiliates will be liable to account to the Service Recipients with respect to such activities or results; *provided*, *however*, that the relevant Service Provider will not (and will cause its Affiliates not to), in making any use of such additional information, do so in any manner that the relevant Service Provider or its Affiliates knows, or ought reasonably to know, would cause or result in a breach of any confidentiality provision of agreements to which any Service Recipient is a party or is bound.

6.5 Confidential Information

Manager shall not, and shall cause the other members of the Management Group not to, without the prior written consent of CEG, publicly disclose any information it may have or obtain, in Manager's capacity as a manager under this Agreement, concerning the Service Recipients and their respective assets, business, operations or prospects (the "Confidential Information"); provided, however, that Confidential Information shall not include information that (a) becomes generally available to the public other than as a result of a disclosure by a member of the Manager Group or any of its directors, officers, agents, or other representatives, (b) becomes available to a member of the Manager Group or any of its directors, officers, agents, or other representatives on a nonconfidential basis prior to its disclosure by the Service Recipients or their respective Affiliates, or their respective directors, officers, agents, or other representatives (and is not received in any other capacity of the members of the Manager Group) or (c) is required or requested to be disclosed by a member of the Manager Group as a result of any applicable legal or regulatory requirement or rule or regulation of any stock exchange, or other regulatory authority having jurisdiction over such member of the Manager Group. Notwithstanding the foregoing, the members of the Manager Group may disclose Confidential Information received by them to their employees, consultants, legal counsel, or other agents involved in providing services under this Agreement; provided, that Manager informs each such Person who has access to the Confidential Information of the confidential nature of such Confidential Information, the terms of this Agreement, and that such terms apply to them. If any

member of the Manager Group is required to disclose information pursuant to clause (c) or (d) above, such member of the Manager Group will provide CEG with prompt written notice so that CEG may seek a protective order or other appropriate remedy or waive compliance with the non-disclosure provisions of this Section 6.5 with respect to the information required to be disclosed. If such protective order or other remedy is not obtained, Manager will furnish only that portion of such information that counsel advises is legally required to be furnished and will exercise reasonable efforts, at CEG's expense, to obtain reliable assurance that confidential treatment will be accorded such information. Notwithstanding anything contained in this Agreement to the contrary, the obligations of Manager set forth in this Section 6.5 shall survive any termination of this Agreement for a period of 12 months after such termination.

ARTICLE 7 FEES AND EXPENSES

7.1 Annual Fee

- 7.1.1 CEG, on behalf of the Service Recipients, hereby agrees to pay, during the term of this Agreement, the Annual Fee. The Annual Fee shall be pro-rated and paid quarterly in arrears.
- 7.1.2 The Annual Fee will not be reduced by the amount of (i) any fees for Operational and Other Services that are paid or payable by any member of the CEG Group to any member of the Manager Group under a separate agreement or (ii) any Transaction Fees.
- 7.1.3 Notwithstanding Section 7.1.2, the Annual Fee will be offset against the Annual Fee (as defined in the Corresponding MSA) payable under the Corresponding MSA.
- 7.1.4 The Parties shall renegotiate the Annual Fee, as well as the Annual Fee (as defined in the Corresponding MSA) upon any of the following events (each, a "Transformational Event"):
 - 7.1.4.1 If CEG or the Manager enters or exits a material business segment (e.g., solar, wind, conventional) that, in the reasonable opinion of the CEO of both CEG and the Manager, would have a material impact on either party on providing those services:
 - 7.1.4.2 If CEG or the Manager enters into a transformative transaction, as defined by a platform acquisition, in the reasonable opinion of the CEO of both CEG and the Manager, would have a material impact on either party on providing those services;
 - 7.1.4.3 If there are additional material modifications such as regulatory changes or pressures on public company auditing or reporting requiring CEG or the Manager to change their services listed in Appendix A (e.g., additional actions across cybersecurity or emissions reporting); or

7.1.4.4 If there are additional requests from sponsors requiring CEG or the Manager to change their services listed in Appendix A (e.g., changes in IFRS requirements).

In the case of a Transformational Event, the CEOs of the Manager and CEG (or their appointed designees) shall renegotiate in good faith and on commercially reasonable terms over a period of 60 days after closing, the Net Fees Due taking into account: i) market prices to provide such Services; ii) facts and circumstances related to the new state of the business.

7.2 Computation and Payment of Quarterly Annual Fee

Following the end of each Quarter, Manager shall prepare and deliver to CEG the accrued quarterly installment of the Annual Fee for such Quarter. CEG will, subject to any offset as contemplated by Section 7.1.3, pay the quarterly installment of the Annual Fee for each Quarter as soon as practicable following the end of the Quarter with respect to which such payment is due, but in any event no later than 30 days following the end of such Quarter.

7.3 Governmental Charges

CEG, on behalf of the Service Recipients, shall pay or reimburse the relevant member of the Manager Group for all sales taxes, use taxes, value added taxes, withholding taxes or other similar taxes, customs duties or other governmental charges ("Governmental Charges") that are levied or imposed by any Governmental Authority on such member of the Manager Group by reason of the provision of the Services by such member of the Manager Group in connection with this Agreement or any other agreement contemplated by this Agreement, or the fees or other amounts payable in connection therewith, except for any income taxes, corporation taxes, capital taxes or other similar taxes payable by any member of the Manager Group which are personal to such member of the Manager Group. Any failure by any member of the Manager Group to collect monies on account of these Governmental Charges shall not constitute a waiver of the right to do so. Governmental Charges will be offset against Governmental Charges (as defined in the Corresponding MSA) payable under the Corresponding MSA.

7.4 Computation and Payment of Governmental Charges

From time to time the Manager shall, or shall cause the other Service Providers to, prepare statements (each an "Expense Statement") documenting the Governmental Charges to be reimbursed pursuant to this Article 7 and shall deliver such statements to the relevant Service Recipient. All Governmental Charges reimbursable pursuant to this Article 7 shall, subject to any offset as contemplated by Section 7.3, be reimbursed by CEG, on behalf of the Service Recipients, no later than the date which is 30 days after receipt of an Expense Statement. The provisions of this Section 7.4 shall survive the termination of this Agreement.

7.5 Exclusions from the Annual Fee

The Annual Fee does not cover:

7.5.1 [Reserved.]

- 7.5.2 costs for the benefit of CEG only (as such costs will be charged directly to CEG); or
- 7.5.3 expansion of scope/materials required that differ from 2022 due to requirements from sponsors for new systems/information that pertain to CEG's business, etc.

ARTICLE 8 REPRESENTATIONS AND WARRANTIES OF THE MANAGER AND THE SERVICE RECIPIENTS

8.1 Representations and Warranties of the Manager

The Manager hereby represents and warrants to the Service Recipients that:

- 8.1.1 it is validly organized and existing under the laws of the State of Delaware;
- 8.1.2 it, or any another Service Provider, as applicable, holds, and shall hold, such Permits as are necessary to perform its obligations hereunder and is not aware of, or shall inform the Service Recipients promptly upon knowledge of, any reason why such Permits might be cancelled;
- 8.1.3 it has the power, capacity and authority to enter into this Agreement and to perform its obligations hereunder;
- 8.1.4 it has taken all necessary action to authorize the execution, delivery and performance of this Agreement;
- 8.1.5 the execution and delivery of this Agreement by it and the performance by it of its obligations hereunder do not and will not contravene, breach or result in any default under its Governing Instruments, or under any mortgage, lease, agreement or other legally binding instrument, Permit or applicable Law to which it is a party or by which it or any of its properties or assets may be bound, except for any such contravention, breach or default which would not have a material adverse effect on the business, assets, financial condition or results of operations of the Manager;
- 8.1.6 no authorization, consent or approval, or filing with or notice to any Person is required in connection with the execution, delivery or performance by it of this Agreement; and
- 8.1.7 this Agreement constitutes its valid and legally binding obligation, enforceable against it in accordance with its terms, subject to (i) applicable bankruptcy, insolvency, moratorium, fraudulent conveyance, reorganization and other laws of general application limiting the enforcement of creditors' rights and remedies generally and (ii) general principles of equity, including standards of materiality, good faith, fair dealing and reasonableness, equitable defenses and limits as to the availability of equitable remedies,

whether such principles are considered in a proceeding at law or in equity.

8.2 Representations and Warranties of the Service Recipients

CEG hereby represents and warrants, on its behalf and on behalf of each of the other Service Recipients, to the Manager that:

- 8.2.1 it is validly organized and existing under the Laws governing its formation and organization;
- 8.2.2 it, or the relevant Service Recipient, holds such Permits necessary to own and operate the projects and entities that it directly or indirectly owns or operates from time to time and is not aware of any reason why such Permits might be cancelled;
- 8.2.3 it has the power, capacity and authority to enter into this Agreement and to perform its duties and obligations hereunder;
- 8.2.4 it has taken all necessary action to authorize the execution, delivery and performance of this Agreement;
- 8.2.5 the execution and delivery of this Agreement by it and the performance by it of its obligations hereunder do not and will not contravene, breach or result in any default under its Governing Instruments, or under any mortgage, lease, agreement or other legally binding instrument, Permit or applicable Law to which it is a party or by which any of its properties or assets may be bound, except for any such contravention, breach or default which would not have a material adverse effect on the business, assets, financial condition or results of operations of the Service Recipients as a whole;
- 8.2.6 no authorization, consent or approval, or filing with or notice to any Person is required in connection with the execution, delivery or performance by it of this Agreement; and
- 8.2.7 this Agreement constitutes its valid and legally binding obligation, enforceable against it in accordance with its terms, subject to: (i) applicable bankruptcy, insolvency, moratorium, fraudulent conveyance, reorganization and other laws of general application limiting the enforcement of creditors' rights and remedies generally; and (ii) general principles of equity, including standards of materiality, good faith, fair dealing and reasonableness, equitable defenses and limits as to the availability of equitable remedies, whether such principles are considered in a proceeding at law or in equity.

ARTICLE 9 LIABILITY AND INDEMNIFICATION

9.1 Indemnity

9.1.1 CEG hereby agrees, to the fullest extent permitted by applicable Laws, to indemnify and hold harmless, and to cause each other Service Recipient to indemnify and hold harmless, each member of the Manager Group, any of its Affiliates (other than any

member of the CEG Group) and any directors, officers, agents, members, partners, stockholders and employees and other representatives of each of the foregoing (each, a "Manager Indemnified Party") from and against any claims, liabilities, losses, damages (but expressly excluding any consequential damages that were not reasonably foreseeable and punitive damages, except to the extent awarded in a final judgment in respect of a Third Party Claim), costs or expenses (including legal fees) ("Liabilities") incurred by them or threatened in connection with any and all actions, suits, investigations, proceedings or claims of any kind whatsoever, whether arising under statute or action of a Governmental Authority or otherwise or in connection with the business, investments and activities of the Service Recipients in respect of or arising from this Agreement or the Services provided hereunder ("Claims"), including any Claims arising on account of the Governmental Charges contemplated by Section 7.3; provided, that no Manager Indemnified Party shall be so indemnified with respect to any Claim to the extent that such Claim is finally determined by a final and non-appealable judgment entered by a court of competent jurisdiction, or pursuant to a settlement agreement agreed to by such Manager Indemnified Party, to have resulted from such Manager Indemnified Party's bad faith, fraud, willful misconduct or gross negligence or, in the case of a criminal matter, conduct undertaken with knowledge that the conduct was unlawful.

- 9.1.2 If any action, suit, investigation, proceeding or claim is made or brought by any third party with respect to which an Indemnifying Party is obligated to provide indemnification under this Agreement (a "Third Party Claim"), the Manager Indemnified Party will have the right to employ its own counsel in connection therewith, and the reasonable fees and expenses of such counsel, as well as the reasonable costs (excluding an amount reimbursed to such Manager Indemnified Party for the time spent in connection therewith) and out-of-pocket expenses incurred in connection therewith will be paid by the Indemnifying Party in such case, as incurred but subject to recoupment by the Indemnifying Party if ultimately it is not liable to pay indemnification hereunder.
- 9.1.3 The Manager Indemnified Party and the Indemnifying Party agree that, promptly after the receipt of notice of the commencement of any Third Party Claim, the Manager Indemnified Party will notify the Indemnifying Party in writing of the commencement of such Third Party Claim (*provided*, that any accidental failure to provide any such notice will not prejudice the right of any such Manager Indemnified Party hereunder) and, throughout the course of such Third Party Claim, such Manager Indemnified Party will use its reasonable best efforts to provide copies of all relevant documentation to such Indemnifying Party, and to keep the Indemnifying Party apprised of the progress thereof, and to discuss with the Indemnifying Party all significant actions proposed.
- 9.1.4 The Parties expressly acknowledge and agree that the right to indemnity provided in this Section 9.1 shall be in addition to and not in derogation of any other liability which the Indemnifying Party in any particular case may have or of any other right to indemnity or contribution which any Manager Indemnified Party may have by statute or otherwise at law.
- 9.1.5 The indemnity provided in this Section 9.1 shall survive the completion of

Services rendered under, or any termination or purported termination of, this Agreement.

9.2 Limitation of Liability

- 9.2.1 The Manager assumes no responsibility under this Agreement other than to render the Services in good faith and will not be responsible for any action of a Service Recipient's Governing Body in following or declining to follow any advice or recommendations of the relevant Service Provider.
- 9.2.2 The Service Recipients hereby agree that no Manager Indemnified Party will be liable to a Service Recipient, a Service Recipient's Governing Body (including, for greater certainty, a director or officer of a Service Recipient or another individual with similar function or capacity) or any security holder or partner of a Service Recipient for any Liabilities that may occur as a result of any acts or omissions by the Manager Indemnified Party pursuant to or in accordance with this Agreement, except to the extent that such Liabilities are finally determined by a final and non-appealable judgment entered by a court of competent jurisdiction to have resulted from the Manager Indemnified Party's bad faith, fraud, willful misconduct or gross negligence, or in the case of a criminal matter, conduct undertaken with knowledge that the conduct was unlawful.
- 9.2.3 The maximum amount of the aggregate liability of the Manager Indemnified Parties pursuant to this Agreement will be equal to the amounts previously payable (not taking into account any offset contemplated by Article 7) in respect of Services pursuant to this Agreement in the two most recent calendar years by the Service Recipients pursuant to Article 7.
- 9.2.4 For the avoidance of doubt, the provisions of this Section 9.2 shall survive the completion of the Services rendered under, or any termination or purported termination of, this Agreement.

9.3 Benefit to all Manager Indemnified Parties

- 9.3.1 CEG on behalf of itself and the other Service Recipients, hereby constitute the Manager as trustee for each of the Manager Indemnified Parties of the covenants of the Service Recipients under this Article 9 with respect to such Manager Indemnified Parties and the Manager hereby accepts such trust and agrees to hold and enforce such covenants on behalf of the Manager Indemnified Parties.
- 9.3.2 The Manager hereby constitutes the Service Recipients as trustees for each Service Recipient's Governing Body (including, for greater certainty, a director or officer of a Service Recipient or another individual with similar function or capacity) or any security holder or partner of a Service Recipient, of the covenants of the Manager under this Article 9 with respect to such parties and the Service Recipients hereby accept such trust and agree to hold and enforce such covenants on behalf of such parties.

ARTICLE 10

TERM AND TERMINATION

10.1 Term

This Agreement shall continue in full force and effect in perpetuity until terminated in accordance with Section 10.2, Section 10.3 or Section 12.1.1.

10.2 Termination by the Service Recipients

- 10.2.1 CEG, on behalf of the Service Recipients, may, subject to Section 10.2.2, terminate this Agreement effective upon 30 days' prior written notice of termination to the Manager without payment of any termination fee if:
 - 10.2.1.1 any member of the Manager Group defaults in the performance or observance of any material term, condition or agreement contained in this Agreement in a manner that results in material harm to the Service Recipients and such default continues for a period of 30 days after written notice thereof specifying such default and requesting that the same be remedied in such 30-day period;
 - 10.2.1.2 any member of the Manager Group engages in fraud, misappropriation of funds or embezzlement against any Service Recipient;
 - 10.2.1.3 any member of the Manager Group is grossly negligent in the performance of its obligations under this Agreement, and such gross negligence results in material harm to the Service Recipients;
 - 10.2.1.4 the Manager or CEG makes a general assignment for the benefit of its creditors, institutes proceedings to be adjudicated voluntarily bankrupt, consents to the filing of a petition of bankruptcy against it, is adjudicated by a court of competent jurisdiction as being bankrupt or insolvent, seeks reorganization under any bankruptcy law or consents to the filing of a petition seeking such reorganization or has a decree entered against it by a court of competent jurisdiction appointing a receiver liquidator, trustee or assignee in bankruptcy or in insolvency.
- 10.2.2 This Agreement may only be terminated pursuant to Section 10.2.1 above by CEG with the prior approval of a majority of the members of the Board.
- 10.2.3 This Agreement may also be terminated by CEG pursuant to Section 12.1.1 with the prior approval of a majority of the members of the Board.
- 10.2.4 CEG hereby agrees and confirms that this Agreement may not be terminated due solely to the poor performance or underperformance of any of their Subsidiaries or the Business or any investment made by any member of the CEG Group on the

recommendation of any member of the Manager Group.

10.3 Termination by the Manager

- 10.3.1 The Manager may terminate this Agreement effective upon 180 days' prior written notice of termination to CEG without payment of any termination fee if:
 - 10.3.1.1 any Service Recipient defaults in the performance or observance of any material term, condition or agreement contained in this Agreement in a manner that results in material harm to the Manager and such default continues for a period of 30 days after written notice thereof specifying such default and requesting that the same be remedied in such 30-day period; or
 - 10.3.1.2 any Service Recipient makes a general assignment for the benefit of its creditors, institutes proceedings to be adjudicated voluntarily bankrupt, consents to the filing of a petition of bankruptcy against it, is adjudicated by a court of competent jurisdiction as being bankrupt or insolvent, seeks reorganization under any bankruptcy law or consents to the filing of a petition seeking such reorganization or has a decree entered against it by a court of competent jurisdiction appointing a receiver liquidator, trustee or assignee in bankruptcy or in insolvency.

10.4 Survival Upon Termination

If this Agreement is terminated pursuant to this Article 10 or Article 12, such termination will be without any further liability or obligation of any Party, except as provided in Section 1.3, Section 6.4, Section 6.5, Article 9, this Section 10.4, Section 10.6, Article 11, Section 12.3, Section 12.4, Section 12.5, Section 12.6, Section 12.7, Section 12.8, Section 12.9 and Section 12.10.

10.5 Action Upon Termination

- 10.5.1 From and after the effective date of the termination of this Agreement, the Manager shall not be entitled to receive the Annual Fee for further Services under this Agreement, but will be paid all compensation accruing to and including the date of termination (including such day).
- 10.5.2 Upon any termination of this Agreement, the Manager shall promptly:
 - 10.5.2.1 after deducting any accrued compensation and reimbursements to which it is then entitled, pay to the Service Recipients all money collected and held for the account of the Service Recipients pursuant to this Agreement;
 - 10.5.2.2 deliver to the Service Recipients' Governing Bodies a full accounting, including a statement showing all payments collected by it and a statement of all money held by it, covering the period following the date of the last accounting

furnished to the Governing Bodies with respect to the Service Recipients; and

10.5.2.3 deliver to the Service Recipients' Governing Bodies all property and documents of the Service Recipients then in the custody of the Manager Group.

10.6 Release of Money or other Property Upon Written Request

The Manager hereby agrees that any money or other property of the Service Recipients or their Subsidiaries held by the Manager Group under this Agreement shall be held by the relevant member of the Manager Group as custodian for such Person, and the relevant member of the Manager Group's records shall be appropriately marked clearly to reflect the ownership of such money or other property by such Person. Upon the receipt by the relevant member of the Manager Group of a written request signed by a duly authorized representative of a Service Recipient requesting the relevant member of the Manager Group to release to the Service Recipient any money or other property then held by the relevant member of the Manager Group for the account of such Service Recipient under this Agreement, the relevant member of the Manager Group shall release such money or other property to the Service Recipient promptly, but in no event later than 7 days following such request. The relevant member of the Manager Group shall not be liable to any Service Recipient, a Service Recipient's Governing Body or any other Person for any acts performed or omissions to act by a Service Recipient in connection with the money or other property released to the Service Recipient in accordance with the second sentence of this Section 10.6. Each Service Recipient shall indemnify and hold harmless the relevant member of the Manager Group, any of its Affiliates (other than any member of the CEG Group) and any directors, officers, agents, members, partners, shareholders and employees and other representatives of each of the foregoing from and against any and all Liabilities which arise in connection with the relevant member of the Manager Group's release of such money or other property to such Service Recipient in accordance with the terms of this Section 10.6. Indemnification pursuant to this provision shall be in addition to any right of such Persons to indemnification under Section 10.1. For the avoidance of doubt, the provisions of this Section 10.6 shall survive termination of this Agreement. The Service Recipients hereby constitute the Manager as trustee for each Person entitled to indemnification pursuant to this Section 10.6 of the covenants of the Service Recipients under this Section 10.6 with respect to such Persons and the Manager hereby accepts such trust and agrees to hold and enforce such covenants on behalf of such Persons.

ARTICLE 11 ARBITRATION

11.1 Dispute

Any dispute or disagreement of any kind or nature between the Parties arising out of or in connection with this Agreement (a "**Dispute**") shall be resolved in accordance with this Article 11.

11.2 Arbitration

11.2.1 Any Dispute shall be submitted to arbitration (the "**Arbitration**") by three (3) Arbitrators pursuant to the procedure set forth in this Section 11.2 and pursuant to the

then current Commercial Arbitration Rules (the "Rules") of the American Arbitration Association ("AAA"). If the provisions of this Section 11.2 are inconsistent with the provisions of the Rules and to the extent of such inconsistency, the provisions of this Section 11.2 shall prevail in any Arbitration.

- 11.2.2 Any Party may make a demand for Arbitration by sending a notice in writing to any other Party, setting forth the nature of the Dispute, the amount involved and the name of one arbitrator appointed by such Party. The demand for Arbitration shall be made no later than thirty (30) days after the event giving rise to the Dispute.
- 11.2.3 Within thirty (30) days after any demand for Arbitration under Section 11.2.2, the other Party shall send a responding statement, which shall contain the name of one arbitrator appointed by the responding Party.
- 11.2.4 Within thirty (30) days of the appointment of the second arbitrator, the two party-appointed arbitrators shall appoint the third arbitrator, who shall act as the chair of the arbitration panel. The third arbitrator shall be appointed from the AAA National Roster (collectively with the two party-appointed arbitrators, the "Arbitrators").
- 11.2.5 In connection with any Arbitration, the Arbitrators shall allow reasonable requests for (i) the production of documents relevant to the dispute and (ii) taking of depositions.
- 11.2.6 The seat of the arbitration will be the State of Delaware and the language of the arbitration will be English. The Arbitration hearings shall be held in a location in the State of Delaware specified in the demand for Arbitration and shall commence no later than thirty (30) days after the determination of the Arbitrator under Section 11.2.4.
- 11.2.7 The decision of the Arbitrators shall be made not later than sixty (60) days after its appointment. The decision of the Arbitrators shall be final without appeal and binding on the Parties, and may be enforced in any court of competent jurisdiction.
- 11.2.8 Each Party involved in the Dispute shall bear the costs and expenses of all lawyers, consultants, advisors, witnesses and employees retained by it in any Arbitration. The expenses of the Arbitrators shall be paid equally by the Parties unless the Arbitrators otherwise provides in its award.
- 11.2.9 Notwithstanding any conflicting choice of law provisions in this Agreement or any applicable principles of conflicts of law, the arbitration provisions set forth herein, and any Arbitration conducted hereunder, shall be governed exclusively by the Federal Arbitration Act, 9 U.S.C. § 1, et seq.
- 11.2.10 Judgment on the award rendered by the Arbitrators may be entered in any court having jurisdiction thereof.

11.3 Continued Performance

During the conduct of Dispute resolution procedures pursuant to this Article 11, the Parties shall continue to perform their respective obligations under this Agreement and neither

Party shall exercise any other remedies to resolve a Dispute.

11.4 Urgent Relief

Nothing in this Article 11 will prejudice the right of a Party to seek urgent injunctive or declaratory relief from a court pursuant to Section 12.8.2.

ARTICLE 12 GENERAL PROVISIONS

12.1 Amendment, Waiver

- 12.1.1 CEG is entitled to amend the scope of the Services, including by reducing the number of Service Recipients or the nature or description of the Services or otherwise, by providing 90 days' prior written notice to the Manager; *provided*, *however*, that CEG may not increase the scope of the Services without the Manager's prior written consent (not to be unreasonably withheld, conditioned or delayed); *provided*, *further*, *however*, that prior to such modification, CEG and the Manager shall agree in writing to any modification of the Annual Fee resulting from such change in scope. Subject to Section 10.2.3, in the event that CEG and the Manager are unable to agree on a modified Annual Fee, CEG may terminate this Agreement after the end of such 90-day period by providing 30 days' prior written notice to the Manager. Notwithstanding the notice period set forth in this Section 12.1.1, in the event of an assignment pursuant to Section 12.2.1(ii) below, CEG may amend the scope of Services as set forth in this Section 12.1.1 by providing 30 days' prior written notice to the Manager.
- 12.1.2 Except as expressly provided in this Agreement, no amendment or waiver of this Agreement, except pursuant to the first sentence of Section 12.1.1 above, will be binding unless the prior approval of a majority of the members of the Board is obtained and the amendment or waiver is executed in writing by the Party to be bound thereby. No waiver of any provision of this Agreement will constitute a waiver of any other provision nor will any waiver of any provision of this Agreement constitute a continuing waiver unless otherwise expressly provided. A Party's failure or delay in exercising any right under this Agreement will not operate as a waiver of that right. A single or partial exercise of any right will not preclude a Party from any other or further exercise of that right or the exercise of any other right.

12.2 Assignment

12.2.1 This Agreement shall not be assigned by the Manager without the prior written consent of CEG, except (i) pursuant to Section 2.3, (ii) in the case of assignment to a Person that is the Manager's successor by merger, consolidation or purchase of assets, in which case the successor shall be bound under this Agreement and by the terms of the assignment in the same manner as the Manager is bound under this Agreement or (iii) to an Affiliate of the Manager or a Person that is, in the reasonable and good faith determination of the Board, an experienced and reputable manager, in which case the Affiliate or assignee shall be bound under this Agreement and by the terms of the assignment in the same manner as the Manager is bound under this Agreement. In

addition, *provided*, that the Manager provides prior written notice to the Service Recipients for informational purposes only, nothing contained in this Agreement shall preclude any pledge, hypothecation or other transfer or assignment of the Manager' rights under this Agreement, including any amounts payable to the Manager under this Agreement, to a *bona fide* lender as security.

12.2.2 This Agreement shall not be assigned by any of the Service Recipients without the prior written consent of the Manager, except in the case of assignment by any such Service Recipient to a Person that is its successor by merger, consolidation or purchase of assets, in which case the successor shall be bound under this Agreement and by the terms of the assignment in the same manner as such Service Recipient is bound under this Agreement.

12.2.3 Any purported assignment of this Agreement in violation of this Article 12 shall be null and void.

12.3 Failure to Pay When Due

Any amount payable by any Service Recipient to any member of the Manager Group hereunder which is not remitted when so due will remain due (whether on demand or otherwise) and interest will accrue on such overdue amounts (both before and after judgment) at a rate per annum equal to the Interest Rate.

12.4 Invalidity of Provisions

Each of the provisions contained in this Agreement is distinct and severable and a declaration of invalidity or unenforceability of any such provision or part thereof by a court of competent jurisdiction will not affect the validity or enforceability of any other provision hereof. To the extent permitted by applicable law, the Parties waive any provision of law which renders any provision of this Agreement invalid or unenforceable in any respect. The Parties will engage in good faith negotiations to replace any provision which is declared invalid or unenforceable with a valid and enforceable provision, the economic effect of which comes as close as possible to that of the invalid or unenforceable provision which it replaces.

12.5 Entire Agreement

This Agreement constitutes the entire agreement between the Parties pertaining to the subject matter of this Agreement. There are no warranties, conditions, or representations (including any that may be implied by statute) and there are no agreements in connection with such subject matter except as specifically set forth or referred to in this Agreement. No reliance is placed on any warranty, representation, opinion, advice or assertion of fact made either prior to, contemporaneous with, or after entering into this Agreement, by any Party or its directors, officers, employees or agents, to any other Party or its directors, officers, employees or agents, except to the extent that the same has been reduced to writing and included as a term of this Agreement, and none of the Parties has been induced to enter into this Agreement by reason of any such warranty, representation, opinion, advice or assertion of fact. Accordingly, there will be no liability, either in tort or in contract, assessed in relation to any such warranty, representation,

opinion, advice or assertion of fact, except to the extent contemplated above.

For the avoidance of doubt, nothing in this Agreement should be construed or interpreted as an amendment, modification or termination of, or conflict with, any of the Operating and Administrative Agreements. Each such agreement, and all its terms, including payments to be made thereunder, shall survive the entry into this Agreement and shall terminate in accordance with its terms.

12.6 Mutual Waiver of Jury Trial

AS A SPECIFICALLY BARGAINED FOR INDUCEMENT FOR EACH OF THE PARTIES TO ENTER INTO THIS AGREEMENT (AFTER HAVING THE OPPORTUNITY TO CONSULT WITH COUNSEL), EACH PARTY EXPRESSLY WAIVES THE RIGHT TO TRIAL BY JURY IN ANY LAWSUIT OR PROCEEDING RELATING TO OR ARISING IN ANY WAY FROM THIS AGREEMENT OR THE MATTERS CONTEMPLATED HEREBY.

12.7 Consent to Jurisdiction

EACH OF THE PARTIES IRREVOCABLY SUBMITS TO THE NON-EXCLUSIVE JURISDICTION OF THE DELAWARE COURT OF CHANCERY OR, TO THE EXTENT SUCH COURT DECLINES TO ACCEPT JURISDICTION OVER A PARTICULAR MATTER, ANY FEDERAL COURT OF THE UNITED STATES OF AMERICA LOCATED IN THE STATE OF DELAWARE, FOR THE PURPOSES OF ANY SUIT, ACTION OR OTHER PROCEEDING TO ENFORCE THE ARBITRATION PROVISION IN ARTICLE 11 OR TO SPECIFICALLY ENFORCE THE TERMS OF THIS AGREEMENT PURSUANT TO SECTION 12.8.2. THE DECISION IN ANY ARBITRATION SHALL BE FINAL AND BINDING AND MAY BE ENTERED IN ANY COURT HAVING JURISDICTION THEREOF. IF ANY PARTY FAILS TO APPEAR AT ANY PROPERLY NOTICED ARBITRATION PROCEEDING, AN AWARD MAY BE ENTERED AGAINST THAT PARTY IN A COURT HAVING JURISDICTION THEREOF.

12.8 Governing Law

- 12.8.1 The internal law of the State of Delaware will govern and be used to construe this Agreement without giving effect to applicable principles of conflicts of law to the extent that the application of the laws of another jurisdiction would be required thereby.
- 12.8.2 The Parties agree that irreparable damage would occur in the event that any of the provisions of this Agreement and the transactions contemplated hereby were not performed in accordance with their specific terms or were otherwise breached. It is accordingly agreed that the Parties shall be entitled to an injunction or injunctions to prevent breaches of this Agreement and the transactions contemplated hereby and to enforce specifically the terms and provisions of this Agreement and the transactions contemplated hereby in the courts of Delaware, this being in addition to any other remedy

to which such Party is entitled at law or in equity.

12.9 Enurement

This Agreement will enure to the benefit of and be binding upon the Parties and their respective successors and permitted assigns.

12.10 Notices

Any notice, demand or other communication to be given under or by reason of the provisions of this Agreement shall be in writing and shall be deemed to have been given (i) when delivered personally to the recipient, (ii) when sent by confirmed electronic mail or facsimile if sent during normal business hours of the recipient; but if not, then on the next Business Day, (iii) one Business Day after it is sent to the recipient by reputable overnight courier service (charges prepaid) or (iv) three Business Days after it is mailed to the recipient by first class mail, return receipt requested. Such notices, demands and other communications shall be sent to the addresses specified below, or at such address or to the attention of such other Person as the recipient party has specified by prior written notice to the sending party. Any Party may change such Party's address for receipt of notice by giving prior written notice of the change to the sending Party as provided herein. Notices and other communications will be addressed as follows:

If to the Service Recipients:

Clearway Energy Group LLC 100 California Street Fourth Floor San Francisco, CA 94111 Attn: Alicia Stevenson

Email: Alicia.stevenson@clearwayenergy.com

With a copy (which shall not constitute notice) to:

Clearway Energy Group LLC 5780 Fleet Street Suite 130 Carlsbad, CA 92008

Attn: General Counsel

Email: legalnotices@clearwayenergy.com

If to the Manager:

Clearway Energy, Inc.
300 Carnegie Center, Suite 300
Princeton, NJ 08540
Attn: Christopher Sotos, President and Chief Executive Officer
Email: christopher.sotos@clearwayenergy.com

ogc@clearwayenergy.com

12.11 Further Assurances

Each of the Parties will promptly do, make, execute or deliver, or cause to be done, made, executed or delivered, all such further acts, documents and things as the other Party may reasonably require from time to time for the purpose of giving effect to this Agreement and will use reasonable efforts and take all such steps as may be reasonably within its power to implement to their full extent the provisions of this Agreement.

12.12 Counterparts

This Agreement may be signed in counterparts and each of such counterparts will constitute an original document and such counterparts, taken together, will constitute one and the same instrument.

(Signature pages follow)

IN WITNESS WHEREOF, the Parties have executed this Agreement as of the date first above written.

CLEARWAY ENERGY GROUP LLC

Name: Craig Cornelius

Title: Chief Executive Officer

CLEARWAY ENERGY, INC., as Manager

Rv.

Name: Christopher Sotos Title: President & CEO

CLEARWAY ENERGY LLC, as Manager

By:_

Name: Christopher Sotos Title: President & CEO

CLEARWAY ENERGY OPERATING LLC, as Manager

Name: Christopher Sotos Title: President & CEO

APPENDIX A

- Accounting including corporate accounting, derivatives, technical research, financial reporting and consolidation;
- Internal audit support including SOX support and oversight of internal functional audits;
- · Legal support including subsidiary management;
- Tax matters including partnership tax, income tax, planning, compliance, structuring and tax accounting;
- Treasury operations matters including cash management and debt compliance.



AMENDED AND RESTATED

MASTER SERVICES AGREEMENT

by and among

CLEARWAY ENERGY, INC.,

CLEARWAY ENERGY LLC,

CLEARWAY ENERGY OPERATING LLC

and

CLEARWAY ENERGY GROUP LLC

as Manager

Dated as of Feb 2, 2023

003120-0001-26804205

TABLE OF CONTENTS

ARTICLE	1 INTERPRETATION	1
1.1	Definitions	1
1.2	Headings and Table of Contents	6
1.3	Interpretation	6
1.4	Service Recipients Third Party Beneficiaries	7
1.5	Actions by the Manager or the Service Recipients	
ARTICLE	2 APPOINTMENT OF THE MANAGER	7
2.1	Appointment and Acceptance	7
2.2	Other Service Recipients	7
2.3	Subcontracting and Other Arrangements	7
ARTICLE	3 SERVICES AND POWERS OF THE MANAGER	
3.1	Services	
3.2	Supervision of Manager's Activities	8
3.3	Restrictions on the Manager	8
3.4	Errors and Omissions Insurance	8
ARTICLE 4	4 RELATIONSHIP BETWEEN THE MANAGER AND THE SERVICE	
REC	CIPIENTS	9
4.1	Other Activities	9
4.2	Independent Contractor, No Partnership or Joint Venture	9
ARTICLE :	5 MANAGEMENT AND EMPLOYEES	9
5.1	Management and Employees	9
ARTICLE	6 INFORMATION AND RECORDS	10
6.1	Books and Records	10
6.2	Examination of Records by the Service Recipients	10
6.3	Access to Information by Manager Group	10
6.4	Additional Information	11
6.5	Confidential Information	11
ARTICLE '	7 FEES AND EXPENSES	12
7.1	Annual Fee	12
7.2	Computation and Payment of Quarterly Annual Fee	13
7.3	Governmental Charges	13
7.4	Computation and Payment of Governmental Charges	13
ARTICLE	8 REPRESENTATIONS AND WARRANTIES OF THE MANAGER	
	THE SERVICE RECIPIENTS	14
8.1	Representations and Warranties of the Manager	14
8.2	Representations and Warranties of the Service Recipients	

ARTICLE 9	LIABILITY AND INDEMNIFICATION	15
9.1	Indemnity	
9.2	Limitation of Liability	17
9.3	Benefit to all Manager Indemnified Parties	17
ARTICLE 10	TERM AND TERMINATION	18
10.1	Term	
10.2	Termination by the Service Recipients	
10.3	Termination by the Manager	
10.4	Survival Upon Termination	
10.5	Action Upon Termination	
10.6	Release of Money or other Property Upon Written Request	
ADTICLE 11	1 ARBITRATION	20
11.1	Dispute	
11.1	Arbitration	
11.3	Continued Performance	
11.4	Urgent Relief	
11.4	Orgent Rener	
ARTICLE 12	2 GENERAL PROVISIONS	22
12.1	Amendment, Waiver	
12.2	Assignment	
12.3	Failure to Pay When Due	
12.4	Invalidity of Provisions	
12.5	Entire Agreement	
12.6	Mutual Waiver of Jury Trial	
12.7	Consent to Jurisdiction.	
12.8	Governing Law	24
12.9	Enurement	
12.10	Notices	25
12.11	Further Assurances.	25
12.12	Counterparts	26
Appendices		
• •	c :	
Appendix A	Services	

AMENDED AND RESTATED MASTER SERVICES AGREEMENT

This **AMENDED AND RESTATED MASTER SERVICES AGREEMENT** is made as of February 2, 2023 (the "**Effective Date**"), by and among Clearway Energy, Inc., a Delaware corporation ("**CWEN**"), Clearway Energy LLC, a Delaware limited liability company ("**CE LLC**"), Clearway Energy Operating LLC, a Delaware limited liability company ("**CE Op**"), and Clearway Energy Group LLC, a Delaware limited liability company (the "**Manager**"). Each of CWEN, CE LLC, CE Op and the Manager is referred to herein as a "**Party**", and together as the "**Parties**".

RECITALS

- A. CWEN, CE LLC and CE Op directly and indirectly, as applicable, hold interests in the Service Recipients (as defined below).
- B. CWEN, CE LLC and CE Op wish to engage the Manager to provide or arrange for other Service Providers (as defined below) to provide the services set forth in this Agreement to the Service Recipients, subject to the terms and conditions of this Agreement, and the Manager wishes to accept such engagement.
- C. The Parties entered into a Master Services Agreement dated as of August 31, 2018, and wish to amend and restate such Master Services Agreement, as set forth herein.
- D. CWEN and Manager have also entered into an Amended and Restated Master Services Agreement, dated as of the date hereof (the "Corresponding MSA"), pursuant to which CWEN has agreed to provide, or cause to be provided, services to Manager on the terms and conditions set forth therein.

NOW THEREFORE in consideration of the mutual representations, warranties, covenants and agreements contained in this Agreement and other good and valuable consideration (the receipt and sufficiency of which are hereby acknowledged), the Parties agree as follows:

ARTICLE 1 INTERPRETATION

1.1 Definitions

In this Agreement, except where the context otherwise requires, the following terms will have the following meanings:

"AAA" has the meaning assigned thereto in Section 11.2.1.

"Acquired Assets" means any renewable and conventional generation and thermal infrastructure asset acquired after the date hereof by any member of the YieldCo Group.

- "Affiliate" means with respect to any Person, any other Person that, directly or indirectly, through one or more intermediaries, Controls or is Controlled by, or is in common Control with, such Person.
- "Agreement" means this Amended and Restated Master Services Agreement, and "herein," "hereof," "hereby," "hereunder" and similar expressions refer to this Agreement and include every instrument supplemental or ancillary to this Agreement and, except where the context otherwise requires, not to any particular article or section thereof.
- "Annual Fee" means (i) for calendar year 2023, \$8,047,000, and (ii) for each calendar year thereafter beginning on January 1st, such amount adjusted as follows:
- a. The percentage increase or decrease in the Consumer Price Index over the immediately preceding twelve (12) months, as calculated using the Consumer Price Index, "All Urban Consumers; U.S. City Average," as published by the Bureau of Labor Statistics on the last publication day of the immediately preceding calendar quarter (e.g., the 1Q 2024 adjustment will be based on the final CPI calculation for 4Q 2023);
- b. Increased by \$1,000/MW for every incremental Net Megawatt over 8,000MW owned by CWEN, or decreased by \$1,000/MW for every Net Megawatt below 8,000MW owned by CWEN. This pricing scaler shall also be increased or decreased by the same Consumer Price Index over the immediately preceding twelve (12) months beginning January 1st, 2024;
- c. These increases / decreases to the Annual Fee based on Net Megawatts will occur in the quarter following the closing of each transaction, and will be pro-rated on a quarterly basis (e.g., a drop down of 100MW will increase the fees by \$100,000 per year, \$25,000 per quarter beginning the quarter following the close);
- d. "Net Megawatt" shall consist of the net MW ownership reported by CWEN, consistent with reporting in its publicly available SEC 10-K and 10-Q reports.
 - "Arbitration" has the meaning assigned thereto in Section 11.2.1.
 - "Arbitrators" has the meaning assigned thereto in Section 11.2.4.
 - "Business" means the business carried on from time to time by the YieldCo Group.
 - "Business Day" means every day except a Saturday or Sunday, or a legal holiday in the City of New York on which banking institutions are authorized or required by law, regulation or executive order to close.
 - "CE LLC" has the meaning assigned thereto in the preamble.
 - "CE Op" has the meaning assigned thereto in the preamble.
 - "Claims" has the meaning assigned thereto in Section 9.1.1.

- "Conflicts Committee" means the Corporate Governance, Conflicts and Nominating Committee of CWEN.
- "Control" or "control" (including the terms "controlled by" and "under common control with"), with respect to the relationship between or among two or more Persons, means the possession, directly or indirectly, of the power to direct or cause the direction of the affairs or management of a Person, whether through the ownership of voting securities, by contract or otherwise.
- "Corresponding MSA" has the meaning assigned thereto in the recitals.
- "Costs" means all costs and expenses incurred by the Manager Group in connection with the provision of the Services. Without limiting the generality of the foregoing, Costs are expected to include, among other things: (a) fees, costs and expenses incurred in connection the calculation and payment of taxes and the preparation and filing of tax returns; (b) fees, costs and expenses in connection with the procurement and allocation of insurance; (c) fees, costs and expenses incurred in connection with acquisition of information technology assets and implementation of information technology systems; and (d) any other fees, costs and expenses incurred by the relevant member of the Manager Group that are reasonably necessary for the performance by the relevant member of the Manager Group of its duties and functions under this Agreement.
- "CWEN" has the meaning assigned thereto in the preamble.
- "Dispute" has the meaning assigned thereto in Section 11.1.
- "Effective Date" has the meaning assigned thereto in the preamble.
- "Expense Statement" has the meaning assigned thereto in Section 7.4.
- "GAAP" means generally accepted accounting principles in the United States used by CWEN in preparing its financial statements from time to time.
- "Governing Body" means (i) with respect to a corporation, the board of directors of such corporation, (ii) with respect to a limited liability company, the manager(s) or managing member(s) of such limited liability company, (iii) with respect to a limited partnership, the board, committee or other body of the general partner of such partnership that serves a similar function or the general partner itself (or if any such general partner is itself a limited partnership, the board, committee or other body of such general partner's general partner that serves a similar function or such general partner's partner) and (iv) with respect to any other Person, the body of such Person that serves a similar function, and in the case of each of (i) through (iv) includes any committee or other subdivision of such body and any Person to whom such body has delegated any power or authority, including any officer and managing director.
- "Governing Instruments" means (i) the certificate of incorporation and bylaws in the case of a corporation, (ii) the articles of formation and operating agreement in the case of a limited liability company (iii) the partnership agreement in the case of a partnership,

and (iv) any other similar governing document under which an entity was organized, formed or created and/or operates.

"Governmental Authority" means any (i) international, national, multinational, federal, state, regional, municipal, local or other government, governmental or public department, central bank, court, tribunal, arbitral body, commission, board, bureau, agency or instrumentality, domestic or foreign, including ISO/RTOs, (ii) self-regulatory organization or stock exchange, (iii) subdivision, agent, commission, board, or authority of any of the foregoing, or (iv) quasi-governmental or private body exercising any regulatory, expropriation or taxing authority under or for the account of any of the foregoing.

"Governmental Charges" has the meaning assigned thereto in Section 7.3.

"Indemnifying Party" means a Person against whom a claim for indemnification is asserted pursuant to Article 9.

"Interest Rate" means, for any day, the rate of interest equal to the (a) overnight U.S. dollar London interbank offered rate on such day, and if such rate is unavailable, (b) the weighted average of the rates on overnight Federal funds transactions with members of the Federal Reserve System arranged by Federal funds brokers, as published for such day by the Federal Reserve Bank of New York.

"ISO/RTO" means an independent electricity system operator, a regional transmission organization, national system operator or any other similar organization overseeing the transmission of energy in any jurisdiction in which the YieldCo Group owns assets or operates.

"Laws" means any and all applicable (i) laws, constitutions, treaties, statutes, codes, ordinances, principles of common law and equity, rules, regulations and municipal bylaws whether domestic, foreign or international, (ii) judicial, arbitral, administrative, ministerial, departmental and regulatory judgments, orders, writs, injunctions, decisions, and awards of any Governmental Authority, and (iii) policies, practices and guidelines of any Governmental Authority which, although not actually having the force of law, are considered by such Governmental Authority as requiring compliance as if having the force of law, and the term "applicable," with respect to such Laws and in the context that refers to one or more Persons, means such Laws that apply to such Person or Persons or its or their business, undertaking, property or securities at the relevant time and that emanate from a Governmental Authority having jurisdiction over the Person or Persons or its or their business, undertaking, property or securities.

"Liabilities" has the meaning assigned thereto in Section 9.1.1.

"Manager Group" means the Manager and its direct and indirect Subsidiaries (other than any member of the YieldCo Group).

"Manager Indemnified Parties" has the meaning assigned thereto in Section 9.1.1.

- "Manager" has the meaning assigned thereto in the preamble.
- "Operating and Administrative Agreements" means the operating and administrative agreements in effect as of the Effective Date between certain members of the YieldCo Group and Affiliates of the Manager for such YieldCo Group members' operating and administrative needs and, with respect to any Acquired Assets any operating and administrative agreements between any of the Acquired Assets and Affiliates of the Manager for such asset's operating and administrative needs in effect as of the date of acquisition of the Acquired Asset by a member of the YieldCo Group.
- "Operational and Other Services" means any services provided by any member of the Manager Group to any member of the YieldCo Group, including financial advisory, operations and maintenance, marketing, agency, development, operating management and other services, including services provided under any Operating and Administrative Agreement.
- "Party" has the meaning assigned thereto in the preamble.
- "Permit" means any consent, license, approval, registration, permit or other authorization granted by any Governmental Authority.
- "Person" means any natural person, partnership, limited partnership, limited liability partnership, joint venture, syndicate, sole proprietorship, company or corporation (with or without share capital), limited liability corporation, unlimited liability company, joint stock company, unincorporated association, trust, trustee, executor, administrator or other legal personal representative, regulatory body or agency, government or Governmental Authority, authority or entity however designated or constituted and pronouns have a similarly extended meaning.
- "Quarter" means a calendar quarter ending on the last day of March, June, September or December.
- "Rules" has the meaning assigned thereto in Section 11.2.1.
- "Service Providers" means the Manager, any member of the Manager Group and any other entity or individual that the Manager has arranged to provide the Services to any Service Recipient.
- "Service Recipient" means CWEN, CE LLC, CE Op and their Subsidiaries as of the Effective Date, as well as any other direct and indirect Subsidiary of CWEN, CE LLC, CE Op, as applicable, acquired or formed after the date hereof that receives Services from a Service Provider pursuant to this Agreement.
- "Services" has the meaning assigned thereto in Section 3.1.
- "Subsidiary" means, with respect to any Person, (i) any other Person that is directly or indirectly Controlled by such Person, (ii) any trust in which such Person holds all of the beneficial interests or (iii) any partnership, limited liability company or similar entity in

which such Person holds all of the interests other than the interests of any general partner, managing member or similar Person.

"Third Party Claim" has the meaning assigned thereto in Section 9.1.2.

"Transaction Fees" means fees paid or payable by the Service Recipients, which are on market terms, with respect to financial advisory services ordinarily carried out by investment banks in the context of mergers and acquisitions transactions.

"YieldCo Group" means CWEN, CE LLC, CE Op and their direct and indirect Subsidiaries.

1.2 Headings and Table of Contents

The inclusion of headings and a table of contents in this Agreement are for convenience of reference only and will not affect the construction or interpretation hereof.

1.3 Interpretation

In this Agreement, unless the context otherwise requires:

- 1.3.1 words importing the singular shall include the plural and vice versa, words importing gender shall include all genders or the neuter, and words importing the neuter shall include all genders;
- 1.3.2 the words "include", "includes", "including", or any variations thereof, when following any general term or statement, are not to be construed as limiting the general term or statement to the specific items or matters set forth or to similar items or matters, but rather as referring to all other items or matters that could reasonably fall within the broadest possible scope of the general term or statement;
- 1.3.3 references to any Person include such Person's successors and permitted assigns;
- 1.3.4 any reference to a statute, regulation, policy, rule or instrument shall include, and shall be deemed to be a reference also to, all amendments made to such statute, regulation, policy, rule or instrument and to any statute, regulation, policy, rule or instrument that may be passed which has the effect of supplementing or superseding the statute, regulation, policy, rule or instrument so referred to;
- 1.3.5 any reference to this Agreement or any other agreement, document or instrument shall be construed as a reference to this Agreement or, as the case may be, such other agreement, document or instrument as the same may have been, or may from time to time be, amended, varied, replaced, amended and restated, supplemented or otherwise modified;
- 1.3.6 where a reference in this Agreement is made to a Section or Schedule, such reference shall be to a Section or Schedule to this Agreement unless otherwise indicated;

- 1.3.7 in the event that any day on which any amount is to be determined or any action is required to be taken hereunder is not a Business Day, then such amount shall be determined or such action shall be required to be taken at or before the requisite time on the next succeeding day that is a Business Day; and
- 1.3.8 except where otherwise expressly provided, all amounts in this Agreement are stated and shall be paid in U.S. currency.

1.4 Service Recipients Third Party Beneficiaries

The Manager agrees that each of the Service Recipients, including any Service Recipient formed or acquired after the Effective Date in accordance with Section 2.2, shall be, and is hereby, named as express third-party beneficiaries of this Agreement entitled to all the benefits conferred under this Agreement.

1.5 Actions by the Manager or the Service Recipients

Unless the context requires otherwise, where the consent of or a determination is required by the Manager or Service Recipient hereunder, the Parties shall be entitled to conclusively rely upon it having been given or taken, as applicable, if, the Manager or such Service Recipient, as applicable, has communicated the same in writing.

ARTICLE 2 APPOINTMENT OF THE MANAGER

2.1 Appointment and Acceptance

- 2.1.1 Subject to and in accordance with the terms, conditions and limitations in this Agreement, CWEN, CE LLC and CE Op hereby appoint the Manager to provide or arrange for other Service Providers to provide the Services to the Service Recipients.
- 2.1.2 The Manager hereby accepts the appointment provided for in Section 2.1.1 and agrees to act in such capacity and to provide or arrange for other Service Providers to provide the Services to the Service Recipients upon the terms, conditions and limitations in this Agreement.

2.2 Other Service Recipients

The Parties acknowledge that any Subsidiary of CWEN, CE LLC or CE Op formed or acquired in the future that is not a Service Recipient on the date hereof may become a Service Recipient under this Agreement. In the event that any such addition results in an amendment of the scope of the Services, such amendment shall be effectuated as provided by Section 12.1.1.

2.3 Subcontracting and Other Arrangements

The Manager may subcontract to any other member of the Manager Group or any of its Affiliates, or arrange for the provision of any or all of the Services to be provided by it under this Agreement by any other member of the Manager Group or any of its Affiliates, and each of

CWEN, CE LLC and CE Op hereby consents to any such subcontracting or arrangement; *provided* that the Manager shall remain responsible to the Service Recipients for any Services provided by such Person. Any such subcontracting will be subject to the terms of this Agreement and covered by the fees payable under this Agreement.

ARTICLE 3 SERVICES AND POWERS OF THE MANAGER

3.1 Services

The Manager will provide, or arrange for the provision by other Service Providers of, and will have the exclusive power and authority to provide or arrange for the provision by other Service Providers of, the services set forth on <u>Appendix A</u>, as such <u>Appendix A</u> may be updated from time to time in accordance with this Agreement (the "Services"), to the Service Recipients.

3.2 Supervision of Manager's Activities

The Manager shall, at all times, be subject to the supervision of the relevant Service Recipient's Governing Body and shall only provide or arrange for the provision of such Services as such Governing Body may request from time to time.

3.3 Restrictions on the Manager

- 3.3.1 The Manager shall, and shall cause any other Service Provider to, refrain from taking any action that is not in compliance with or would violate any Laws or that otherwise would not be permitted by the Governing Instruments of the Service Recipients. If the Manager or any Service Provider is instructed to take any action that is not in such compliance by a Service Recipient's Governing Body, such person will promptly notify such Governing Body of its judgment that such action would not comply with or violate any such Laws or otherwise would not be permitted by such Governing Instrument.
- 3.3.2 In performing its duties under this Agreement, each member of the Manager Group shall be entitled to rely in good faith on qualified experts, professionals and other agents (including on accountants, appraisers, consultants, legal counsel and other professional advisors) and shall be permitted to rely in good faith upon the direction of a Service Recipient's Governing Body to evidence any approvals or authorizations that are required under this Agreement. All references in this Agreement to the Service Recipients or Governing Body for the purposes of instructions, approvals and requests to the Manager will refer to the Governing Body.

3.4 Errors and Omissions Insurance

The Manager shall, and shall cause any other Service Provider to, at all times during the term of this Agreement maintain "errors and omissions" insurance coverage and other insurance coverage which is customarily carried by Persons performing functions that are similar to those performed by the Service Providers under this Agreement with reputable insurance companies and in an amount which is comparable to that which is customarily maintained by such other

Persons. In each case, the relevant Service Recipients shall be included as additional insured or loss payees under the relevant policies.

ARTICLE 4 RELATIONSHIP BETWEEN THE MANAGER AND THE SERVICE RECIPIENTS

4.1 Other Activities

No member of the Manager Group (and no Affiliate, director, officer, member, partner, shareholder or employee of any member of the Manager Group) shall be prohibited from engaging in other business activities or sponsoring, or providing services to, third parties that compete directly or indirectly with the Service Recipients.

4.2 Independent Contractor, No Partnership or Joint Venture

The Parties acknowledge that the Manager is providing or arranging for the provision of the Services hereunder as an independent contractor and that the Service Recipients and the Manager are not partners or joint venturers with or agents of each other, and nothing herein will be construed so as to make them partners, joint venturers or agents or impose any liability for that reason on any of them as a result of this Agreement; *provided*, *however*, that nothing herein will be construed so as to prohibit the Service Recipients and the Manager from embarking upon an investment together as partners, joint venturers or in any other manner whatsoever.

ARTICLE 5 MANAGEMENT AND EMPLOYEES

5.1 Management and Employees

- 5.1.1 The Manager shall arrange, or shall cause another member of the Manager Group to arrange, for such qualified personnel and support staff to be available to carry out the Services. Such personnel and support staff shall devote such of their time to the provision of the Services to the Service Recipients as the relevant member of the Manager Group reasonably deems necessary and appropriate in order to fulfill its obligations hereunder. Such personnel and support staff need not have as their primary responsibility the provision of the Services to the Service Recipients or be dedicated exclusively to the provision of the Services to the Service Recipients.
- 5.1.2 Each of CWEN, CE LLC and CE Op shall, and shall cause each of the other Service Recipients to, do all things reasonably necessary on its part as requested by any member of the Manager Group consistent with the terms of this Agreement to enable such member of the Manager Group to fulfill its obligations, covenants and responsibilities hereunder, including making available to such member of the Manager Group, and granting such member of the Manager Group access to, the employees and contractors of the Service Recipients as any member of the Manager Group may from time to time reasonably request.
- 5.1.3 The Manager agrees, and agrees to cause the Manager Group, to exercise the power and discharge the duties conferred under this Agreement honestly and in good

faith, and to exercise the degree of care, diligence and skill that a reasonably prudent person would exercise in comparable circumstances. Manager shall be responsible for any member of the Manager Group's failure to exercise such power and duties in accordance with the standards set forth in this Section 5.1.3.

ARTICLE 6 INFORMATION AND RECORDS

6.1 Books and Records

The Manager shall, or shall cause any other member of the Manager Group to, as applicable, maintain proper books, records and documents on behalf of each Service Recipient, in which complete, true and correct entries, in conformity in all material respects with GAAP and all requirements of applicable Laws, will be made.

6.2 Examination of Records by the Service Recipients

Upon reasonable prior notice by the Service Recipients to the relevant member of the Manager Group, the relevant member of the Manager Group will make available to the Service Recipients and their authorized representatives, for examination during normal business hours on any Business Day, all books, records and documents required to be maintained under Section 6.1. In addition, the applicable member of the Manager Group will make available to the Service Recipients or their authorized representatives such financial and operating data in respect of the performance of the Services under this Agreement as may be in existence and as the Service Recipients or their authorized representatives will from time to time reasonably request, including for the purposes of conducting any audit in respect of expenses of the Service Recipients or other matters necessary or advisable to be audited in order to conduct an audit of the financial affairs of the Service Recipients. Any examination of records will be conducted in a manner which will not unduly interfere with the conduct of the business of any member of the Manager Group in the ordinary course.

6.3 Access to Information by Manager Group

- 6.3.1 Each of CWEN, CE LLC and CE Op shall, and shall cause the other Service Recipients to:
 - 6.3.1.1 grant, or cause to be granted, to the Manager Group full access to all documentation and information reasonably necessary in order for the Manager Group to perform its obligations, covenants and responsibilities pursuant to the terms hereof and to enable the Manager Group to provide the Services; and
 - 6.3.1.2 provide, or cause to be provided, all documentation and information as may be reasonably requested by any member of the Manager Group, and promptly notify the appropriate member of the Manager Group of any material facts or information of which the Service Recipients are aware, including any known, pending or threatened suits, actions, claims, proceedings or orders by or against any member of the YieldCo Group before any Governmental Authority, that may affect the performance of the obligations, covenants or responsibilities of

the Manager Group pursuant to this Agreement, including maintenance of proper financial records.

6.4 Additional Information

The Parties acknowledge and agree that conducting the activities and providing the Services contemplated herein may have the incidental effect of providing additional information which may be utilized with respect to, or may augment the value of, business interests and related assets in which any of the Service Providers or any of its Affiliates has an interest and that, subject to compliance with this Agreement, none of the Service Providers or any of their respective Affiliates will be liable to account to the Service Recipients with respect to such activities or results; *provided*, *however*, that the relevant Service Provider will not (and will cause its Affiliates not to), in making any use of such additional information, do so in any manner that the relevant Service Provider or its Affiliates knows, or ought reasonably to know, would cause or result in a breach of any confidentiality provision of agreements to which any Service Recipient is a party or is bound.

6.5 Confidential Information

Manager shall not, and shall cause the other members of the Management Group not to, without the prior written consent of CWEN, publicly disclose any information it may have or obtain, in Manager's capacity as a manager under this Agreement, concerning the Service Recipients and their respective assets, business, operations or prospects (the "Confidential Information"); provided, however, that Confidential Information shall not include information that (a) becomes generally available to the public other than as a result of a disclosure by a member of the Manager Group or any of its directors, officers, agents, or other representatives, (b) becomes available to a member of the Manager Group or any of its directors, officers, agents, or other representatives on a nonconfidential basis prior to its disclosure by the Service Recipients or their respective Affiliates, or their respective directors, officers, agents, or other representatives (and is not received in any other capacity of the members of the Manager Group) or (c) is required or requested to be disclosed by a member of the Manager Group as a result of any applicable legal or regulatory requirement or rule or regulation of any stock exchange, or other regulatory authority having jurisdiction over such member of the Manager Group. Notwithstanding the foregoing, the members of the Manager Group may disclose Confidential Information received by them to their employees, consultants, legal counsel, or other agents involved in providing services under this Agreement; provided, that Manager informs each such Person who has access to the Confidential Information of the confidential nature of such Confidential Information, the terms of this Agreement, and that such terms apply to them. If any member of the Manager Group is required to disclose information pursuant to clause (c) or (d) above, such member of the Manager Group will provide CWEN with prompt written notice so that CWEN may seek a protective order or other appropriate remedy or waive compliance with the non-disclosure provisions of this Section 6.5 with respect to the information required to be disclosed. If such protective order or other remedy is not obtained, Manager will furnish only that portion of such information that counsel advises is legally required to be furnished and will exercise reasonable efforts, at CWEN's expense, to obtain reliable assurance that confidential treatment will be accorded such information. Notwithstanding anything contained in this

Agreement to the contrary, the obligations of Manager set forth in this Section 6.5 shall survive any termination of this Agreement for a period of 12 months after such termination.

ARTICLE 7 FEES AND EXPENSES

7.1 Annual Fee

- 7.1.1 CE LLC, on behalf of the Service Recipients, hereby agrees to pay, during the term of this Agreement, the Annual Fee. The Annual Fee shall be pro-rated and paid quarterly in arrears.
- 7.1.2 The Annual Fee will not be reduced by the amount of (i) any fees for Operational and Other Services that are paid or payable by any member of the YieldCo Group to any member of the Manager Group under a separate agreement or (ii) any Transaction Fees.
- 7.1.3 Notwithstanding Section 7.1.2, the Annual Fee will be offset against the Annual Fee (as defined in the Corresponding MSA) payable under the Corresponding MSA.
- 7.1.4 The Parties shall renegotiate the Annual Fee, as well as the Annual Fee (as defined in the Corresponding MSA) upon any of the following events (each, a "Transformational Event"):
 - 7.1.4.1 If CWEN or the Manager enters or exits a material business segment (e.g., solar, wind, conventional) that, in the reasonable opinion of the CEO of both CWEN and the Manager, would have a material impact on either party on providing those services;
 - 7.1.4.2 If CWEN or the Manager enters into a transformative transaction, as defined by a platform acquisition or an aggregate change in over 20% of the net MW of CWEN that, in the reasonable opinion of the CEO of both CWEN and the Manager, would have a material impact on either party on providing those services;
 - 7.1.4.3 If there are additional material modifications such as regulatory changes or pressures on public company auditing or reporting requiring CWEN or the Manager to change their services listed in Appendix A (e.g., additional actions across cybersecurity or emissions reporting); or
 - 7.1.4.4 If there are additional requests from sponsors requiring CWEN or the Manager to change their services listed in Appendix A (e.g., changes in IFRS requirements).

In the case of a Transformational Event, the CEOs of the Manager and CWEN (or their appointed designees) shall renegotiate in good faith and on commercially reasonable terms over a period of 60 days after closing, the Net Fees Due taking into account: i) market prices to provide such Services; ii) facts and circumstances related to the new state of the business.

7.2 Computation and Payment of Quarterly Annual Fee

Following the end of each Quarter, Manager shall prepare and deliver to CE LLC the accrued quarterly installment of the Annual Fee for such Quarter. CE LLC will, subject to any offset as contemplated by Section 7.1.3, pay the quarterly installment of the Annual Fee for each Quarter as soon as practicable following the end of the Quarter with respect to which such payment is due, but in any event no later than 30 days following the end of such Quarter.

7.3 Governmental Charges

CE LLC, on behalf of the Service Recipients, shall pay or reimburse the relevant member of the Manager Group for all sales taxes, use taxes, value added taxes, withholding taxes or other similar taxes, customs duties or other governmental charges ("Governmental Charges") that are levied or imposed by any Governmental Authority on such member of the Manager Group by reason of the provision of the Services by such member of the Manager Group in connection with this Agreement or any other agreement contemplated by this Agreement, or the fees or other amounts payable in connection therewith, except for any income taxes, corporation taxes, capital taxes or other similar taxes payable by any member of the Manager Group which are personal to such member of the Manager Group. Any failure by any member of the Manager Group to collect monies on account of these Governmental Charges shall not constitute a waiver of the right to do so. Governmental Charges will be offset against Governmental Charges (as defined in the Corresponding MSA) payable under the Corresponding MSA.

7.4 Computation and Payment of Governmental Charges

From time to time the Manager shall, or shall cause the other Service Providers to, prepare statements (each an "Expense Statement") documenting the Governmental Charges to be reimbursed pursuant to this Article 7 and shall deliver such statements to the relevant Service Recipient. All Governmental Charges reimbursable pursuant to this Article 7 shall, subject to any offset as contemplated by Section 7.3, be reimbursed by CE LLC, on behalf of the Service Recipients, no later than the date which is 30 days after receipt of an Expense Statement. The provisions of this Section 7.4 shall survive the termination of this Agreement.

7.5 Exclusions from the Annual Fee

The Annual Fee does not cover:

- 7.5.1 services to perform work under the CWEN Thermal Business Divesture ("Thor"), as such services will be priced at \$1,000/MW annually and will cease once the CWEN Thor TSA is fully performed;
- 7.5.2 costs for the benefit of CWEN only, as such costs will be charged directly to CWEN; or
- 7.5.3 large platform infrastructure upgrades, defined by 1) projects that are identified as cross platform that are presented to the Investment Review Committee ("IRC") and 2) require over \$1,000,000 in capitalized labor / non-labor (e.g., ETRM implementation or ERP upgrade).

ARTICLE 8 REPRESENTATIONS AND WARRANTIES OF THE MANAGER AND THE SERVICE RECIPIENTS

8.1 Representations and Warranties of the Manager

The Manager hereby represents and warrants to the Service Recipients that:

- 8.1.1 it is validly organized and existing under the laws of the State of Delaware;
- 8.1.2 it, or any another Service Provider, as applicable, holds, and shall hold, such Permits as are necessary to perform its obligations hereunder and is not aware of, or shall inform the Service Recipients promptly upon knowledge of, any reason why such Permits might be cancelled;
- 8.1.3 it has the power, capacity and authority to enter into this Agreement and to perform its obligations hereunder;
- 8.1.4 it has taken all necessary action to authorize the execution, delivery and performance of this Agreement;
- 8.1.5 the execution and delivery of this Agreement by it and the performance by it of its obligations hereunder do not and will not contravene, breach or result in any default under its Governing Instruments, or under any mortgage, lease, agreement or other legally binding instrument, Permit or applicable Law to which it is a party or by which it or any of its properties or assets may be bound, except for any such contravention, breach or default which would not have a material adverse effect on the business, assets, financial condition or results of operations of the Manager;
- 8.1.6 no authorization, consent or approval, or filing with or notice to any Person is required in connection with the execution, delivery or performance by it of this Agreement; and
- 8.1.7 this Agreement constitutes its valid and legally binding obligation, enforceable against it in accordance with its terms, subject to (i) applicable bankruptcy, insolvency, moratorium, fraudulent conveyance, reorganization and other laws of general application limiting the enforcement of creditors' rights and remedies generally and (ii) general principles of equity, including standards of materiality, good faith, fair dealing and reasonableness, equitable defenses and limits as to the availability of equitable remedies, whether such principles are considered in a proceeding at law or in equity.

8.2 Representations and Warranties of the Service Recipients

CWEN, CE LLC and CE Op, each hereby represents and warrants, on its behalf and on behalf of each of the other Service Recipients, to the Manager that:

- 8.2.1 it is validly organized and existing under the Laws governing its formation and organization;
- 8.2.2 it, or the relevant Service Recipient, holds such Permits necessary to own and operate the projects and entities that it directly or indirectly owns or operates from time to time and is not aware of any reason why such Permits might be cancelled;
- 8.2.3 it has the power, capacity and authority to enter into this Agreement and to perform its duties and obligations hereunder;
- 8.2.4 it has taken all necessary action to authorize the execution, delivery and performance of this Agreement;
- 8.2.5 the execution and delivery of this Agreement by it and the performance by it of its obligations hereunder do not and will not contravene, breach or result in any default under its Governing Instruments, or under any mortgage, lease, agreement or other legally binding instrument, Permit or applicable Law to which it is a party or by which any of its properties or assets may be bound, except for any such contravention, breach or default which would not have a material adverse effect on the business, assets, financial condition or results of operations of the Service Recipients as a whole;
- 8.2.6 no authorization, consent or approval, or filing with or notice to any Person is required in connection with the execution, delivery or performance by it of this Agreement; and
- 8.2.7 this Agreement constitutes its valid and legally binding obligation, enforceable against it in accordance with its terms, subject to: (i) applicable bankruptcy, insolvency, moratorium, fraudulent conveyance, reorganization and other laws of general application limiting the enforcement of creditors' rights and remedies generally; and (ii) general principles of equity, including standards of materiality, good faith, fair dealing and reasonableness, equitable defenses and limits as to the availability of equitable remedies, whether such principles are considered in a proceeding at law or in equity.

ARTICLE 9 LIABILITY AND INDEMNIFICATION

9.1 Indemnity

9.1.1 CWEN, CE LLC and CE Op hereby jointly and severally agree, to the fullest extent permitted by applicable Laws, to indemnify and hold harmless, and to cause each other Service Recipient to indemnify and hold harmless, each member of the Manager Group, any of its Affiliates (other than any member of the YieldCo Group) and any directors, officers, agents, members, partners, stockholders and employees and other

representatives of each of the foregoing (each, a "Manager Indemnified Party") from and against any claims, liabilities, losses, damages (but expressly excluding any consequential damages that were not reasonably foreseeable and punitive damages, except to the extent awarded in a final judgment in respect of a Third Party Claim), costs or expenses (including legal fees) ("Liabilities") incurred by them or threatened in connection with any and all actions, suits, investigations, proceedings or claims of any kind whatsoever, whether arising under statute or action of a Governmental Authority or otherwise or in connection with the business, investments and activities of the Service Recipients in respect of or arising from this Agreement or the Services provided hereunder ("Claims"), including any Claims arising on account of the Governmental Charges contemplated by Section 7.3; provided, that no Manager Indemnified Party shall be so indemnified with respect to any Claim to the extent that such Claim is finally determined by a final and non-appealable judgment entered by a court of competent jurisdiction, or pursuant to a settlement agreement agreed to by such Manager Indemnified Party, to have resulted from such Manager Indemnified Party's bad faith, fraud, willful misconduct or gross negligence or, in the case of a criminal matter, conduct undertaken with knowledge that the conduct was unlawful.

- 9.1.2 If any action, suit, investigation, proceeding or claim is made or brought by any third party with respect to which an Indemnifying Party is obligated to provide indemnification under this Agreement (a "Third Party Claim"), the Manager Indemnified Party will have the right to employ its own counsel in connection therewith, and the reasonable fees and expenses of such counsel, as well as the reasonable costs (excluding an amount reimbursed to such Manager Indemnified Party for the time spent in connection therewith) and out-of-pocket expenses incurred in connection therewith will be paid by the Indemnifying Party in such case, as incurred but subject to recoupment by the Indemnifying Party if ultimately it is not liable to pay indemnification hereunder.
- 9.1.3 The Manager Indemnified Party and the Indemnifying Party agree that, promptly after the receipt of notice of the commencement of any Third Party Claim, the Manager Indemnified Party will notify the Indemnifying Party in writing of the commencement of such Third Party Claim (*provided*, that any accidental failure to provide any such notice will not prejudice the right of any such Manager Indemnified Party hereunder) and, throughout the course of such Third Party Claim, such Manager Indemnified Party will use its reasonable best efforts to provide copies of all relevant documentation to such Indemnifying Party, and to keep the Indemnifying Party apprised of the progress thereof, and to discuss with the Indemnifying Party all significant actions proposed.
- 9.1.4 The Parties expressly acknowledge and agree that the right to indemnity provided in this Section 9.1 shall be in addition to and not in derogation of any other liability which the Indemnifying Party in any particular case may have or of any other right to indemnity or contribution which any Manager Indemnified Party may have by statute or otherwise at law.
- 9.1.5 The indemnity provided in this Section 9.1 shall survive the completion of Services rendered under, or any termination or purported termination of, this Agreement.

9.2 Limitation of Liability

- 9.2.1 The Manager assumes no responsibility under this Agreement other than to render the Services in good faith and will not be responsible for any action of a Service Recipient's Governing Body in following or declining to follow any advice or recommendations of the relevant Service Provider.
- 9.2.2 The Service Recipients hereby agree that no Manager Indemnified Party will be liable to a Service Recipient, a Service Recipient's Governing Body (including, for greater certainty, a director or officer of a Service Recipient or another individual with similar function or capacity) or any security holder or partner of a Service Recipient for any Liabilities that may occur as a result of any acts or omissions by the Manager Indemnified Party pursuant to or in accordance with this Agreement, except to the extent that such Liabilities are finally determined by a final and non-appealable judgment entered by a court of competent jurisdiction to have resulted from the Manager Indemnified Party's bad faith, fraud, willful misconduct or gross negligence, or in the case of a criminal matter, conduct undertaken with knowledge that the conduct was unlawful.
- 9.2.3 The maximum amount of the aggregate liability of the Manager Indemnified Parties pursuant to this Agreement will be equal to the amounts previously payable (not taking into account any offset contemplated by Article 7) in respect of Services pursuant to this Agreement in the two most recent calendar years by the Service Recipients pursuant to Article 7.
- 9.2.4 For the avoidance of doubt, the provisions of this Section 9.2 shall survive the completion of the Services rendered under, or any termination or purported termination of, this Agreement.

9.3 Benefit to all Manager Indemnified Parties

- 9.3.1 CWEN, CE LLC and CE Op on behalf of themselves and the other Service Recipients, hereby constitute the Manager as trustee for each of the Manager Indemnified Parties of the covenants of the Service Recipients under this Article 9 with respect to such Manager Indemnified Parties and the Manager hereby accepts such trust and agrees to hold and enforce such covenants on behalf of the Manager Indemnified Parties.
- 9.3.2 The Manager hereby constitutes the Service Recipients as trustees for each Service Recipient's Governing Body (including, for greater certainty, a director or officer of a Service Recipient or another individual with similar function or capacity) or any security holder or partner of a Service Recipient, of the covenants of the Manager under this Article 9 with respect to such parties and the Service Recipients hereby accept such trust and agree to hold and enforce such covenants on behalf of such parties.

ARTICLE 10 TERM AND TERMINATION

10.1 Term

This Agreement shall continue in full force and effect in perpetuity until terminated in accordance with Section 10.2, Section 10.3 or Section 12.1.1.

10.2 Termination by the Service Recipients

- 10.2.1 CWEN, on behalf of the Service Recipients, may, subject to Section 10.2.2, terminate this Agreement effective upon 30 days' prior written notice of termination to the Manager without payment of any termination fee if:
 - 10.2.1.1 any member of the Manager Group defaults in the performance or observance of any material term, condition or agreement contained in this Agreement in a manner that results in material harm to the Service Recipients and such default continues for a period of 30 days after written notice thereof specifying such default and requesting that the same be remedied in such 30-day period;
 - 10.2.1.2 any member of the Manager Group engages in fraud, misappropriation of funds or embezzlement against any Service Recipient;
 - 10.2.1.3 any member of the Manager Group is grossly negligent in the performance of its obligations under this Agreement, and such gross negligence results in material harm to the Service Recipients;
 - 10.2.1.4 the Manager, CWEN, CE LLC or CE Op makes a general assignment for the benefit of its creditors, institutes proceedings to be adjudicated voluntarily bankrupt, consents to the filing of a petition of bankruptcy against it, is adjudicated by a court of competent jurisdiction as being bankrupt or insolvent, seeks reorganization under any bankruptcy law or consents to the filing of a petition seeking such reorganization or has a decree entered against it by a court of competent jurisdiction appointing a receiver liquidator, trustee or assignee in bankruptcy or in insolvency.
- 10.2.2 This Agreement may only be terminated pursuant to Section 10.2.1 above by CWEN with the prior approval of a majority of the members of the Conflicts Committee.
- 10.2.3 This Agreement may also be terminated by CWEN pursuant to Section 12.1.1 with the prior approval of a majority of the members of the Conflicts Committee.
- 10.2.4 Each of CWEN, CE LLC and CE Op hereby agrees and confirms that this Agreement may not be terminated due solely to the poor performance or underperformance of any of their Subsidiaries or the Business or any investment made by any member of the YieldCo Group on the recommendation of any member of the Manager Group.

10.3 Termination by the Manager

- 10.3.1 The Manager may terminate this Agreement effective upon 180 days' prior written notice of termination to CWEN without payment of any termination fee if:
 - 10.3.1.1 any Service Recipient defaults in the performance or observance of any material term, condition or agreement contained in this Agreement in a manner that results in material harm to the Manager and such default continues for a period of 30 days after written notice thereof specifying such default and requesting that the same be remedied in such 30-day period; or
 - 10.3.1.2 any Service Recipient makes a general assignment for the benefit of its creditors, institutes proceedings to be adjudicated voluntarily bankrupt, consents to the filing of a petition of bankruptcy against it, is adjudicated by a court of competent jurisdiction as being bankrupt or insolvent, seeks reorganization under any bankruptcy law or consents to the filing of a petition seeking such reorganization or has a decree entered against it by a court of competent jurisdiction appointing a receiver liquidator, trustee or assignee in bankruptcy or in insolvency.

10.4 Survival Upon Termination

If this Agreement is terminated pursuant to this Article 10 or Article 12, such termination will be without any further liability or obligation of any Party, except as provided in Section 1.3, Section 6.4, Section 6.5, Article 9, this Section 10.4, Section 10.6, Article 11, Section 12.3, Section 12.4, Section 12.5, Section 12.6, Section 12.7, Section 12.8, Section 12.9 and Section 12.10.

10.5 Action Upon Termination

- 10.5.1 From and after the effective date of the termination of this Agreement, the Manager shall not be entitled to receive the Annual Fee for further Services under this Agreement, but will be paid all compensation accruing to and including the date of termination (including such day).
- 10.5.2 Upon any termination of this Agreement, the Manager shall promptly:
 - 10.5.2.1 after deducting any accrued compensation and reimbursements to which it is then entitled, pay to the Service Recipients all money collected and held for the account of the Service Recipients pursuant to this Agreement;
 - 10.5.2.2 deliver to the Service Recipients' Governing Bodies a full accounting, including a statement showing all payments collected by it and a statement of all money held by it, covering the period following the date of the last accounting furnished to the Governing Bodies with respect to the Service Recipients; and
 - 10.5.2.3 deliver to the Service Recipients' Governing Bodies all property and documents of the Service Recipients then in the custody of the Manager Group.

10.6 Release of Money or other Property Upon Written Request

The Manager hereby agrees that any money or other property of the Service Recipients or their Subsidiaries held by the Manager Group under this Agreement shall be held by the relevant member of the Manager Group as custodian for such Person, and the relevant member of the Manager Group's records shall be appropriately marked clearly to reflect the ownership of such money or other property by such Person. Upon the receipt by the relevant member of the Manager Group of a written request signed by a duly authorized representative of a Service Recipient requesting the relevant member of the Manager Group to release to the Service Recipient any money or other property then held by the relevant member of the Manager Group for the account of such Service Recipient under this Agreement, the relevant member of the Manager Group shall release such money or other property to the Service Recipient promptly, but in no event later than 7 days following such request. The relevant member of the Manager Group shall not be liable to any Service Recipient, a Service Recipient's Governing Body or any other Person for any acts performed or omissions to act by a Service Recipient in connection with the money or other property released to the Service Recipient in accordance with the second sentence of this Section 10.6. Each Service Recipient shall indemnify and hold harmless the relevant member of the Manager Group, any of its Affiliates (other than any member of the YieldCo Group) and any directors, officers, agents, members, partners, shareholders and employees and other representatives of each of the foregoing from and against any and all Liabilities which arise in connection with the relevant member of the Manager Group's release of such money or other property to such Service Recipient in accordance with the terms of this Section 10.6. Indemnification pursuant to this provision shall be in addition to any right of such Persons to indemnification under Section 10.1. For the avoidance of doubt, the provisions of this Section 10.6 shall survive termination of this Agreement. The Service Recipients hereby constitute the Manager as trustee for each Person entitled to indemnification pursuant to this Section 10.6 of the covenants of the Service Recipients under this Section 10.6 with respect to such Persons and the Manager hereby accepts such trust and agrees to hold and enforce such covenants on behalf of such Persons.

ARTICLE 11 ARBITRATION

11.1 Dispute

Any dispute or disagreement of any kind or nature between the Parties arising out of or in connection with this Agreement (a "**Dispute**") shall be resolved in accordance with this Article 11.

11.2 Arbitration

11.2.1 Any Dispute shall be submitted to arbitration (the "Arbitration") by three (3) Arbitrators pursuant to the procedure set forth in this Section 11.2 and pursuant to the then current Commercial Arbitration Rules (the "Rules") of the American Arbitration Association ("AAA"). If the provisions of this Section 11.2 are inconsistent with the provisions of the Rules and to the extent of such inconsistency, the provisions of this Section 11.2 shall prevail in any Arbitration.

- 11.2.2 Any Party may make a demand for Arbitration by sending a notice in writing to any other Party, setting forth the nature of the Dispute, the amount involved and the name of one arbitrator appointed by such Party. The demand for Arbitration shall be made no later than thirty (30) days after the event giving rise to the Dispute.
- 11.2.3 Within thirty (30) days after any demand for Arbitration under Section 11.2.2, the other Party shall send a responding statement, which shall contain the name of one arbitrator appointed by the responding Party.
- 11.2.4 Within thirty (30) days of the appointment of the second arbitrator, the two party-appointed arbitrators shall appoint the third arbitrator, who shall act as the chair of the arbitration panel. The third arbitrator shall be appointed from the AAA National Roster (collectively with the two party-appointed arbitrators, the "Arbitrators").
- 11.2.5 In connection with any Arbitration, the Arbitrators shall allow reasonable requests for (i) the production of documents relevant to the dispute and (ii) taking of depositions.
- 11.2.6 The seat of the arbitration will be the State of Delaware and the language of the arbitration will be English. The Arbitration hearings shall be held in a location in the State of Delaware specified in the demand for Arbitration and shall commence no later than thirty (30) days after the determination of the Arbitrator under Section 11.2.4.
- 11.2.7 The decision of the Arbitrators shall be made not later than sixty (60) days after its appointment. The decision of the Arbitrators shall be final without appeal and binding on the Parties, and may be enforced in any court of competent jurisdiction.
- 11.2.8 Each Party involved in the Dispute shall bear the costs and expenses of all lawyers, consultants, advisors, witnesses and employees retained by it in any Arbitration. The expenses of the Arbitrators shall be paid equally by the Parties unless the Arbitrators otherwise provides in its award.
- 11.2.9 Notwithstanding any conflicting choice of law provisions in this Agreement or any applicable principles of conflicts of law, the arbitration provisions set forth herein, and any Arbitration conducted hereunder, shall be governed exclusively by the Federal Arbitration Act, 9 U.S.C. § 1, et seq.
- 11.2.10 Judgment on the award rendered by the Arbitrators may be entered in any court having jurisdiction thereof.

11.3 Continued Performance

During the conduct of Dispute resolution procedures pursuant to this Article 11, the Parties shall continue to perform their respective obligations under this Agreement and neither Party shall exercise any other remedies to resolve a Dispute.

11.4 Urgent Relief

Nothing in this Article 11 will prejudice the right of a Party to seek urgent injunctive or declaratory relief from a court pursuant to Section 12.8.2.

ARTICLE 12 GENERAL PROVISIONS

12.1 Amendment, Waiver

12.1.1 CWEN is entitled to amend the scope of the Services, including by reducing the number of Service Recipients or the nature or description of the Services or otherwise, by providing 90 days' prior written notice to the Manager; provided, however, that CWEN may not increase the scope of the Services without the Manager's prior written consent (not to be unreasonably withheld, conditioned or delayed); provided, further, however, that prior to such modification, CWEN and the Manager shall agree in writing to any modification of the Annual Fee resulting from such change in scope. Subject to Section 10.2.3, in the event that CWEN and the Manager are unable to agree on a modified Annual Fee, CWEN may terminate this Agreement after the end of such 90-day period by providing 30 days' prior written notice to the Manager. Notwithstanding the notice period set forth in this Section 12.1.1, in the event of an assignment pursuant to Section 12.2.1(ii) below, CWEN may amend the scope of Services as set forth in this Section 12.1.1 by providing 30 days' prior written notice to the Manager.

12.1.2 Except as expressly provided in this Agreement, no amendment or waiver of this Agreement, except pursuant to the first sentence of Section 12.1.1 above, will be binding unless the prior approval of a majority of the members of the Conflicts Committee is obtained and the amendment or waiver is executed in writing by the Party to be bound thereby. No waiver of any provision of this Agreement will constitute a waiver of any other provision nor will any waiver of any provision of this Agreement constitute a continuing waiver unless otherwise expressly provided. A Party's failure or delay in exercising any right under this Agreement will not operate as a waiver of that right. A single or partial exercise of any right will not preclude a Party from any other or further exercise of that right or the exercise of any other right.

12.2 Assignment

12.2.1 This Agreement shall not be assigned by the Manager without the prior written consent of CWEN, except (i) pursuant to Section 2.3, (ii) in the case of assignment to a Person that is the Manager's successor by merger, consolidation or purchase of assets, in which case the successor shall be bound under this Agreement and by the terms of the assignment in the same manner as the Manager is bound under this Agreement or (iii) to an Affiliate of the Manager or a Person that is, in the reasonable and good faith determination of the Conflicts Committee, an experienced and reputable manager, in which case the Affiliate or assignee shall be bound under this Agreement and by the terms of the assignment in the same manner as the Manager is bound under this Agreement. In addition, *provided*, that the Manager provides prior written notice to the

Service Recipients for informational purposes only, nothing contained in this Agreement shall preclude any pledge, hypothecation or other transfer or assignment of the Manager' rights under this Agreement, including any amounts payable to the Manager under this Agreement, to a *bona fide* lender as security.

12.2.2 This Agreement shall not be assigned by any of the Service Recipients without the prior written consent of the Manager, except in the case of assignment by any such Service Recipient to a Person that is its successor by merger, consolidation or purchase of assets, in which case the successor shall be bound under this Agreement and by the terms of the assignment in the same manner as such Service Recipient is bound under this Agreement.

12.2.3 Any purported assignment of this Agreement in violation of this Article 12 shall be null and void.

12.3 Failure to Pay When Due

Any amount payable by any Service Recipient to any member of the Manager Group hereunder which is not remitted when so due will remain due (whether on demand or otherwise) and interest will accrue on such overdue amounts (both before and after judgment) at a rate per annum equal to the Interest Rate.

12.4 Invalidity of Provisions

Each of the provisions contained in this Agreement is distinct and severable and a declaration of invalidity or unenforceability of any such provision or part thereof by a court of competent jurisdiction will not affect the validity or enforceability of any other provision hereof. To the extent permitted by applicable law, the Parties waive any provision of law which renders any provision of this Agreement invalid or unenforceable in any respect. The Parties will engage in good faith negotiations to replace any provision which is declared invalid or unenforceable with a valid and enforceable provision, the economic effect of which comes as close as possible to that of the invalid or unenforceable provision which it replaces.

12.5 Entire Agreement

This Agreement constitutes the entire agreement between the Parties pertaining to the subject matter of this Agreement. There are no warranties, conditions, or representations (including any that may be implied by statute) and there are no agreements in connection with such subject matter except as specifically set forth or referred to in this Agreement. No reliance is placed on any warranty, representation, opinion, advice or assertion of fact made either prior to, contemporaneous with, or after entering into this Agreement, by any Party or its directors, officers, employees or agents, to any other Party or its directors, officers, employees or agents, except to the extent that the same has been reduced to writing and included as a term of this Agreement, and none of the Parties has been induced to enter into this Agreement by reason of any such warranty, representation, opinion, advice or assertion of fact. Accordingly, there will be no liability, either in tort or in contract, assessed in relation to any such warranty, representation, opinion, advice or assertion of fact, except to the extent contemplated above.

For the avoidance of doubt, nothing in this Agreement should be construed or interpreted as an amendment, modification or termination of, or conflict with, any of the Operating and Administrative Agreements. Each such agreement, and all its terms, including payments to be made thereunder, shall survive the entry into this Agreement and shall terminate in accordance with its terms.

12.6 Mutual Waiver of Jury Trial

AS A SPECIFICALLY BARGAINED FOR INDUCEMENT FOR EACH OF THE PARTIES TO ENTER INTO THIS AGREEMENT (AFTER HAVING THE OPPORTUNITY TO CONSULT WITH COUNSEL), EACH PARTY EXPRESSLY WAIVES THE RIGHT TO TRIAL BY JURY IN ANY LAWSUIT OR PROCEEDING RELATING TO OR ARISING IN ANY WAY FROM THIS AGREEMENT OR THE MATTERS CONTEMPLATED HEREBY.

12.7 Consent to Jurisdiction

EACH OF THE PARTIES IRREVOCABLY SUBMITS TO THE NON-EXCLUSIVE JURISDICTION OF THE DELAWARE COURT OF CHANCERY OR, TO THE EXTENT SUCH COURT DECLINES TO ACCEPT JURISDICTION OVER A PARTICULAR MATTER, ANY FEDERAL COURT OF THE UNITED STATES OF AMERICA LOCATED IN THE STATE OF DELAWARE, FOR THE PURPOSES OF ANY SUIT, ACTION OR OTHER PROCEEDING TO ENFORCE THE ARBITRATION PROVISION IN ARTICLE 11 OR TO SPECIFICALLY ENFORCE THE TERMS OF THIS AGREEMENT PURSUANT TO SECTION 12.8.2. THE DECISION IN ANY ARBITRATION SHALL BE FINAL AND BINDING AND MAY BE ENTERED IN ANY COURT HAVING JURISDICTION THEREOF. IF ANY PARTY FAILS TO APPEAR AT ANY PROPERLY NOTICED ARBITRATION PROCEEDING, AN AWARD MAY BE ENTERED AGAINST THAT PARTY IN A COURT HAVING JURISDICTION THEREOF.

12.8 Governing Law

12.8.1 The internal law of the State of Delaware will govern and be used to construe this Agreement without giving effect to applicable principles of conflicts of law to the extent that the application of the laws of another jurisdiction would be required thereby.

12.8.2 The Parties agree that irreparable damage would occur in the event that any of the provisions of this Agreement and the transactions contemplated hereby were not performed in accordance with their specific terms or were otherwise breached. It is accordingly agreed that the Parties shall be entitled to an injunction or injunctions to prevent breaches of this Agreement and the transactions contemplated hereby and to enforce specifically the terms and provisions of this Agreement and the transactions contemplated hereby in the courts of Delaware, this being in addition to any other remedy to which such Party is entitled at law or in equity.

12.9 Enurement

This Agreement will enure to the benefit of and be binding upon the Parties and their respective successors and permitted assigns.

12.10 Notices

Any notice, demand or other communication to be given under or by reason of the provisions of this Agreement shall be in writing and shall be deemed to have been given (i) when delivered personally to the recipient, (ii) when sent by confirmed electronic mail or facsimile if sent during normal business hours of the recipient; but if not, then on the next Business Day, (iii) one Business Day after it is sent to the recipient by reputable overnight courier service (charges prepaid) or (iv) three Business Days after it is mailed to the recipient by first class mail, return receipt requested. Such notices, demands and other communications shall be sent to the addresses specified below, or at such address or to the attention of such other Person as the recipient party has specified by prior written notice to the sending party. Any Party may change such Party's address for receipt of notice by giving prior written notice of the change to the sending Party as provided herein. Notices and other communications will be addressed as follows:

If to the Service Recipients:

Clearway Energy, Inc.
300 Carnegie Center, Suite 300
Princeton, NJ 08540
Attn: Christopher Sotos, President and CEO
Email: christopher.sotos@clearwayenergy.com
ogc@clearwayenergy.com

If to the Manager:

Clearway Energy Group LLC 100 California Street Fourth Floor San Francisco, CA 94111 Attn: Alicia Stevenson Email: Alicia.stevenson@clearwayenergy.com

With a copy (which shall not constitute notice) to:

Clearway Energy Group LLC 5780 Fleet Street Suite 130 Carlsbad, CA 92008 Attn: General Counsel

Email: legalnotices@clearwayenergy.com

12.11 Further Assurances

Each of the Parties will promptly do, make, execute or deliver, or cause to be done, made, executed or delivered, all such further acts, documents and things as the other Party may reasonably require from time to time for the purpose of giving effect to this Agreement and will

use reasonable efforts and take all such steps as may be reasonably within its power to implement to their full extent the provisions of this Agreement.

12.12 Counterparts

This Agreement may be signed in counterparts and each of such counterparts will constitute an original document and such counterparts, taken together, will constitute one and the same instrument.

(Signature pages follow)

IN WITNESS WHEREOF, the Parties have executed this Agreement as of the date first above written.

CLEARWAY ENERGY, INC.

Name: Christopher Sotos Title: President & CEO

CLEARWAY ENERGY LLC

Name: Christopher Sotos

Title: President & CEO

CLEARWAY ENERGY OPERATING

LLC

Name: Christopher Sotos

Title: President & CEO

CLEARWAY ENERGY GROUP LLC, as Manager

Name: Craig Cornelius

Title: Chief Executive Officer

APPENDIX A

- Accounts Payable, expense processing and management, and other Accounting services not otherwise provided through Project Administration Agreements;
- Commercial Operations including REC management/administration and merchant position optimization;
- Environmental, Health and Safety services, including preparation of annual ESG reporting;
- External Affairs and internal communications, including government, regulatory and communications and internal communications for corporate wide awareness (intranet, newsletters, monthly meetings);
- Human Resources services, including compensation, benefits, recruitment, DEI, training, payroll, and talent management and reporting to the CWEN compensation committee;
- Insurance and Risk including credit analysis, policy renewals and claims administration, including administration of requirements under CEG/CWEN Energy Risk Management Policy;
- Compliance support inclusive of NERC, FERC, and PUCT / ERCOT;
- Indirect tax support including sales & use tax and property tax;
- Vendor Management and corporate procurement support;
- Administration support including facilities management and corporate policy administration;
- Regulatory support including NERC, FERC, PUCT / ERCOT reporting and support;
- M&A diligence and integration support;
- IT infrastructure, corporate and finance applications, cyber security, and collaboration platforms and associated labor not covered in the plant Operations and Maintenance Agreements.



	T 4 10 1
Entity Name	Jurisdiction
2011 Finance Holdco LLC	Delaware
AC Solar Holdings LLC	Delaware
Adams Community Solar Garden I LLC	Colorado
Adams Community Solar Garden II LLC	Colorado
Adams Community Solar Garden III LLC	Colorado
Adams Community Solar Gardens LLC	Colorado
Agua Caliente Borrower 1 LLC	Delaware
Agua Caliente Borrower 2 LLC	Delaware
Agua Caliente Solar Holdings LLC	Delaware
Agua Caliente Solar, LLC	Delaware
Alta Interconnection Management II, LLC	Delaware
Alta Interconnection Management III, LLC	Delaware
Alta Interconnection Management, LLC	Delaware
Alta Realty Holdings, LLC	Delaware
Alta Realty Investments, LLC	Delaware
Alta Vista LLC	Delaware
Alta Wind 1-5 Holding Company, LLC	Delaware
Alta Wind Asset Management Holdings, LLC	Delaware
Alta Wind Asset Management, LLC	Delaware
Alta Wind Company, LLC	Delaware
Alta Wind Holdings, LLC	Delaware
Alta Wind I Holding Company, LLC	Delaware
Alta Wind I, LLC	Delaware
Alta Wind II Holding Company, LLC	Delaware
Alta Wind II, LLC	Delaware
Alta Wind III Holding Company, LLC	Delaware
Alta Wind III, LLC	Delaware
Alta Wind IV Holding Company, LLC	Delaware
Alta Wind IV, LLC	Delaware
Alta Wind V Holding Company, LLC	Delaware
Alta Wind V, LLC	Delaware
Alta Wind X Holding Company, LLC	Delaware
Alta Wind X, LLC	Delaware
Alta Wind XI Holding Company, LLC	Delaware
Alta Wind XI, LLC	Delaware
Alta Wind X-XI TE Holdco LLC	Delaware
Apple I LLC	Delaware
Arapahoe Community Solar Garden I LLC	Colorado
Avenal Park LLC	Delaware
Avenal Solar Holdings LLC	Delaware
Bashaw Solar 1, LLC	Delaware
Big Lake Holdco LLC	Delaware
C	

Entity Name	Jurisdiction
Black Cat Road Solar, LLC	Delaware
Black Rock Class B Holdco LLC	Delaware
Black Rock TE Holdco LLC	Delaware
Black Rock Wind Force, LLC	Delaware
Black Rock Wind Holding LLC	Delaware
Black Start Battery Holdings LLC	Delaware
Black Start Battery LLC	Delaware
Bluestone Solar, LLC	Delaware
BMP Wind LLC	Delaware
Broken Bow Wind, LLC	Delaware
Brook Street Solar 1, LLC	Delaware
Buckthorn Holdings, LLC	Delaware
Buckthorn Renewables, LLC	Delaware
Buckthorn Solar Portfolio, LLC	Delaware
Buckthorn Westex, LLC	Delaware
Buffalo Bear, LLC	Oklahoma
Bullock Road Solar 1, LLC	Delaware
BWC Swan Pond River, LLC	Delaware
Capistrano Portfolio Holdco LLC	Delaware
Capistrano Portfolio Holdings LLC	Delaware
Carlsbad Energy Center LLC	Delaware
Carlsbad Energy Holdings LLC	Delaware
Carlsbad Holdco II, LLC	Delaware
Carlsbad Holdco, LLC	Delaware
CBAD Holdings II, LLC	Delaware
CBAD Holdings, LLC	Delaware
Cedro Hill Wind LLC	Delaware
Center St Solar 1, LLC	Delaware
Chestnut Class B LLC	Delaware
Chestnut Fund Sub LLC	Delaware
Chisago Holdco LLC	Delaware
Clara City Solar LLC	Delaware
Clearway & EFS Distributed Solar LLC	Delaware
Clearway AC Solar Holdings LLC	Delaware
Clearway Chestnut Fund LLC	Delaware
Clearway DG Lakeland LLC	Delaware
Clearway Energy LLC	Delaware
Clearway Energy Operating LLC	Delaware
Clearway Solar Star LLC	Delaware
Clearway Walnut Creek II LLC	Delaware
Clearway West Holdings LLC	Delaware
CMR Solar, LLC	Delaware

Entity Name	Jurisdiction
Colorado Shared Solar I LLC	Delaware
Colorado Springs Solar Garden LLC	Colorado
Continental Energy, LLC	Arizona
Crofton Bluffs Wind, LLC	Delaware
CVSR Holdco LLC	Delaware
CVSR Holdings LLC	Delaware
CWEN Pinnacle Repowering Holdco LLC	Delaware
CWEN Primacie Repowering Holdings LLC	Delaware
CWSP Rattlesnake Holding LLC	Delaware
Daggett Solar Holdco LLC	Delaware
Daggett Solar Investment LLC	Delaware
Denver Community Solar Garden I LLC	Colorado
Denver Community Solar Garden II LLC	Colorado
Desert Sunlight 250, LLC	
Desert Sunlight 300, LLC	Delaware Delaware
Desert Sunlight Holdings LLC	Delaware
Desert Sunlight Investment Holdings, LLC	Delaware
DG Berkeley Rec LLC DG Berkeley Village LLC	Delaware
	Delaware
DG Central East LLC	Delaware
DG Central West LLC	Delaware
DG Contra Costa Operations LLC	Delaware
DG Contra Costa Waste LLC	Delaware
DG Crystal Spring LLC	Delaware
DG Dighton LLC	Delaware
DG Foxborough Elm LLC	Delaware
DG Foxborough Landfill LLC	Delaware
DG Grantland LLC	Delaware
DG Haverhill LLC	Delaware
DG Imperial Admin LLC	Delaware
DG Imperial Building LLC	Delaware
DG Lathrop Louise LLC	Delaware
DG Lincoln Middle LLC	Delaware
DG Marathon LLC	Delaware
DG Rosedale Elementary LLC	Delaware
DG Rosedale Middle LLC	Delaware
DG San Joaquin LLC	Delaware
DG SREC HoldCo LLC	Delaware
DG SREC Holdings 1 LLC	Delaware
DG Tufts Knoll LLC	Delaware
DG Tufts Science LLC	Delaware
DG Washington Middle LLC	Delaware

Entity Name	Jurisdiction
DG Webster LLC	Delaware
DG-CS Holdeo LLC	Delaware
DG-CS Holdings LLC	Delaware
DG-CS Master Borrower LLC	Delaware
DGPV 1 LLC	Delaware
DGPV 2 LLC	Delaware
DGPV 3 LLC	Delaware
DGPV 4 LLC	Delaware
DGPV Fund 1 LLC	Delaware
DGPV Fund 2 HoldCo A LLC	Delaware
DGPV Fund 2 HoldCo B LLC	Delaware
DGPV Fund 2 LLC	Delaware
DGPV Fund 4 LLC	Delaware
DGPV Fund 4 Sub LLC	Delaware
DGPV Holding LLC	Delaware
Dodge Holdco LLC	Delaware
Eastman Street Solar 1, LLC	Delaware
El Mirage Energy, LLC	Arizona
El Segundo Energy Center LLC	Delaware
Elbow Creek Repowering Tax Equity Holdco LLC	Delaware
Elbow Creek Wind Project LLC	Texas
Elkhorn Holdings LLC	Delaware
Elkhorn Ridge Wind, LLC	Delaware
Energy Center Honolulu HoldCo LLC	Delaware
Energy Center Honolulu Holdings LLC	Delaware
Energy Center Honolulu LLC	Delaware
Enterprise Solar, LLC	Delaware
Escalante Solar I, LLC	Delaware
Escalante Solar II, LLC	Delaware
Escalante Solar III, LLC	Delaware
ETCAP NES CS MN 02 LLC	Delaware
ETCAP NES CS MN 06 LLC	Delaware
Farmington Holdco LLC	Delaware
Federal Road Solar 1, LLC	Delaware
Forest Lake Holdco LLC	Delaware
Forward WindPower LLC	Delaware
Four Brothers Holdings, LLC	Delaware
Four Brothers Solar, LLC	Delaware
Frontenac Holdco LLC	Delaware
FUSD Energy, LLC	Arizona
GCE Holding LLC	Connecticut
GenConn Devon LLC	Connecticut

GenCom Energy LLC		
GenCom Middletown LLC	Entity Name	
Goad Wind LLC Golden Fields Solar III, LLC Golden Fields Solar III, LLC Golden Fields Solar III, LLC Grabinski Solar, LLC Grabinski Solar, LLC Grabinski Solar, LLC Granite Mountain Holdings, LLC Granite Mountain Holdings, LLC Granite Mountain Renewables, LLC Granite Mountain Solar West, LLC Delaware High Plains Ranch II, LLC Delaware High Plains Ranch III, LLC High Plains Ranch III, LLC Delaware High Solar Holdings, LLC Delaware	•••	
Golden Fields Solar III, ILC Delaware Grantic Mountain Holdings, LLC Grantic Mountain Renewables, LLC Grantic Mountain Renewables, LLC Grantic Mountain Solar Fast, ILC Delaware High Plains Ranch II, LLC Delaware High Plains Ranch II, LLC Delaware High Solar Holdings, LLC Delaware High Solar Holdings, LLC Delaware Delawa		
Golden Pama Fund LLC Grabinski Solar, LLC Grabinski Solar, LLC Grabinski Solar, LLC Granite Mountain Holdings, LLC Granite Mountain Holdings, LLC Granite Mountain Renewables, LLC Granite Mountain Solar West, LLC Granite Mountain Solar West, LLC Granite Mountain Solar West, LLC High Plains Ranch II, LLC High Solar Holdings, LLC Galifornia Heby 14 Holdeo LLC Delaware His Solar Holdings, LLC Delaware Lino Springs Holdings, LLC Delaware Inon Springs Renewables, LLC Delaware Inon Springs Solar, LLC Delaware Delaware Langford Tas Equity Partnership LLC Langford Mobing Hucc Langford Holdings LLC Delaware Langford Michael LLC Delaware Langford Michae		
Grabinski Solar, LLC Granite Mountain Holdings, LLC Granite Mountain Renewables, LLC Granite Mountain Renewables, LLC Granite Mountain Solar Bast, LLC Granite Mountain Solar Bast, LLC Granite Mountain Solar Bast, LLC Delaware High Plains Ranch II, LLC High Plains Ranch II, LLC HLE Solar Holdings, LLC HC HLE Solar Holdings, LLC Delaware HSD Solar Holdings, LLC Delaware Hwy 14 Holdeo LLC Ton Springs Holdings, LLC Ton Springs Bollings, LLC Ton Springs Bollings, LLC Ton Springs Solar, LLC Delaware Ton Springs Benewables, LLC Ton Springs Benewables, LLC Ton Springs Benewables, LLC Ton Springs Benewables, LLC Ton Springs Solar, LLC Delaware Ton Springs Holdings, LLC Ton Springs Solar, LLC Delaware Ton Springs Holdings, LLC Ton Springs Solar, LLC Delaware Langford Tolding LLC Delaware Langford Tolding LLC Delaware Langford Holding LLC Delaware Langford Holding LLC Delaware Langford Individes Toldings Toldi	· · · · · · · · · · · · · · · · · · ·	1
Granite Mountain Holdings, LLC Granite Mountain Solar East, LLC High Plains Ranch II, LLC High Solar Holdings, LLC Delaware High Yal Holdeo LLC Hon Springs Holdings, LLC Hon Springs Holdings, LLC Hon Springs Holdings, LLC Hon Springs Renewables, LLC Hon Springs Holdings, LLC Delaware Langford Class B Holdeo LLC Langford Holding LLC Langford Wind Power, LLC Delaware Langford Wind Power, LLC Longhouse Renewable Holdings Sub LLC Delaware Lighthouse Renewable Holdings Sub LLC Delaware Londberg Field Solar 1, LLC Delaware Londberg Field Solar 1		
Granite Mountain Renewables, LLC Granite Mountain Solar East, LLC Granite Mountain Solar East, LLC Delaware High Plains Ranch II, LLC High Plains Ranch II, LLC High Plains Ranch II, LLC HE Solar Holdings, LLC California HE Solar Holdings, LLC HOS Solar Holdings, LLC How 14 Holdeo LLC Iron Springs Holdings, LLC Delaware Iron Springs Holdings, LLC Delaware Iron Springs Renewables, LLC Delaware Iron Springs Renewables, LLC Delaware Iron Springs Bolar, LLC Delaware Delaware Delaware Delaware Delaware Delaware Langford Tolding LLC Langford Holding LLC Delaware Langford Holding LLC Delaware Langford Wind Power, LLC Langford Wind Power, LLC Langford Wind Power, LLC Langford Wind Power, LLC Delaware Delaware Delaware Langford LLC Delaware Langford LLC Delaware Lighthouse Renewable Holdeo LLC Lighthouse Renewable Holdeo LLC Lighthouse Renewable Holdeo LLC Lighthouse Renewable Holdeo LLC Lighthouse Renewable Holdings LLC Delaware Lighthouse Renewable Holdings LLC Delaware Lighthouse Renewable Holdings LLC Delaware Delaware Lighthouse Renewable Holdings LLC Delaware Lighthouse Renewable Holdings LLC Delaware Lighthouse Renewable Holdings LLC Delaware Marsh Landing Holdeo LLC Delaware Marsh Landing Holden LLC Marsh Landing Holden LLC Marsh Landing Holden LLC Delaware Marsh Landing Holden LLC Delaware Mesquite Sky Tle Holdeo LLC Delaware Mesquite Sky Tle Holdeo LLC Delaware Mesquite Sky Tle Holdeo LLC Delaware		
Granite Mountain Solar East, LLC Granite Mountain Solar East, LLC Granite Mountain Solar West, LLC High Plains Ranch II, LLC Delaware HILE Solar Holdings, LLC HILE Solar Holdings, LLC HOWARD HOLD HOLD HOLD HOLD HOLD HOLD HOLD HOL		
Granite Mountain Solar West, LLC ligh Plains Ranch II, LLC HLE Solar Holdings, LLC HSD Solar Holdings, LLC HSD Solar Holdings, LLC HSD Solar Holdings, LLC HSD Holdings, LLC HSD Holdings, LLC HSD Holdings, LLC Delaware Iron Springs Renewables, LLC Iron Springs Renewables, LLC Iron Springs Solar, LLC Langford Glass Holding LLC Langford Holding LLC Langford Holding LLC Langford Holding LLC Langford Wilding LLC Lender Right LLC Lender Right LLC Lender Right LLC Lender LLC Lender LLC Lighthouse Renewable Holding LLC Lighthouse Renewable Holding LLC Lighthouse Renewable Holding Sub LLC Londberg Field Solar 1, LLC Delaware Lindberg Field Solar 2, LLC Delaware Lindberg Field Solar 2, LLC Delaware Londberg Field Solar 2, LLC Delaware Londberg Field Solar 2, LLC Delaware Marsh Landing Holding LLC Marsh Landing Holding LLC Marsh Landing Holding LLC Delaware Delawa		1
High Plains Ranch II, LLC HLE Solar Holdings, LLC Delaware HSD Solar Holdings, LLC Horn Springs Holdings, LLC Iron Springs Holdings, LLC Iron Springs Holdings, LLC Iron Springs Renewables, LLC Iron Springs Renewables, LLC Iron Springs Renewables, LLC Iron Springs Renewables, LLC Iron Springs Solar, LLC Delaware Iron Springs Solar, LLC Langford Class B Holdeo LLC Langford Holding LLC Langford Tax Equity Partnership LLC Delaware Langford Tax Equity Partnership LLC Langford Wind Power, LLC Langford Wind Power, LLC Langford Wind LLC Lengper II Solar LLC Lighthouse Renewable Class A LLC Lighthouse Renewable Holdeo 2 LLC Lighthouse Renewable Holdeo LLC Lighthouse Renewable Holding Sub LLC Longhorn Energy, LLC Delaware Lindberg Field Solar 1, LLC Delaware Lindberg Field Solar 2, LLC Delaware Longhorn Energy, LLC Delaware Longhorn Energy, LLC Delaware Marsh Landing Holdeo LLC Delaware Marsh Landing Holdeo LLC North Carolina Mesquite Sky Class B Holdeo LLC Delaware Mesquite Sky TE Holdeo LLC Delaware Delaware	,	Delaware
HEE Solar Holdings, LLC HSD Solar Holdings, LLC California Hwy 14 Holde o LC Iron Springs Holdings, LLC Iron Springs Holdings, LLC Iron Springs Renewables, LLC Iron Springs Renewables, LLC Iron Springs Solar, LLC Delaware Langford Class B Holdeo LLC Langford Holding LLC Langford Holding LLC Langford Wind Power, LLC Langford Wind Power, LLC Langford Wind Power, LLC Langford Solar, LLC Lande Ridge Wind, LLC Lenape II Solar LLC Lenape II Solar LLC Lenape II Solar LLC Lighthouse Renewable Holdeo LLC Lighthouse Renewable Holdeo LLC Lighthouse Renewable Holdings LLC Lindberg Field Solar 1, LLC Lindberg Field Solar 2, LLC Londsoure Lindberg Field Solar 2, LLC Longborn Energy, LLC Delaware Lookout WindPower LLC Mapel Lookout WindPower LLC Mapleton Solar LLC Delaware Lookout WindPower LLC Marsh Landing Holdeo LLC Delaware Marsh Landing Holdeo LLC Mesquite Sky Class B Holdeo LLC Mesquite Sky TE Holdeo LLC Delaware Mesquite Sky TE Holdeo LLC Mesquite Sky TE Holdeo LLC Mesquite Sky He Holding LLC Delaware Delaware Mesquite Sky TE Holdeo LLC Delaware Mesquite Sky TE Holdeo LLC Delaware Delaware	Granite Mountain Solar West, LLC	Delaware
HSD Solar Holdings, LLC Hwy 14 Holdoc LLC Iron Springs Holdings, LLC Iron Springs Renewables, LLC Iron Springs Renewables, LLC Iron Springs Solar, LLC Delaware Iron Springs Solar, LLC Delaware Iron Springs Solar, LLC Inangford Bar Holdoc LLC Langford Holding LLC Langford Tax Equity Partnership LLC Inangford Tax Equity Partnership LLC Inangford Wind Power, LLC Index Bar Index Ba	e ,	Delaware
Hwy 14 Holdeo LLC Iron Springs Holdings, LLC Iron Springs Holdings, LLC Iron Springs Renewables, LLC Iron Springs Renewables, LLC Iron Springs Solar, LLC Langford Class B Holdoo LLC Langford Class B Holdeo LLC Langford Holding LLC Inangford Tax Equity Partnership LLC Inangford Wind Power, LLC Langford Wind Power, LLC Langhord Wind Power, LLC Lenape II Solar LLC Delaware Lenape II Solar LLC Delaware Lighthouse Renewable Holdeo 2 LLC Lighthouse Renewable Holdeo 2 LLC Lighthouse Renewable Holdings Sub LLC Lighthouse Renewable Holdings Sub LLC Delaware Lighthouse Renewable Holdings LLC Delaware Lighthouse Renewable Holdings LLC Delaware Lighthouse Renewable Holdings LLC Delaware Lindberg Field Solar 1, LLC Delaware Lindberg Field Solar 2, LLC Delaware Longhorn Energy, LLC Delaware Longhorn Energy, LLC Delaware Marsh Landing Holdeo LLC Delaware Marsh Landing Holdeo LLC Delaware Marsh Landing Holdeo LLC Morth Carolina Mesquite Sky Holdings LLC Delaware Mesquite Sky Holding LLC Delaware Mesquite Sky Helding LLC Delaware		Delaware
Iron Springs Holdings, LLC Iron Springs Renewables, LLC Iron Springs Renewables, LLC Langford Class B Holdco LLC Langford Holding LLC Langford Holding LLC Langford Wind Power, LLC Langford Ridge Wind, LLC Larde Delaware Lighthouse Renewable Holdco 2 LLC Lighthouse Renewable Holdco 2 LLC Lighthouse Renewable Holdco LLC Lighthouse Renewable Holding Sub LLC Delaware Lindberg Field Solar 2, LLC Delaware Lindberg Field Solar 3, LLC Delaware Marsh Landing Holding LLC Marsh Landing Holding LLC North Carolina Marsh Landing Holding LLC North Carolina Mesquite Sky TE Holdco LLC Delaware Mesquite Sky TE Holdco LLC Delaware Mesquite Sky TE Holdco LLC Delaware Mesquite Sky TE Holdco LLC	HSD Solar Holdings, LLC	California
Iron Springs Renewables, LLC Iron Springs Solar, LLC Langford Class B Holdeo LLC Langford Class B Holdeo LLC Langford Tax Equity Partnership LLC Langford Tax Equity Partnership LLC Langford Wind Power, LLC Lenape II Solar LLC Lenape II Solar LLC Lenape II Solar LLC Lighthouse Renewable Class A LLC Lighthouse Renewable Class A LLC Lighthouse Renewable Holdeo 2 LLC Lighthouse Renewable Holding Sub LLC Lighthouse Renewable Holding Sub LLC Lighthouse Renewable Holding Sub LLC Lindberg Field Solar 1, LLC Lindberg Field Solar 2, LLC Longform Energy, LLC Longform Energy, LLC Longform Energy, LLC Longform Energy, LLC Marsh Landing Holdeo LLC Marsh Landing Holdings LLC Mesquite Sky Class B Holdeo LLC Mesquite Sky TE Holdeo LLC Delaware Mesquite Sky TE Holdeo LLC Mesquite Sky TE Holdeo LLC Delaware Mesquite Sky TE Holdeo LLC Mesquite Sky TE Holdeo LLC Delaware Mesquite Sky TE Holdeo LLC Delaware		Delaware
Iron Springs Solar, LLC Langford Class B Holdco LLC Langford Holding LLC Langford Holding LLC Langford Wind Power, LLC Langford Wind Power, LLC Lanikhana Solar, LLC Lanikhana Solar, LLC Lanikhana Solar, LLC Lanikhana Solar, LLC Lenape II Solar LLC Lenape II Solar LLC Lighthouse Renewable Class A LLC Lighthouse Renewable Holdco 2 LLC Lighthouse Renewable Holdco 2 LLC Lighthouse Renewable Holdco 2 LLC Lighthouse Renewable Holdco 1 LC Lighthouse Renewable Holding Sub LLC Delaware Lighthouse Renewable Holding Sub LLC Lighthouse Renewable Holding Sub LLC Delaware Lighthouse Renewable Holding Sub LLC Delaware Lighthouse Renewable Holding Sub LLC Delaware Marsh Landing Holding LLC North Carolina Mesquite Sky Class B Holdco LLC Delaware Mesquite Sky Holding LLC Delaware Mesquite Sky Holding LLC Delaware Mesquite Sky Holding LLC Delaware		Delaware
Langford Class B Holdeo LLC Langford Holding LLC Langford Tax Equity Partnership LLC Langford Wind Power, LLC Langford Wind Power, LLC Langford Wind Power, LLC Langford Wind Power, LLC Langford Wind LLC Laredo Ridge Wind, LLC Laredo Ridge Wind, LLC Lenape II Solar LLC Lenape II Solar LLC Lighthouse Renewable Class A LLC Lighthouse Renewable Holdeo 2 LLC Lighthouse Renewable Holdeo 2 LLC Lighthouse Renewable Holdeo LLC Lighthouse Renewable Holding Sub LLC Lighthouse Renewable Holding Sub LLC Lighthouse Renewable Holdings LLC Lighthouse Renewable Holdings LLC Lindberg Field Solar 1, LLC Lindberg Field Solar 2, LLC Longborn Energy, LCC Longborn Energy, LCC Longborn Energy, LCC Longborn Energy, LC		Delaware
Langford Holding LLC Langford Tax Equity Partnership LLC Langford Wind Power, LLC Langford Wind Power, LLC Lankbuhana Solar, LLC Lankbuhana Solar, LLC Lankbuhana Solar, LLC Lenghe II Solar LLC Lenghe II Solar LLC Lenghe II Solar LLC Lighthouse Renewable Class A LLC Lighthouse Renewable Holdco 2 LLC Lighthouse Renewable Holdco LLC Lighthouse Renewable Holding Sub LLC Lighthouse Renewable Holding Sub LLC Lighthouse Renewable Holding Sub LLC Lighthouse Renewable Holdings LLC Lighthouse Renewable Holdings LLC Lighthouse Renewable Holdings LLC Lindberg Field Solar 1, LLC Lindberg Field Solar 2, LLC Longborn Energy, LLC Longborn Energy, LLC Longborn Energy, LLC Lookout WindPower LLC Marsh Landing Holdco LLC Marsh Landing Holdings LLC Delaware Marsh Landing Holdings LLC Marsh Landing Holdings LLC Delaware Marsh Landing Holdings LLC Moleaware Marsh Landing LLC Moleaware Marsh Landing LLC Moleaware Marsh Landing LLC Delaware Mesquite Sky Class B Holdco LLC Delaware Mesquite Sky Holding LLC Delaware Mesquite Sky Holding LLC Delaware	Iron Springs Solar, LLC	Delaware
Langford Tax Equity Partnership LLC Langford Wind Power, LLC Lanikuhana Solar, LLC Lanikuhana Solar, LLC Lenape II Solar LLC Lenape II Solar LLC Lighthouse Renewable Class A LLC Lighthouse Renewable Holdco 2 LLC Lighthouse Renewable Holdco 2 LLC Lighthouse Renewable Holding Sub LLC Lighthouse Renewable Holding Sub LLC Lighthouse Renewable Holding Sub LLC Lighthouse Renewable Holdings LLC Lighthouse Renewable Holdings LLC Lighthouse Renewable Holdings LLC Lighthouse Renewable Holdings LLC Lindberg Field Solar 1, LLC Lindberg Field Solar 2, LLC Londborn Energy, LLC Longborn Energy, LLC Longborn Energy, LLC Londborn Energy Ener		Delaware
Langford Wind Power, LLC Lanikuhana Solar, LLC Larikuhana Solar, LLC Larikuhana Solar, LLC Lenape II Solar LLC Lenape II Solar LLC Lighthouse Renewable Class A LLC Lighthouse Renewable Holdco 2 LLC Lighthouse Renewable Holdco 2 LLC Lighthouse Renewable Holdco Sub LLC Lighthouse Renewable Holdco LLC Lighthouse Renewable Holding Sub LLC Lighthouse Renewable Holdings LLC Lighthouse Renewable Holdings LLC Lighthouse Renewable Holdings LLC Lindberg Field Solar 1, LLC Lindberg Field Solar 2, LLC Lindberg Field Solar 2, LLC Lookout WindPower LLC Lookout WindPower LLC Marsh Landing Holdco LLC Delaware Marsh Landing Holdco LLC Delaware Marsh Landing Holdco LLC Marsh Landing Holdco LLC Delaware Marsh Landing LLC Morsh Landing LLC Morsh Landing LLC Morsh Landing LLC Delaware Marsh Landing LLC Delaware Mesquite Sky Class B Holdco LLC Delaware Mesquite Sky Holding LLC Delaware Mesquite Sky Holding LLC Delaware Mesquite Sky TE Holdco LLC Delaware Mesquite Sky TE Holdco LLC	Langford Holding LLC	Delaware
Lanikuhana Solar, LLC Laredo Ridge Wind, LLC Lenape II Solar LLC Lenape II Solar LLC Lighthouse Renewable Class A LLC Lighthouse Renewable Holdco 2 LLC Lighthouse Renewable Holdco 2 LLC Lighthouse Renewable Holding Sub LLC Lighthouse Renewable Holding Sub LLC Lighthouse Renewable Holdings LLC Lighthouse Renewable Holdings LLC Lighthouse Renewable Holdings LLC Lighthouse Renewable Holdings LLC Lindberg Field Solar 1, LLC Lindberg Field Solar 2, LLC Lindberg Field Solar 2, LLC Lindberg Field Solar 2, LLC Lookout WindPower LLC Lookout WindPower LLC Mapleton Solar LLC Marsh Landing Holdco LLC Marsh Landing Holdings LLC Delaware Marsh Landing Holdings LLC Marsh Landing Holdings LLC Marsh Landing Holdings LLC More Delaware Marsh Landing LLC More Delaware More Solar Farm, LLC Delaware Mesquite Sky Holding LLC Delaware Mesquite Sky Holding LLC Delaware Mesquite Sky Holding LLC Delaware		Delaware
Laredo Ridge Wind, LLC Lenape II Solar LLC Lighthouse Renewable Class A LLC Lighthouse Renewable Holdco 2 LLC Lighthouse Renewable Holdco 2 LLC Lighthouse Renewable Holdco LLC Lighthouse Renewable Holding Sub LLC Lighthouse Renewable Holding Sub LLC Lighthouse Renewable Holding Sub LLC Lighthouse Renewable Holdings LLC Lighthouse Renewable Holdings LLC Lighthouse Renewable Holdings LLC Lindberg Field Solar 1, LLC Lindberg Field Solar 2, LLC Longhorn Energy, LLC Longhorn Energy, LLC Lookout WindPower LLC Mapleton Solar LLC Marsh Landing Holdco LLC Marsh Landing Holdco LLC Marsh Landing Holdings LLC Morth Carolina Mesquite Sky Class B Holdco LLC Mesquite Sky Holding LLC Mesquite Sky Holding LLC Mesquite Sky TE Holdco LLC Delaware Mesquite Sky TE Holdco LLC Delaware	Langford Wind Power, LLC	Texas
Lenape II Solar LLC Lighthouse Renewable Class A LLC Lighthouse Renewable Holdco 2 LLC Lighthouse Renewable Holdco LLC Lighthouse Renewable Holding Sub LLC Lighthouse Renewable Holding Sub LLC Lighthouse Renewable Holding Sub LLC Lighthouse Renewable Holdings LLC Lighthouse Renewable Holdings LLC Lighthouse Renewable Holdings LLC Lindberg Field Solar 1, LLC Lindberg Field Solar 2, LLC Lindberg Field Solar 2, LLC Longhorn Energy, LLC Longhorn Energy, LLC Lookout WindPower LLC Mapleton Solar LLC Mapleton Solar LLC Marsh Landing Holdco LLC Marsh Landing Holdings LLC Delaware Marsh Landing Holdings LLC Marsh Landing LLC More Delaware Marsh Landing LLC More Delaware Marsh Landing LLC More Delaware Marsh Landing LLC Delaware Marsh Landing LLC Delaware Mesquite Sky Class B Holdco LLC Delaware Mesquite Sky Holding LLC Delaware		Hawaii
Lighthouse Renewable Class A LLC Lighthouse Renewable Holdco 2 LLC Lighthouse Renewable Holdco LLC Lighthouse Renewable Holdco LLC Lighthouse Renewable Holding Sub LLC Lighthouse Renewable Holding Sub LLC Lighthouse Renewable Holdings LLC Lighthouse Renewable Holdings LLC Lindberg Field Solar 1, LLC Lindberg Field Solar 2, LLC Lindberg Field Solar 2, LLC Longhorn Energy, LLC Longhorn Energy, LLC Lookout WindPower LLC Mapleton Solar LLC Marsh Landing Holdco LLC Marsh Landing Holdco LLC Marsh Landing Holdings LLC Marsh Landing LLC Marsh Landing LLC Marsh Landing LLC Mesquite Sky Class B Holdco LLC Mesquite Sky Holding LLC Mesquite Sky Holding LLC Mesquite Sky TE Holdco LLC Delaware Delaware Delaware	C ,	Delaware
Lighthouse Renewable Holdco 2 LLC Lighthouse Renewable Holdco LLC Lighthouse Renewable Holding Sub LLC Lighthouse Renewable Holding Sub LLC Lighthouse Renewable Holdings LLC Lighthouse Renewable Holdings LLC Lindberg Field Solar 1, LLC Lindberg Field Solar 2, LLC Lindberg Field Solar 2, LLC Lindberg Field Solar 2, LLC Lookout WindPower LLC Lookout WindPower LLC Mapleton Solar LLC Mapleton Solar LLC Marsh Landing Holdco LLC Marsh Landing Holdco LLC Marsh Landing Holdings LLC Marsh Landing LLC Morth Carolina Mesquite Sky Class B Holdco LLC Mesquite Sky Holding LLC Mesquite Sky Holding LLC Mesquite Sky Holding LLC Mesquite Sky TE Holdco LLC Delaware	1	Delaware
Lighthouse Renewable Holding Sub LLC Lighthouse Renewable Holding Sub LLC Lighthouse Renewable Holdings LLC Lighthouse Renewable Holdings LLC Lindberg Field Solar 1, LLC Lindberg Field Solar 2, LLC Longhorn Energy, LLC Longhorn Energy, LLC Lookout WindPower LLC Mapleton Solar LLC Mapleton Solar LLC Marsh Landing Holdco LLC Delaware Marsh Landing Holdco LLC Delaware Marsh Landing Holdings LLC Moreh Landing LLC Moreh Landing LLC Moreh Landing LLC Delaware Moreh Landing LLC D	Lighthouse Renewable Class A LLC	Delaware
Lighthouse Renewable Holding Sub LLC Lighthouse Renewable Holdings LLC Lindberg Field Solar 1, LLC Lindberg Field Solar 2, LLC Longhorn Energy, LLC Longhorn Energy, LLC Lookout WindPower LLC Mapleton Solar LLC Mapleton Solar LLC Delaware Marsh Landing Holdeo LLC Delaware Marsh Landing Holdings LLC Delaware Marsh Landing LLC Delaware Marsh Landing LLC Delaware Marsh Landing LLC Delaware Marsh Landing LLC Delaware Mc1 Solar Farm, LLC North Carolina Mesquite Sky Class B Holdeo LLC Delaware Mesquite Sky Holding LLC Delaware	Lighthouse Renewable Holdco 2 LLC	Delaware
Lighthouse Renewable Holdings LLC Lindberg Field Solar 1, LLC Lindberg Field Solar 2, LLC Longhorn Energy, LLC Longhorn Energy, LLC Lookout WindPower LLC Marizona Lookout WindPower LLC Marizona Lookout WindPower LLC Marizona Lookout WindPower LLC Delaware Marsh Landing Holdco LLC Marsh Landing Holdings LLC Marsh Landing Holdings LLC Marsh Landing LLC Marsh Landing LLC Marsh Landing LLC Mesquite Sky Class B Holdco LLC Mesquite Sky Holding LLC Mesquite Sky Holding LLC Mesquite Sky TE Holdco LLC Mesquite Sky TE Holdco LLC Delaware Mesquite Sky TE Holdco LLC Delaware Delaware Delaware		Delaware
Lindberg Field Solar 1, LLC Lindberg Field Solar 2, LLC Longhorn Energy, LLC Longhorn Energy, LLC Lookout WindPower LLC Mapleton Solar LLC Marsh Landing Holdco LLC Marsh Landing Holdings LLC Marsh Landing LLC Marsh Landing LLC Morth Carolina Mesquite Sky Class B Holdco LLC Mesquite Sky TE Holdco LLC Delaware Mesquite Sky TE Holdco LLC Delaware Mesquite Sky TE Holdco LLC Delaware		Delaware
Lindberg Field Solar 2, LLC Longhorn Energy, LLC Lookout WindPower LLC Mapleton Solar LLC Marsh Landing Holdco LLC Marsh Landing Holdings LLC Marsh Landing LLC Marsh Landing LLC Mesquite Sky Class B Holdco LLC Mesquite Sky TE Holdco LLC Delaware North Carolina Delaware	Lighthouse Renewable Holdings LLC	Delaware
Longhorn Energy, LLC Lookout WindPower LLC Mapleton Solar LLC Marsh Landing Holdco LLC Marsh Landing Holdings LLC Marsh Landing Holdings LLC Marsh Landing LLC Marsh Landing LLC Morth Carolina Mesquite Sky Class B Holdco LLC Mesquite Sky TE Holdco LLC Delaware Mesquite Sky TE Holdco LLC Delaware Mesquite Sky TE Holdco LLC Delaware	Lindberg Field Solar 1, LLC	Delaware
Lookout WindPower LLC Mapleton Solar LLC Marsh Landing Holdco LLC Marsh Landing Holdings LLC Marsh Landing Holdings LLC Marsh Landing LLC Marsh Landing LLC Marsh Landing LLC Morth Carolina Mesquite Sky Class B Holdco LLC Mesquite Sky Holding LLC Mesquite Sky TE Holdco LLC Mesquite Sky TE Holdco LLC Delaware Delaware Delaware Delaware Delaware Delaware	Lindberg Field Solar 2, LLC	Delaware
Mapleton Solar LLC Marsh Landing Holdco LLC Marsh Landing Holdings LLC Marsh Landing Holdings LLC Marsh Landing LLC Marsh Landing LLC Morth Carolina Mesquite Sky Class B Holdco LLC Mesquite Sky Holding LLC Mesquite Sky TE Holdco LLC Mesquite Sky TE Holdco LLC Delaware Delaware Delaware Delaware Delaware	Longhorn Energy, LLC	Arizona
Marsh Landing Holdco LLC Marsh Landing Holdings LLC Marsh Landing Holdings LLC Marsh Landing LLC Morth Landing LLC MC1 Solar Farm, LLC Mesquite Sky Class B Holdco LLC Mesquite Sky Holding LLC Mesquite Sky Holding LLC Mesquite Sky TE Holdco LLC Delaware Mesquite Sky TE Holdco LLC Delaware	Lookout WindPower LLC	Delaware
Marsh Landing Holdings LLC Marsh Landing LLC Mersh Landing LLC MC1 Solar Farm, LLC Morth Carolina Mesquite Sky Class B Holdco LLC Mesquite Sky Holding LLC Mesquite Sky TE Holdco LLC Mesquite Sky TE Holdco LLC Delaware Mesquite Sky TE Holdco LLC Delaware	Mapleton Solar LLC	Delaware
Marsh Landing LLC MC1 Solar Farm, LLC Morth Carolina Mesquite Sky Class B Holdco LLC Mesquite Sky Holding LLC Mesquite Sky TE Holdco LLC Delaware Mesquite Sky TE Holdco LLC Delaware	Marsh Landing Holdco LLC	Delaware
MC1 Solar Farm, LLC Mesquite Sky Class B Holdco LLC Mesquite Sky Holding LLC Mesquite Sky Holding LLC Mesquite Sky TE Holdco LLC Delaware Delaware	Marsh Landing Holdings LLC	Delaware
Mesquite Sky Class B Holdco LLC Mesquite Sky Holding LLC Mesquite Sky TE Holdco LLC Delaware Delaware		Delaware
Mesquite Sky Holding LLC Mesquite Sky TE Holdco LLC Delaware Delaware		North Carolina
Mesquite Sky TE Holdco LLC Delaware	Mesquite Sky Class B Holdco LLC	Delaware
		Delaware
Mesquite Star Class B Holdco LLC Delaware	Mesquite Sky TE Holdco LLC	Delaware
	Mesquite Star Class B Holdco LLC	Delaware

Entity Name	Jurisdiction
Mesquite Star Special, LLC	Delaware
Mesquite Star Tax Equity Holdco LLC	Delaware
Mililani BL Borrower Holdco LLC	Delaware
Mililani Class B Member Holdco LLC	Delaware
Mililani I Solar, LLC	Delaware
Mililani TE Holdco LLC	Delaware
Minisink Solar 1, LLC	Delaware
Minisink Solar 2, LLC	Delaware
Mission Iowa Wind, LLC	California
Mission Minnesota Wind II, LLC	Delaware
Mission Wind Broken Bow, LLC	Delaware
Mission Wind Cedro, LLC	Delaware
Mission Wind Crofton Bluffs, LLC	Delaware
Mission Wind Laredo, LLC	Delaware
Mission Wind New Mexico, LLC	Delaware
Mission Wind Oklahoma, LLC	Delaware
Mission Wind PA One, LLC	Delaware
Mission Wind PA Three, LLC	Delaware
Mission Wind PA Two, LLC	Delaware
Mission Wind Pennsylvania, LLC	Delaware
Mission Wind Utah, LLC	Delaware
Mission Wind Wyoming, LLC	Delaware
Monster Energy, LLC	Arizona
Montevideo Solar LLC	Delaware
Mount Hope Solar 1, LLC	Delaware
Mountain Wind Power II LLC	Delaware
Mountain Wind Power, LLC	Delaware
Natural Gas CA Holdco LLC	Delaware
Natural Gas CA Holdings LLC	Delaware
Natural Gas Repowering LLC	Delaware
NedPower Mount Storm LLC	Delaware
New Munich Solar LLC	Delaware
NIMH Solar HoldCo LLC	Delaware
NIMH Solar Holdings LLC	Delaware
NIMH Solar LLC	Delaware
Northfield Holdco LLC	Delaware
NS Smith, LLC	Delaware
Oahu Renewables, LLC	Delaware
Oahu Solar Holdings LLC	Delaware
Oahu Solar LLC	Delaware
OC Solar 2010, LLC	California
Ocotillo Windpower Holdco 2 LLC	Delaware

In		
Entity Name		Jurisdiction
Ocotillo Windpower Holdco LLC		Delaware
Ocotillo Windpower Holdings LLC		Delaware
Ocotillo Windpower, LP		Delaware
Odin Wind Farm LLC		Minnesota
Old Westminster Solar 1, LLC		Delaware
Old Westminster Solar 2, LLC		Delaware
Olinda Trail Solar LLC		Delaware
Osakis Solar LLC		Delaware
OWF Eight, LLC		Minnesota
OWF Five, LLC		Minnesota
OWF Four, LLC		Minnesota
OWF One, LLC		Minnesota
OWF Seven, LLC		Minnesota
OWF Six, LLC		Minnesota
OWF Three, LLC		Minnesota
OWF Two, LLC		Minnesota
Partridgeville Road Solar 1, LLC		Delaware
PAWVA Wind Holdco LLC		Delaware
PAWVA Wind Holdings LLC		Delaware
PC Dinuba LLC		Delaware
PESD Energy, LLC		Arizona
Pikes Peak Solar Garden I LLC		Colorado
Pine Island Holdco LLC		Delaware
Pinnacle Repowering Partnership Holdco LLC		Delaware
Pinnacle Repowering Partnership LLC		Delaware
Pinnacle Repowering Tax Equity Holdco LLC		Delaware
Pinnacle Wind, LLC		Delaware
PM Solar Holdings, LLC		California
Pond Road Solar, LLC		Delaware
Portfolio Solar I, LLC		Delaware
Puma Class B LLC		Delaware
Rattlesnake Class B LLC		Delaware
Rattlesnake Flat, LLC		Delaware
Rattlesnake TE Holdco LLC		Delaware
Redbrook Solar 1, LLC		Delaware
Renew Canal 1 LLC		Delaware
Renew Solar CS4 Class B LLC		Delaware
Renew Solar CS4 Fund LLC		Delaware
Renew Spark 2 LLC		Delaware
Repowering Partnership Holdco LLC		Delaware
Repowering Partnership II LLC		Delaware
Rollingstone Holdco LLC		Delaware
-		

Entity Name	Jurisdiction
Rosamond Solar Holdco LLC	Delaware
Rosamond Solar Investment LLC	Delaware
Rosie Class B LLC	Delaware
Rosie Project HoldCo LLC	Delaware
Rosie TargetCo LLC	Delaware
Rosie TE HoldCo LLC	Delaware
Rounseville Solar 1, LLC	Delaware
RPV Holding LLC	Delaware
San Juan Mesa Investments, LLC	Delaware
San Juan Mesa Wind Project, LLC	Delaware
Sand Drag LLC	Delaware
Sartell Solar LLC	Delaware
SCDA Solar 1, LLC	Delaware
SCWFD Energy, LLC	Arizona
SJA Solar LLC	Delaware
Sleeping Bear, LLC	Delaware
Solar Alpine LLC	Delaware
Solar Apple LLC	Delaware
Solar AV Holdco LLC	Delaware
Solar Avra Valley LLC	Delaware
Solar Blythe II LLC	Delaware
Solar Blythe LLC	Delaware
Solar Borrego Holdco LLC	Delaware
Solar Borrego I LLC	Delaware
Solar Community 1 LLC	Delaware
Solar Community Holdco LLC	Delaware
Solar CVSR Holdings LLC	Delaware
Solar Flagstaff One LLC	Delaware
Solar Iguana LLC	Delaware
Solar Kansas South Holdings LLC	Delaware
Solar Kansas South LLC	Delaware
Solar Las Vegas MB 1 LLC	Delaware
Solar Las Vegas MB 2 LLC	Delaware
Solar Mayfair LLC	Delaware
Solar Mule LLC	Delaware
Solar Oasis LLC	Delaware
Solar Roadrunner Holdings LLC	Delaware
Solar Roadrunner LLC	Delaware
Solar Tabernacle LLC	Delaware
Solar Warren LLC	Delaware
Solar Wauwinet LLC	Delaware
Solar West Shaft LLC	Delaware

Entity Name	Jurisdiction
South Trent Holdings LLC	Delaware
South Trent Wind LLC	Delaware
Spanish Fork Wind Park 2, LLC	Utah
SPP Asset Holdings, LLC	Delaware
SPP Fund II Holdings, LLC	Delaware
SPP Fund II, LLC	Delaware
SPP Fund II-B, LLC	Delaware
SPP Fund III, LLC	Delaware
SPP Lease Holdings, LLC	Delaware
SPP P-IV Master Lessee, LLC	Delaware
Spring Canyon Energy II LLC	Delaware
Spring Canyon Energy III LLC	Delaware
Spring Canyon Expansion Class B Holdings LLC	Delaware
Spring Canyon Expansion Holdings LLC	Delaware
Spring Canyon Expansion LLC	Delaware
Spring Canyon Interconnection LLC	Delaware
Spring Street Solar 1, LLC	Delaware
Stafford St Solar 1, LLC	Delaware
Stafford St Solar 2, LLC	Delaware
Stafford St Solar 3, LLC	Delaware
Stearns Solar I LLC	Delaware
Steel Bridge Solar, LLC	Delaware
Sun City Project LLC	Delaware
TA - High Desert, LLC	California
Taloga Wind, L.L.C.	Oklahoma
Tapestry Wind, LLC	Delaware
Thermal Canada Infrastructure Holdings LLC	Delaware
Thermal Canada Infrastructure 1 Holdings LLC	Delaware
Thermal Hawaii Development HoldCo LLC	Delaware
Thermal Hawaii Development Holdings LLC	Delaware
Thermal Hawaii Development LLC	Delaware
Topeka Solar 1, LLC	Delaware
TOS Solar 1, LLC	Delaware
TOS Solar 2, LLC	Delaware
TOS Solar 4, LLC	Delaware
TOS Solar 5, LLC	Delaware
Tully Farms Solar 1, LLC	Delaware
Underhill Solar, LLC	Delaware
Utah Solar Holdings II LLC	Delaware
Utah Solar Holdings LLC	Delaware
Utah Solar Master HoldCo LLC	Delaware
Utah Solar Master Holdings LLC	Delaware

	In
Entity Name	Jurisdiction
Vail Energy, LLC	Arizona
Viento Funding II, LLC	Delaware
Viento Funding, LLC	Delaware
VP-Arica Parent Holdco LLC	Delaware
VP-Arica Parent Holdings LLC	Delaware
Wabasha Holdco LLC	Delaware
Wabasha Solar II LLC	Delaware
Wabasha Solar III LLC	Delaware
Wabasha Solar LLC	Delaware
Waiawa BL Borrower Holdco LLC	Delaware
Waiawa Class B Member Holdco LLC	Delaware
Waiawa Solar Power LLC	Delaware
Waiawa TE Holdco LLC	Delaware
Waipio PV, LLC	Delaware
Walnut Creek Energy, LLC	Delaware
Walnut Creek LLC	Delaware
Waterford Holdco LLC	Delaware
WCEP Holdings, LLC	Delaware
Webster Holdco LLC	Delaware
Wildcat Energy, LLC	Arizona
Wildorado Interconnect, LLC	Texas
Wildorado Repowering Tax Equity Holdco LLC	Delaware
Wildorado Wind, LLC	Texas
Wilmarth Lane Solar 1, LLC	Delaware
Wind TE Holdco LLC	Delaware
Winona Solar I LLC	Delaware
Winona Solar II LLC	Delaware
WSD Solar Holdings, LLC	Delaware
WV Wind Holdco LLC	Delaware
WV Wind Holdings LLC	Delaware
Zephyr Oahu Partnership LLC	Delaware

Consent of Independent Registered Public Accounting Firm

We consent to the incorporation by reference in the following Registration Statements:

- (1) Registration Statement (Form S-8 No. 333-206061) pertaining to the NRG Yield, Inc. 2013 Equity Incentive Plan,
- (2) Registration Statement (Form S-8 No. 333-190071) pertaining to the NRG Yield, Inc. 2013 Equity Incentive Plan,
- (3) Registration Statement (Form S-8 No. 333-255727) pertaining to Clearway Energy, Inc. 2013 Amended and Restated Equity Incentive Plan, and
- (4) Registration Statement (Form S-3 No. 333-241652) of Clearway Energy, Inc..

of our reports dated February 23, 2023, with respect to the consolidated financial statements of Clearway Energy, Inc. and the effectiveness of internal control over financial reporting of Clearway Energy, Inc. included in this Annual Report (Form 10-K) of Clearway Energy, Inc. for the year ended December 31, 2022.

/s/ Ernst & Young LLP

Philadelphia, Pennsylvania February 23, 2023

Consent of Independent Registered Public Accounting Firm

The Board of Directors Clearway Energy, Inc.:

We consent to the incorporation by reference in the registration statement numbers 333-206061, 333-190071 and 333-255727 on Form S-8, and number 333-241652 on Form S-3 of Clearway Energy, Inc. of our report dated March 1, 2021, with respect to the consolidated statements of income, comprehensive income, stockholders' equity, and cash flows for the year ended December 31, 2020, and the related notes and financial statement schedules "Schedule I - Condensed Financial Information of Registrant" and "Schedule II - Valuation and Qualifying Accounts", which report appears in the December 31, 2022 Annual Report on Form 10-K of Clearway Energy, Inc.

/s/ KPMG LLP

Philadelphia, Pennsylvania February 23, 2023

CERTIFICATION

I. Christopher S. Sotos, certify that:

- 1. I have reviewed this annual report on Form 10-K of Clearway Energy, Inc.;
- 2. Based on my knowledge, this report does not contain any untrue statement of a material fact or omit to state a material fact necessary to make the statements made, in light of the circumstances under which such statements were made, not misleading with respect to the period covered by this report;
- 3. Based on my knowledge, the financial statements, and other financial information included in this report, fairly present in all material respects the financial condition, results of operations and cash flows of the registrant as of, and for, the periods presented in this report;
- 4. The registrant's other certifying officer and I are responsible for establishing and maintaining disclosure controls and procedures (as defined in Exchange Act Rules 13a-15(e) and 15d-15(e)) and internal control over financial reporting (as defined in Exchange Act Rules 13a-15(f) and 15d-15(f)) for the registrant and have:
 - (a) Designed such disclosure controls and procedures, or caused such disclosure controls and procedures to be designed under our supervision, to ensure that material information relating to the registrant, including its consolidated subsidiaries, is made known to us by others within those entities, particularly during the period in which this report is being prepared;
 - (b) Designed such internal control over financial reporting, or caused such internal control over financial reporting to be designed under our supervision, to provide reasonable assurance regarding the reliability of financial reporting and the preparation of financial statements for external purposes in accordance with generally accepted accounting principles;
 - (c) Evaluated the effectiveness of the registrant's disclosure controls and procedures and presented in this report our conclusions about the effectiveness of the disclosure controls and procedures, as of the end of the period covered by this report based on such evaluation; and
 - (d) Disclosed in this report any change in the registrant's internal control over financial reporting that occurred during the registrant's most recent fiscal quarter (the registrant's fourth fiscal quarter in the case of an annual report) that has materially affected, or is reasonably likely to materially affect, the registrant's internal control over financial reporting; and
- 5. The registrant's other certifying officer and I have disclosed, based on our most recent evaluation of internal control over financial reporting, to the registrant's auditors and the audit committee of the registrant's board of directors (or persons performing the equivalent functions):
 - (a) All significant deficiencies and material weaknesses in the design or operation of internal control over financial reporting which are reasonably likely to adversely affect the registrant's ability to record, process, summarize and report financial information; and
 - (b) Any fraud, whether or not material, that involves management or other employees who have a significant role in the registrant's internal control over financial reporting.

/s/ CHRISTOPHER S. SOTOS

Christopher S. Sotos President and Chief Executive Officer (Principal Executive Officer)

Date: February 23, 2023

CERTIFICATION

I, Sarah Rubenstein, certify that:

- 1. I have reviewed this annual report on Form 10-K of Clearway Energy, Inc.;
- 2. Based on my knowledge, this report does not contain any untrue statement of a material fact or omit to state a material fact necessary to make the statements made, in light of the circumstances under which such statements were made, not misleading with respect to the period covered by this report;
- 3. Based on my knowledge, the financial statements, and other financial information included in this report, fairly present in all material respects the financial condition, results of operations and cash flows of the registrant as of, and for, the periods presented in this report;
- 4. The registrant's other certifying officer and I are responsible for establishing and maintaining disclosure controls and procedures (as defined in Exchange Act Rules 13a-15(e) and 15d-15(e)) and internal control over financial reporting (as defined in Exchange Act Rules 13a-15(f) and 15d-15(f)) for the registrant and have:
 - (a) Designed such disclosure controls and procedures, or caused such disclosure controls and procedures to be designed under our supervision, to ensure that material information relating to the registrant, including its consolidated subsidiaries, is made known to us by others within those entities, particularly during the period in which this report is being prepared;
 - (b) Designed such internal control over financial reporting, or caused such internal control over financial reporting to be designed under our supervision, to provide reasonable assurance regarding the reliability of financial reporting and the preparation of financial statements for external purposes in accordance with generally accepted accounting principles;
 - (c) Evaluated the effectiveness of the registrant's disclosure controls and procedures and presented in this report our conclusions about the effectiveness of the disclosure controls and procedures, as of the end of the period covered by this report based on such evaluation; and
 - (d) Disclosed in this report any change in the registrant's internal control over financial reporting that occurred during the registrant's most recent fiscal quarter (the registrant's fourth fiscal quarter in the case of an annual report) that has materially affected, or is reasonably likely to materially affect, the registrant's internal control over financial reporting; and
- 5. The registrant's other certifying officer and I have disclosed, based on our most recent evaluation of internal control over financial reporting, to the registrant's auditors and the audit committee of the registrant's board of directors (or persons performing the equivalent functions):
 - (a) All significant deficiencies and material weaknesses in the design or operation of internal control over financial reporting which are reasonably likely to adversely affect the registrant's ability to record, process, summarize and report financial information; and
 - (b) Any fraud, whether or not material, that involves management or other employees who have a significant role in the registrant's internal control over financial reporting.

/s/ SARAH RUBENSTEIN

Sarah Rubenstein Senior Vice President and Chief Accounting Officer (Principal Financial Officer and Principal Accounting Officer)

Date: February 23, 2023

CERTIFICATION PURSUANT TO 18 U.S.C. SECTION 1350, AS ADOPTED PURSUANT TO SECTION 906 OF THE SARBANES-OXLEY ACT OF 2002

In connection with the Annual Report of Clearway Energy, Inc. on Form 10-K for the year ended December 31, 2022, as filed with the Securities and Exchange Commission on the date hereof (the "Form 10-K"), each of the undersigned officers of the Company certifies, pursuant to 18 U.S.C. Section 1350, as adopted pursuant to Section 906 of the Sarbanes-Oxley Act of 2002, that, to such officer's knowledge:

- (1) The Form 10-K fully complies with the requirements of Section 13(a) or 15(d) of the Securities Exchange Act of 1934; and
- (2) The information contained in the Form 10-K fairly presents, in all material respects, the financial condition and results of operations of the Company as of the dates and for the periods expressed in the Form 10-K.

Date: February 23, 2023

/s/ CHRISTOPHER S. SOTOS

Christopher S. Sotos

President and Chief Executive Officer (Principal Executive Officer)

/s/ SARAH RUBENSTEIN

Sarah Rubenstein
Senior Vice President and Chief Accounting Officer
(Principal Financial Officer and
Principal Accounting Officer)

The foregoing certification is being furnished solely pursuant to 18 U.S.C. Section 1350 and is not being filed as part of this Form 10-K or as a separate disclosure document.

A signed original of this written statement required by Section 906, or other document authenticating, acknowledging or otherwise adopting the signature that appears in typed form within the electronic version of this written statement required by Section 906, has been provided to Clearway Energy, Inc. and will be retained by Clearway Energy, Inc. and furnished to the Securities and Exchange Commission or its staff upon request.